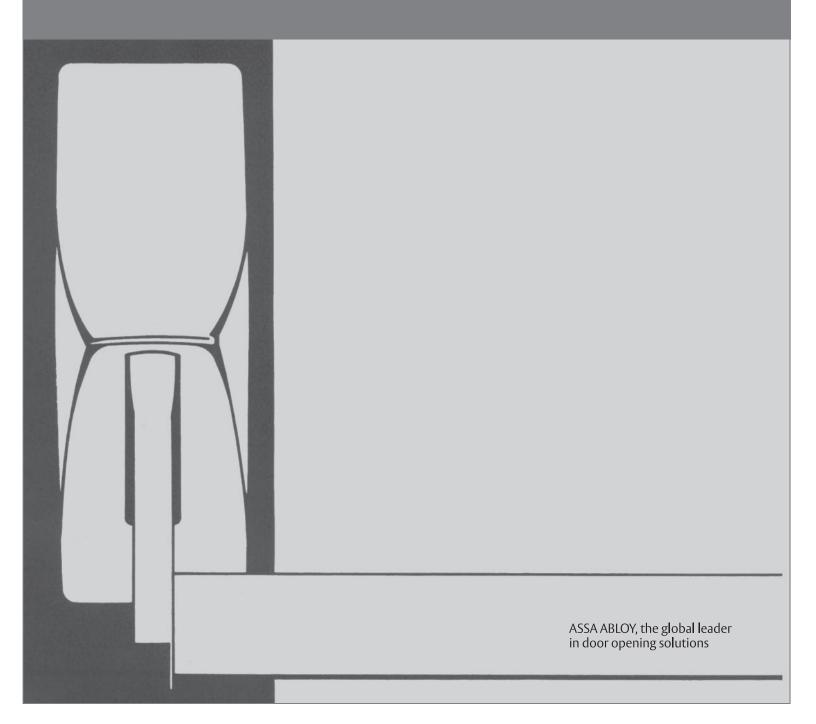


ED6000 Series

Exit Device Parts Manual



$ \begin{array}{c} 1 \\ 23A \\ -25 \\ -24 \\ -26 \\ -27 \\ -26 \\ -24 \\ 23B \\ 2 \\ 4 \\ 38 \\ -5 \\ 39 \\ 9 \\ -0 \\ 78 \\ 78 \\ 78 \\ 78 \\ 78 \\ 78 \\ 78 \\ 78$	
ACTIVE SIDE	

FIG. NO.	NAME	PART NO.
1	Backplate Sub Assy	306F20
2	#12-24×2" FHMS-PH	255F41
3	*Case	*141F84
4	Stop Nut	243F76
5	Dogging Screw	418F28
6	Wrench	123F53
7A	Lever Sub Assy. RH	379F25
7B	Lever Sub Assy. LH	379F26
9	#5/16-24×11/2 FHMS-SOC	*261F31
10	Tenon Sub Assy.	378F74
11	Cross Bar 37 11/16 Lg.	*141L59
12	#8-32× 34 FHMS-PH	261F30
13	Top Casting	464F91
15	Spring Lock Washer	243F79
16,17		434F02
18	Top Cover Sub Assy.	*243F85
20	#8-32×3/8 OHMS-PH	*254F73
21	Active Case Sub Assy.	397F99
23A	Latch Spring RH	187F88-RH
23B	Latch Spring LH	187F89-LH
24	ESNA Roll Pin	228F18
25	Latch Pin	166F34
26	Nylon Washer	164F32
27	Latch	*187F21
38	Lifting Finger	349F06
39	Lever Pivot	433F97-8
40	Slide Spring	147F88
41	Center Rod	306F22

* SPECIFY FINISH FROM CATALOG ON ALL EXPOSED PARTS – ORDER BY PART NAME AND NUMBER.

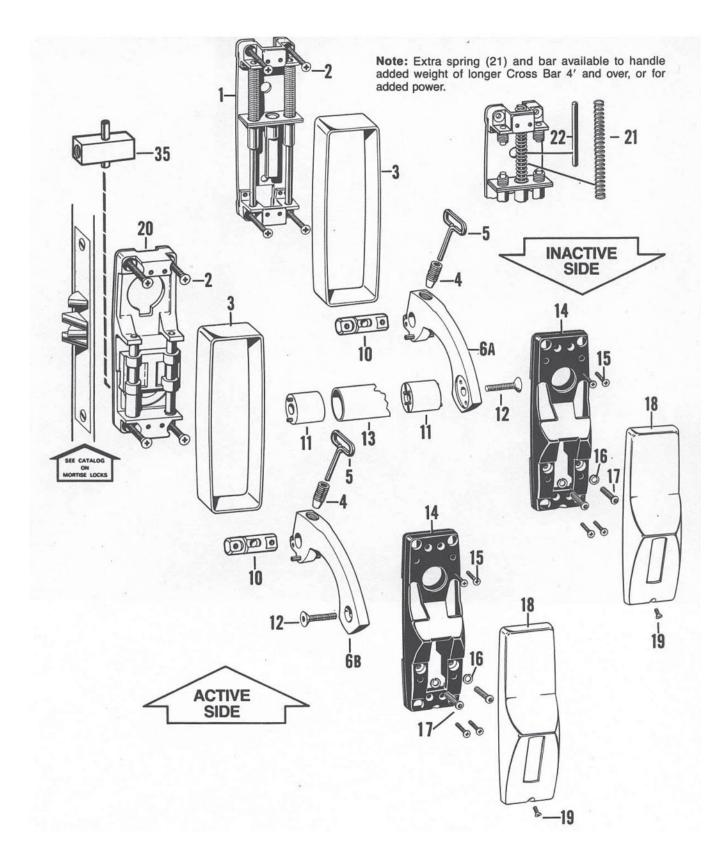
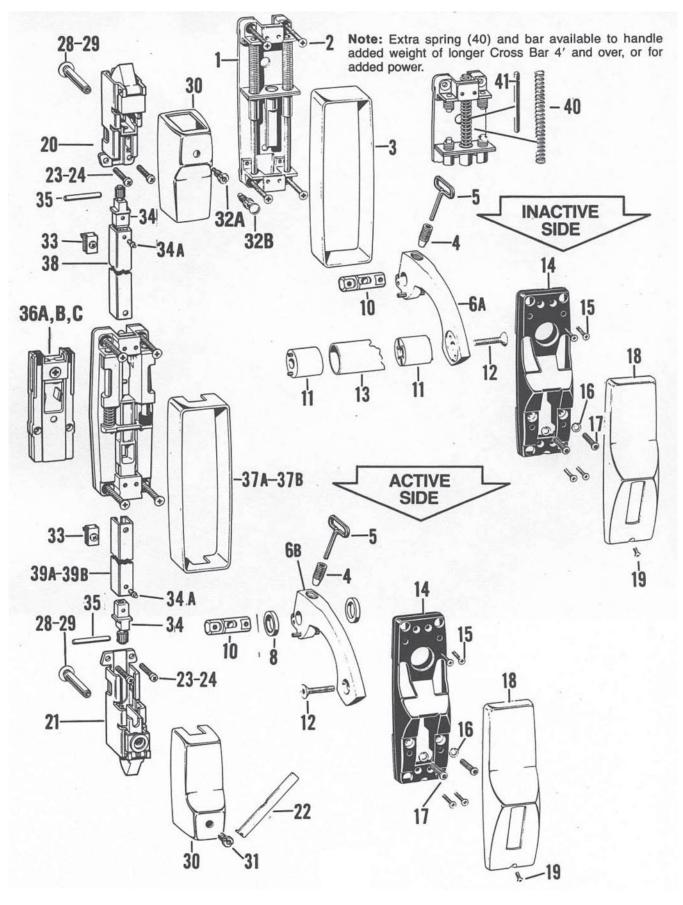


FIG. NO.	NAME	PART NO.
1	Backplate Sub Assy.	
	(Inactive)	306F20
2	#12-24×2" FHMS-PH	255F41
3	Case	*141F84
4	Dogging Screw	418F28
5	Wrench	123F53
6A	Lever Sub Assy. R.H.	*379F25
6B	Lever Sub Assy. L.H.	*379F26
10	Lever Pivot	433F97-8
11	Tenon Sub Assy.	378F74
12	#5/16-24×11/2 FHMS-SOC.	*261F31
13	Cross Bar 37 11/16 Lg	*141L59
14	Top Casting	464F91
15	#8-32×34 FHMS-PH	261F30
16	Spring Lock Washer	243F79
17	31/4-20×3/4" BUHC-SK	434F02
18	Top Cover Sub Assy.	*243F85
19	#8-32×3% OHMS-PH	*254F73
20	Backplate Sub Assy.	
	(Active)	382F98
21	Slide Spring	147F88
22	Center Rod	306F22
35	Spindle Sub Assy. for 13/4	
	doors only.	370F63
	(Specify for other door thickness.)	

* SPECIFY FINISH FROM CATALOG ON ALL EXPOSED PARTS – ORDER BY PART NAME AND NUMBER.

Corbin Russwin ASSA ABLOY

ED6000 Owner's Manual



Russwin 2

FIG. NO.	NAME	PART NO.
1	Backplate Sub Assy.	
	(Inactive)	306F20
2	#12-24×2" FHMS-PH	220F72
3	Case (Inactive)	*141F84
4	Dogging Screw	418F28
5	Wrench	123F53
6A	Lever Sub Assy. R.H.	379F25
6B	Level Sub Assy. L.H.	379F26
8	Washer (White Nylon)	147F84
10	Lever Pivot	433F98-8
11	Tenon Sub Assy.	378F74
12	#5/16-24×11/2 FHMS-SOC.	*261F31
13	Cross Bar 37 11/16 Lg	*141L59
14	Top Casting	434F26
15	#8-32×34 FHMS-PH	261F30
16	Spring Lock Washer	243F79
17	#1/4-20×3/4" BUHC-SK	434F02
18	Top Cover Sub Assy.	*243F85
19	#8-32×3% OHMS-PH	*254F73
20	Top Latch Sub Assy.	392F02
21	Bottom Latch Sub Assy.	392F11
22	Wrench, Mounting	148F44
23	#12-24×7/8 RHMS-PH	
	(Metal Doors)	264F95
24	Flat Head Screw for	
	Wood and Kalamein	0.40550
	Doors	318F59
28	Sex Nut (For 13/4"	
	& 2" Doors)	81F97
29	Sex Nut (For 2 1/4"	007500
~~	& 21/2" Doors)	207F69
30	Case Cover	398F89-2
31	Retaining Screw	148F17
32A	Plunger Sub Assy. Release	391F99
32B	Plunger Sub Assy. Release	148F36

FIG. NO.	NAME	PART NO.
33	Rod Guide Sub Assy.	392F27
34	Rod Connector Sub Assy.	351F98
34A	Rivet	352F02
35	Pin	148F22
•36	Cassette Sub Assy.	A382F91
		B382F92
		C382F93
37A	Case (Active)	*141F84
37B	Case (Active-No Bottom	
	Rod)	*141F86
38	Top Rod Sub Assy. (Standard)	*393L14x652
39A	Adj Bottom Rod (For Flush	
	Strike Only)	*392L20x547
39B	Adj Bottom Rod (For Regular	
	Strikes)	*392L20x563
40	Slide Spring	147F88
41	Center Rod	306F22

VERTICAL ROD STRIKES



CASSETTE ASSEMBLY

_

-

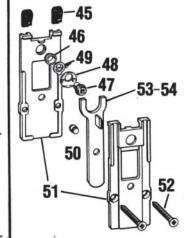


FIG. NO. 45 46 47 48 49 50	NAME	PART NO.	CASSETTE NO.		
	NAME	FANT NO.	382F91	382F92	382F93
45	Clip	382F79	8	8	8
46	Bushing	382F80	8	8	8
47	Driver, Cam	382F81	8	-	8
	briver, bain	382F82	-	8	-
48	Cam	147F87	8	8	8
49	Cam, Lazy	147F83	8	8	8
50	Pivot	382F85	-	-	8
51	Case-Half	382F86	5	5	5
52	Screw, Sems Assy.	382F89	8	8	8
53	Lever Sub Assy.	382F87	8	8	8
54	Letter Gub Abby.	382F88	-	-	8

•Cassette operation:

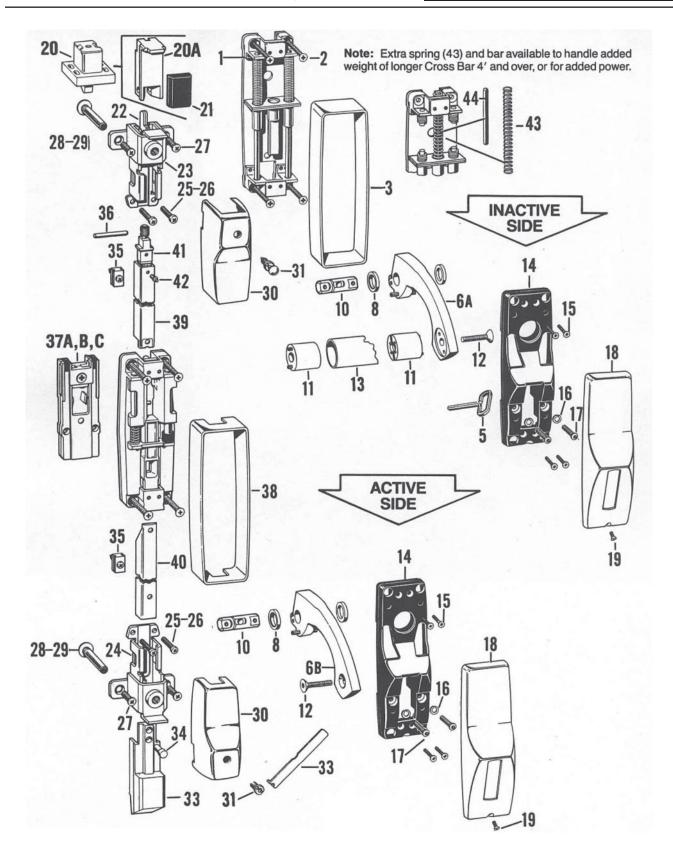
382F91—By knob, lever or thumb piece except when locked by key. 382F92—Knob, lever or thumb piece automatically locked when key is removed.

382F93-No outside operation, latch hold-back by key.

*SPECIFY FINISH FROM CATALOG ON ALL EXPOSED PARTS - ORDER BY PART NAME AND NUMBER.



ED6000 Owner's Manual



Corbin 2

FIG. NO.	NAME	PART NO.	FIG. NO.	NAME	PART NO
1	Backplate Sub Assy. (Inactive)	306F20	25	#12-24x78-OHU-MS-PH	
2	#12-24x2" FHMS-PH	255F41		(For 13/4" & 2" Doors)	*304F65
3	Case (Inactive)	*141F84	26	#12-24x11/8"-OHU-MS-PH	
5	Wrench	123F53		(For 21/4" Doors)	*304F66
6A	Lever Sub Assy. R.H.	286F91	27	Screw (Metal Doors)	220F84
6B	Lever Sub Assy. L.H.	286F92	28	Sex Nut (For 13/4" & 2" Door	s) *207F69
8	Washer (White Nylon)	147F84	29	Sex Nut (For 21/4" Doors)	*551F14
10	Lever Pivot	433F98-8	30	Case Cover	399F01
11	Tenon Sub Assy.	378F74	31	Retaining Screw	148F17
12	#5/16-24x11/2 FHMS-SOC.	*261F31	32	Wrench, Mounting	148F44
13	Cross Bar 37 ¹¹ / ₁₆ Lg	*141L59	33	Bottom Bolt	399F07
14	Top Casting	464F91	34	Connecting Pin	398F94
15	#8-32x34 FHMS-PH	261F30	35	Rod Guide Sub Assy.	392F27
16	Spring Lock Washer	243F79	36	Pin	148F22
17			•37	Cassette Sub Assy.	A382F91
	#1/4-20x3/4" BUHC-SK	434F02			B382F92
18	Top Cover Sub Assy.	*243F85			C382F93
19	#8-32x% OHMS-PH	*254F73	38	Case (Active)	141F86
20	Top Latch Sub Assy.	399F06	39	Top Rod	393L14x672
20A	Top Pusher Sub Assy.	398F99	40	Bottom Rod	399L11x563
21	Bumper	398F91	41	Rod Connector Sub Assy.	351F98
22	Trip	398F95	42	Rivet	352F02
23	Frame & Bridge Sub Assy.	399F10	43	Slide Spring	147F88
24	Bottom Latch Sub Assy.	399F13	44	Center Rod	306F22

VERTICAL ROD STRIKES



CASSETTE ASSEMBLY

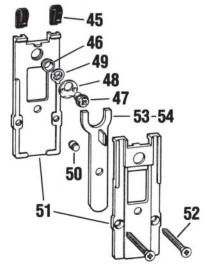


FIG. NO.	NAME	PART NO.	 CASSETTE NO. 		
riu. no.	NAME	ran no.	382F91	382F92	382F93
45	Clip	382F79	8	8	8
46	Bushing	382F80	8	8	8
47	47 Driver, Cam	382F81	8	-	8
	britter, bann	382F82	-	8	-
48	Cam	147F87	8	8	8
49	Cam, Lazy	147F83	8	8	8
50	Pivot	382F85	-	-	8
51	Case-Half	382F86	5	5	5
52	Screw, Sems Assy.	382F89	8	8	8
53	Lever Sub Assy.	382F87	8	8	8
54	Lotor Gud Hody.	382F88	-	_	8

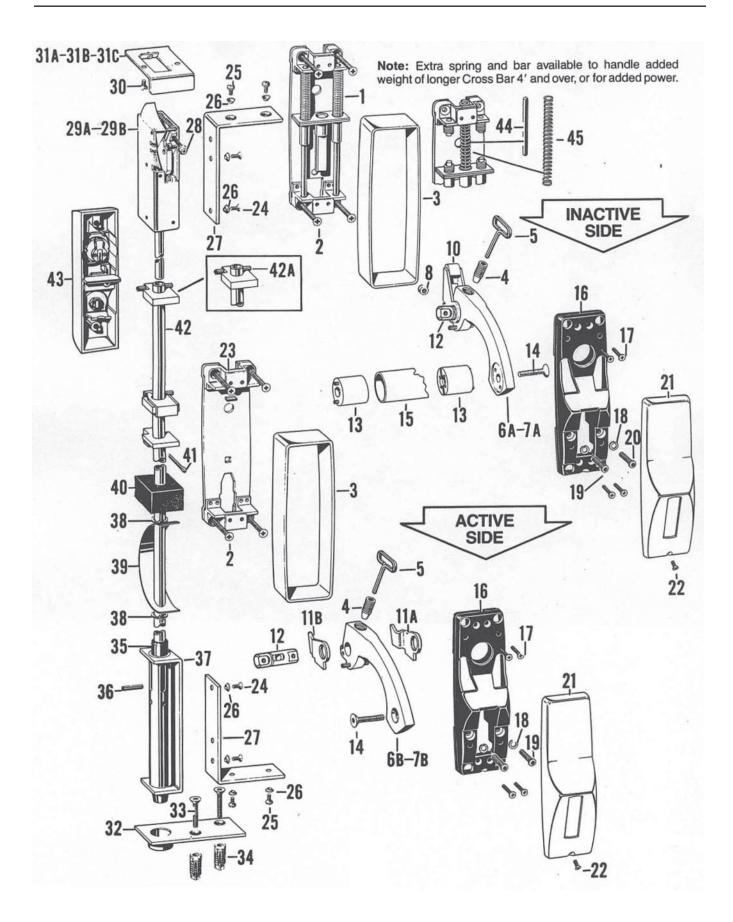
•Cassette operation:

382F91—By knob, lever or thumb piece except when locked by key. 382F92—Knob, lever or thumb piece automatically locked when key is removed.

382F93-No outside operation, latch hold-back by key.

*SPECIFY FINISH FROM CATALOG ON ALL EXPOSED PARTS-ORDER BY PART NAME AND NUMBER.





Corbin Russwin ASSA ABLOY

FIG. NO.	NAME	PART NO
1	Backplate Sub Assy.	
	(Inactive)	306F20
2	#12-24x11/4 FHMS-PH	220F84
3	Case	*141F84
4	Dogging Screw	418F28
5	Wrench	123F53
With Doggi	ing Screw	
6A	Lever Sub Assy. R.H. (Inactive)	379F26
7A	Lever Sub Assy. L.H.	
	(Inactive)	379F25
6B	Lever Sub Assy. R.H. (Active)	379F25
7B	Lever Sub Assy. L.H. (Active)	379F26
No Doggin	g Screw	
6A	Lever Sub Assy. R.H.	
	(Inactive)	*286F92
7A	Lever Sub Assy. L.H.	****
6D	(Inactive)	*286F91
6B	Lever Sub Assy. R.H. (Active)	*286F91
7B. 8	Lever Sub Assy. L.H. (Active) Stop Nut (Nylon)	*286F92 243F76
10	Lifting Finger (Inactive Case)	the second distance in
11A	Lifting Finger (Active Case	349F06
11B	R.H.) Lifting Finger (Active Case	284F78
	L.H.)	284F79
12	Lever Pivot	433F97-8
13	Tenon Sub Assy.	378F74
14	#5/16-24x11/2 FHMS-SOC	*261F31
15	Cross Bar 37 ¹¹ / ₁₆ LG.	*141L59
16	Top Casting #8—32x ³ 4 FHMS-PH	464F91
17	Spring Lock Washer	261F30 243F79
18	#1/4-20 x 3/4" BUHC-SK	434F02
21	Top Cover Sub Assy.	*243F85
22	#8-32 x 3/8" OHMS-PH	*254F73
23	Backplate Sub Assy. (Active)	382F63
24	#10-32 x 1/4" FHUMS-PH	269F01
** 25	#10-32 x 1/4" OHMS-PH	*269F09
26	Lock Washer	269F05
27	Mounting Bracket	122F18
	• • • • • • • • • • • • • • • • • • •	
28	#10-32 x 11/4" THMS-PH	282F35
29A	Top Latch Sub Assy. (Includes Top Rod For Door	
	Heights 6'-4" To 8'-6")	183F74
NOTE		te
	Top Rod Only (For Door Heigh	
6-	4" To 8'–6")	122F07

*SPECIFY FINISH FROM CATALOG ON ALL EXPOSED PARTS - ORDER BY PART NAME AND NUMBER.

FIG. NO.	NAME	PART NO
29B	Top Latch Sub Assy.	
	(Includes Top Rod For Door	
	Heights 8'-6" To 10'-8")	183F75
NOTE:		
For Top F	Rod Only (For Door Heights	
8'-6" To		155F03
30	#8-32x3% FHUMS-PH	*269F08
31A	Top Strike Sub Assy.	
	(Regular)	*183F85
31B	Top Strike Sub Assy. (Reveal	
	Depth Under 51/2")	*213F11
31C	Top Strike Sub Assy. (Reveal	
	Depth 51/2" To 8")	*213F10
32	Bottom Strike	*123F22
33	1/4-20x5/8 FHMS-PH	*220F75
34	Anchor	361F30
35	Lower Bolt Tube Sub Assy.	122F50
36	Roll Pin (#79-040-187-09 37)	228F81
37	Bottom Guide Sub Assy.	399F18
38	Retainer Ring	268F87
39	Lower Rod Guide	122F41
40	Sound Deadener	129F49
41	Cotter Pin	269F04
42	Lower Rod Sub Assy. and	
	Parts	399F18
42A	Roll Pin	228F84
43		

NOTE: SEE PAGE 12 FOR INDIVIDUAL PARTS ON OUTSIDE OPERATORS

Center Rod 44 45 Slide Spring 306F22 147F88

**ALSO USED FOR SURFACE MOUNTING-2 EACH FOR TOP LATCH AND BOTTOM BOLT

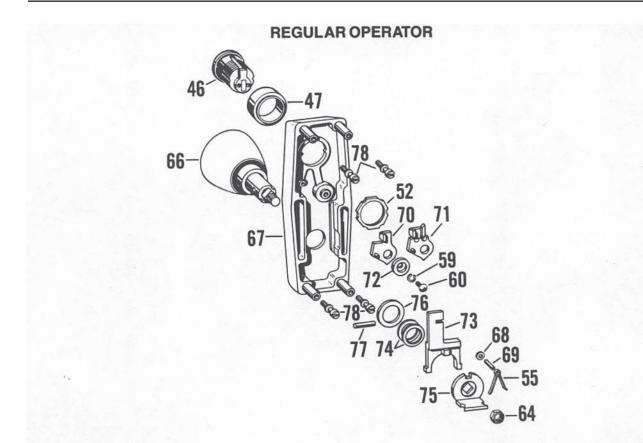
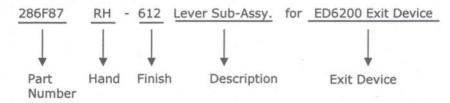


FIG. NO.	NAME	PART NO.	FIG. NO.	NAME	PART NO
46	1 1/8" Mortise Cylinder		69	Rollpin	228F52
		As cataloged	70	Locking Lever Sub Ass'y	364F28
47	Cylinder Collar	*134F05	71	Locking Lever Sub Ass'y	364F29
52	Hex Nut	129F84	72	Washer	364F22
55	Spring Locking Lever	122F59	73	Locking Slide	364F27
59	#10 Light Spring Washer	306F07	74	(2) Washer	31F64
60	#10-24 x 5/16" RHMS-PH	306F06	75	Lifting Lever	364F30
64	Jam Nut	184F94	76	Washer	399F58
66	865/Belmont Knob Sub Ass	s'y 406F33	77	Pin	262F14
67	Case		78	(4) Screw	120F55
68	Nyliner	269F47			

*SPECIFY FINISH FROM CATALOG ON ALL EXPOSED PARTS - ORDER BY PART NAME AND NUMBER.

When ordering Parts, SPECIFY Part Number, Hand (if required), Finish (if part is exposed), Description and Exit Device for which it is required.

EXAMPLE:









In U.S.

Corbin Russwin Architectural Hardware 225 Episcopal Road Berlin, CT 06037 Phone: 800-543-3658 Fax: 800-447-6714 corbinrusswin.com

In Canada

ASSA ABLOY Door Security Solutions Canada 160 Four Valley Drive Vaughan, Ontario Canada L4K 4T9 Phone: 800-461-3007 Fax: 905-738-2478 www.assaabloy.ca

For more information regarding Corbin Russwin Locksets, Exit Devices, Door Controls and Key Systems, contact your authorized Corbin Russwin Distributor or Sales Representative.

Corbin Russwin and Design® is a registered trademark of Corbin Russwin, Inc, an ASSA ABLOY Group company. Other products' brand names may be trademarks or registered trademarks of their respective owners and are mentioned for reference purposes only. These materials are protected under US copyright laws. All contents current at time of publication. Corbin Russwin, Inc., an ASSA ABLOY Group company reserves the right to change availability of any item in this catalog, its design, construction, and/or its materials. Copyright © 1997, 2009 Corbin Russwin, Inc., an ASSA ABLOY Group company. All rights reserved. Reproduction in whole or in part without the express written permission of Corbin Russwin, Inc. is prohibited.

ASSA ABLOY is the global leader in door opening solutions, dedicated to satisfying end-user needs for security, safety and convenience.