

7 Line Parts Manual



For assistance, contact SARGENT at 800-727-5477 or www.sargentlock.com



This product can expose you to lead which is known to the state of California to cause cancer and birth defects or other reproductive harm. For more information go to www.P65warnings.ca.gov.

08/201

	PARTS L	_IST
7 Line Lever Lock	PAGE NO. 7.0	REV. 1-18-05

Table of Contents	Page
Lock Functions	7.1
Lock Illustration	7.2
Parts List	7.3
Lock Illustration (same)	7.4
Parts List (cont.)	7.5

7 Line Lever Lock Functions

PARTS LIST

Shaded Lever = Rigid at all times

Half Shaded Lever = Rigid when locked

Freewheeling available on all locked functions

PAGE NO. REV. 7.1 1-18-05

7G04

Storeroom or Closet



7U68

Hospital Privacy



7G05

Entrance or Office



7U93

Single Lever Pull



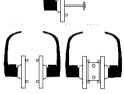
7U15

Passage



7U94 / 94-2

Double Lever Pull (-2 With Blank Front)



7G15-3

Exit or Twin Communicating



7G37

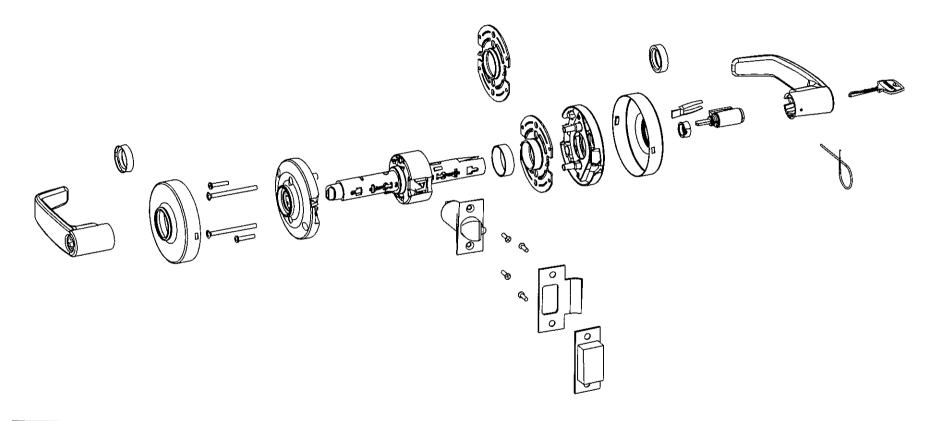
Classroom



7U65

Privacy, Bedroom





PARTS LIST

PAGE NO. REV. 7.2 1-18-05

• See Screw Pack for these items

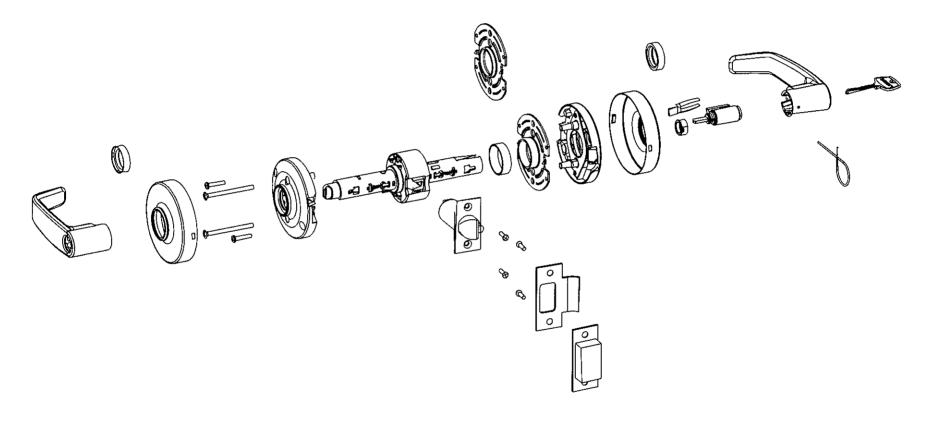
7 Line Lever Lock (Locks manufactured after January 2005) 7G05 Function shown

ITEM PART NO.	DESCRIPTION QTY
1 Inside and Ou	tside Levers (Specify Finish)
"B" Design	
10-0523	Passage 1
10-0524	Cylinder 1
10-1525	Push Button/Emergency Button/30-Prefix 1
10-0526	Removable Core 1
10-0527	Interchangeable Core 1
10-0528	Keso 1
10-0534	Passage – Handicap 1
10-1535	Cylinder – Handicap 1
10-0536	Push Button/Emergency Button/30-Prefix – Handicap 1
10-0537	Removable Core – Handicap 1
10-0538	Interchangeable Core – Handicap 1
10-0539	Keso – Handicap 1
	Decorative (Coastal Series)
10-0567	Passage (Left) 1
10-0568	Passage (Right) 1
10-0569	Cylinder (Left) 1
10-0570	Cylinder (Right)
10-0571	Push Button/Emergency Button/30-Prefix (Left) 1
10-0572	Push Button/Emergency Button/30-Prefix (Right) 1
10-0573 10-0574	Removable Core (Left)
	Removable Core (Right)
10-0575 10-0576	Interchangeable Core (Left) Interchangeable Core (Picht)
10-0576	Interchangeable Core (Right) 1 Keso (Left) 1
10-0578	Keso (Right)
"L" Design	file of the control o
r-registers for the later Fisch	
10-0501 Passa	·
10-0502 Cyline	
	Button/Emergency Button/30-Prefix 1
10-0504 Remo	·
10-0505 litter	changeable Core
i	ge – Handicap
	ge – Handicap 1
	Button/Emergency Button/30-Prefix – Handicap 1
	ovable Core – Handicap 1
	changeable Core – Handicap 1
10-0517 Keso	
	типисти В Сер 17 г. г. и 17 г. г. г. н. 1887 г. г. и приста на г. ев в то при на вене в модецион и постава и се се е с
"P" Design	
10-0545	Passage 1
10-0546	Cylinder 1
10-0547	Push Button/Emergency Button/30-Prefix 1
10-0548	Removable Core
10-0549	Interchangeable Core 1
10-0550	Keso 1
10-0556	Passage – Handicap
10-0557	Cylinder – Handicap 1
10-0558	Push Button/Emergency Button/30-Prefix – Handicap 1
10-0559	Removable Core – Handicap
10-0560	Interchangeable Core – Handicap 1
10-0561	Keso – Handicap 1
Page No. 73 Re	v 1.18.05 *Specify Finish

Page No. 7.3 Rev. 1-18-05

*Specify Finish

ITEM	PART NO.	DESCRIPTION	QTY
	"Y" Design –	- Decorative (Coastal Series)	
	10-0611	Passage (Left)	1
	10-0612	Passage (Right)	1
	10-0613	Cylinder (Left)	1
	10-0614	Cylinder (Right)	1
	10-0615	Push Button/Emergency Button/30-Prefix (Left)	1
	10-0616	Push Button/Emergency Button/30-Prefix (Right)	1
	10-0617	Removable Core (Left)	1
	10-0618	Removable Core (Right)	1
	10-0619	Interchangeable Core (Left)	1
	10-0620	Interchangeable Core (Right)	1
	10-0621	Keso (Left)	1
	10-0622	Keso (Right)	1
2	07-0111*	Scalp "L" Design (Inside or Outside)	2
3	0	Self-Tapping Screw Pan-Head (#6 X 3/4") (01-4414)	4
4		Through-bolt screws (#8-32 x 2-1/8")	2
5	07-2425	Inside Rose Spring Assembly	1
6	Standard Cyl	inder/Non-Cylinder Lockbodies	
	07-2650	04 Function	1
	07-2660*	05 Function	1
	07-2670	15 Function	1
	07-2675	15-3 Function	1
	07-2680	37 Function	1
	07-2690*	65 & 68 Function (Emergency button must be ordered separate	
	07-2418	93 & 94-2 Function (Outside & inside- order two for a complete	set) 1
gi e	Removable (Core Cylinder Lockbodies (60-, 63-, 64-Prefix Only)	
	07-2652	04 Function	1
	07-2662*	05 Function	1
	07-2682	37 Function	1
	Interchangea	able Core Cylinder Lockbody (65-73-, 65-73-7P-, 70-, 72-, 73-, 73-7P-	Prefix Only
	07-2653	04 Function	1
	07-2663*	05 Function	1
	07-2683	37 Function	1



PARTS LIST

PAGE NO. REV. 7.4 1-18-05

See Screw Pack for these items

7 Line Lever Lock (Locks manufactured after January 2005) 7G05 Function shown

ITEM	PART NO.	DESCRIPTION	QTY
6 (Cont.)		82-
	82- Prefix Loc	ckbodies	resile e sime sig Lita e signe e con
	07-2654	04 Function	1
	07-2664*	05 Function	1
era e e e e e	07-2684*	37 Function	1
		andard Cylinder Lockbody (10-,11-,21-,22-,5C-,SE-,VA-,VS- Only)	rking
	07-2651	04 Function	1
	07-2661*	05 Function	1
	07-2681 07-2691*	37 Function	1
		65 & 68 Functions (Emergency button must be ordered separately)
		movable Core Cylinder Lockbody (60-,63-,64- Only)	
	07-2655	04 Function	1
	07-2665*	05 Function	1
	07-2685	37 Function	1
	FW- Prefix In	terchangeable Core Cylinder Lockbody (65-73,65-73-7P-,70-,72-,73-,73-	7P- Only
	07-2656	04 Function	1
	07-2666*	05 Function	1
	07-2686	37 Function	1
	FW- Prefix Ke	so Cylinder Lockbody 80-, 82-, F1- Only)	
	07-2657	04 Function	1
	07-2667*	05 Function	1
	07-2687	37 Function	1
7	07-0100	Cardboard Spacer	1
В	07-0105	Support plate-outside	1
9	07-2426	Outside Rose Spring Assembly	1
9	07-2428	15-3 Function Blank Rose	1
40			-
10	10-0019	Cylinder Spacer	1
11	10-0032	Cylinder Retainer – For Standard	2
	10-0058	Cylinder Retainer – For Removable Core/Interchangeable Core/Keso	2
12	13-3266*	Std. Cylinder – All Functions Except 50 Function	1
13		Keys (Specify per key system)	2
14	10-0043	Lever Retainer Push Pin	1
15	07-2430*	2-3/4" Backset (Deadlocking Latch)	1
	07-2432*	2-3/4" Backset (Latch)	1
	07-2431*	2-3/8" Backset (Deadlocking Latch, 20- Prefix)	1
	07-2433*	2-3/8" Backset (Latch, 20- Prefix)	1
16			
16	* ①	Flat Head Standard (8-32 X 3/4") (01-5000)	4
	* U	Flat Head Standard (28 Prefix) (8-32 X 3/4") (10-2070)	2
		Flat Head (28 Prefix) (12-24 X 3/4") (01-5002)	2
17	08-0312*	Strike No. 600 (Part # does not include screws)	1
	00 0000	Strike No. 808 (Prefix 28)	1
	08-0066*	Strike No. 505 (Prefix 14-)	•

ITEM	PART NO.	DESCRIPTION	QTY
18	08-0055	Strike Box – Standard	1
	77-1141	Strike Box – Optional for 28- Prefix	1

20	10-2052*	Screw Pack: Standard (Includes Item Numbers 3, 13, 15 and 17)	1
	10-2070*	Screw Pack (28 Prefix) (Includes Item Numbers 3, 13, and 15)	1
21	07-0270	Through-bolt screws	2
22	07-2492	Screw Packs for 10U93 Function Surface screws (2) and push pin	1
23	07-2492	Screw Pack for 10U94 Function Surface screws and push pin	2
24	08-2842*	Blank Front Plate Pack (94-2 Function)	1