

**80 Series Parts Manual** 



For assistance, contact SARGENT at 800-727-5477 or www.sargentlock.com

## SARGENT ASSA ABLOY

## **Chassis Assemblies**

83004
8400
8500
8600
8700
8800
8900
900 Series Mortise Locks
Rail Assemblies
700 Series ET Control 104-140
800 Series Trim 141-164
Auxiliary Controls 165-167

(12-)8304	(12-)8310	(12-)8313	(12-)8315
(12-)8328	(12-)8343	(12-)8344	(12-)8363
(12-)8375	(12-)8376		

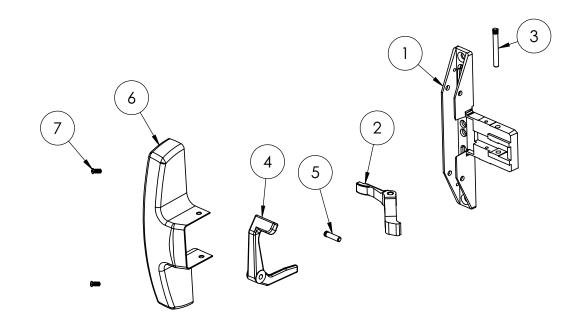


Function		Assembly No.	Description	Sellable
(12-) All functions	1 3/4" Door	68-2481	LHRB	Yes
	1 3/4 Door	68-2482	RHRB	Yes
	2"-2 3/4" Door	68-2483	LHRB	Yes
		68-2484	RHRB	Yes

Item	Part No.	Description	Qty	Sellable
1	68-0486	Chassis	1	Yes
2	68-0241	Lift Arm	1	Yes
3	68-0239	Pivot Pin (Lift Arm)	1	Yes
	68-0489	Lift Lever LHRB 1 3/4" Door	1	Yes
4	68-0490	Lift Lever RHRB 1 3/4" Door	1	Yes
4	68-0491	Lift Lever LHRB 2 3/4" Door	1	Yes
	68-0492	Lift Lever RHRB 2 3/4" Door	1	Yes
5	68-0479	Pivot Pin (Lift Lever)	1	Yes
6	68-0496	Cover <sup>1</sup>	1	Yes
7	68-3905	Cover Screw Pack <sup>1</sup>	2	Yes
	—	900 Series Mortise Assembly <sup>1,2,4</sup>	1	Yes
Not	68-2520	Screw Pack Standard	1	Yes
Shown	68-2522	Screw Pack (12-)	1	Yes
	C908	Strike Pack <sup>3</sup> (1 1/4" Standard Lip)	1	Yes

Specify finish
 Specify hand

Specify lip length
 Specify function



The warranty on SARGENT<sup>®</sup> products becomes void if the product is modified in any way, regardless of whether the modification causes or contributes to any alleged defect. If a SARGENT product is modified it may no longer meet industry certification and quality control standards applicable to the original product and is no longer a genuine SARGENT product.

Copyright ©2017-2018 Sargent Manufacturing Company, an ASSA ABLOY Group company. All rights reserved. Reproduction in whole or in part without the express written permission of Sargent Manufacturing Company is prohibited.

53-MD	8406	8443	8446	8473
MD-	8410	8413	8415	
	8440	8474		

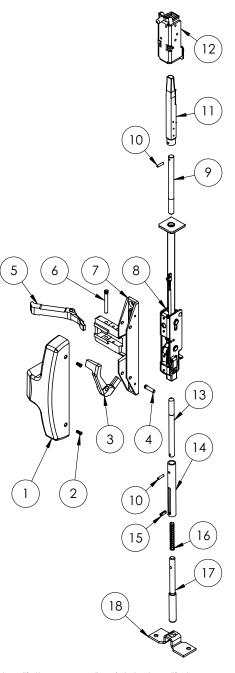
SARGEN	8
ASSA ABLO	<b>′</b>

Function	Assembly No.	Description	Sellable
	68-5944	LHRB Non-Cladded	Yes
	68-5945	RHRB Non-Cladded	Yes
53-MD-(All Functions)	68-5946	LHRB 1/2" Cladded	Yes
MD-(All Functions)	68-5951	RHRB 1/2" Cladded	Yes
	68-6013	LHRB 1/4" Cladded	Yes
	68-6014	RHRB 1/4" Cladded	Yes

Item	Assy No.	Part No.	Description	Qty	Sellable
1	N1/A	68-0496	Chassis Cover, Narrow*	1	Yes
2	N/A	68-3905	Screw Pack (B)*	1	Yes
		68-1644	LHRB Non-Cladded		Yes
		68-1645	RHRB Non-Cladded		Yes
		68-1646	LHRB 1/2" Cladded	1	Yes
3		68-1647	RHRB 1/2" Cladded	I	Yes
	See chart	68-1649	LHRB 1/4" Cladded		Yes
	above	68-1650	RHRB 1/4" Cladded		Yes
4		68-0479	Lift Lever Pivot Pin	1	Yes
5		68-0241	Lift Arm	1	Yes
6		68-0239	Pivot Pin (Lift Arm)	1	Yes
7		68-0486	Chassis	1	Yes
	94-2008		Inner Chassis Assembly		Yes
8		68-3854 N/A 53-Inner Chassis Assembly	1	Yes	
9		MD660T	Top Rod <sup>1,2</sup>	1	Yes
10	MD691T	01-0696	Coiled Pin	2	Yes
11		68-4840	Latch Bolt Assembly	1	Yes
	68-5374		Top Case Assembly STD	1	Yes
12	68-5375	68-5375 N/A	Top Case Assembly 1/4" Cladded		Yes
	68-5376		Top Case Assembly 1/2" Cladded		Yes
13		660B	Bottom Rod <sup>1,2</sup>	1	Yes
14		94-0039	Bolt Sleeve	1	Yes
15	691B	01-4389	Roll Pin	1	Yes
16		97-0454	Spring (Bottom Bolt)	1	Yes
17		94-0038	Bottom Bolt	1	Yes
		68-0888	Bottom Plate	1	Yes
18	N/A	68-3676	Screw Pack*	1	Yes
		652	Strike Pack	1	Yes

\*Specify Finish 1. Specify AFF

2. Specify Opening Height



The warranty on SARGENT<sup>®</sup> products becomes void if the product is modified in any way, regardless of whether the modification causes or contributes to any alleged defect. If a SARGENT product is modified it may no longer meet industry certification and quality control standards applicable to the original product and is no longer a genuine SARGENT product.

ASSA ABLOY, the global leader in door opening solutions

Copyright ©2017-2018 Sargent Manufacturing Company, an ASSA ABLOY Group company. All rights reserved. Reproduction in whole or in part without the express written permission of Sargent Manufacturing Company is prohibited.

12-53-MD-	8406	8443	8446	8473
12-MD-	8410	8413	8415	8440
	8474			

SARGENT
ASSA ABLOY

12

11

9

10

Function	Assembly No.	Description	Sellable
	68-5944	LHRB Non-Cladded	Yes
12-53-MD-(All	68-5945	RHRB Non-Cladded	Yes
Functions)	68-5946	LHRB 1/2" Cladded	Yes
12-MD-(All	68-5951	RHRB 1/2" Cladded	Yes
Functions)	68-6013	LHRB 1/4" Cladded	Yes
	68-6014	RHRB 1/4" Cladded	Yes

Item	Assy No.	Part No.	Description	Qty	Sellable
1	N/A	68-0496	Chassis Cover, Narrow*	1	Yes
2	N/A	68-3905	Screw Pack (B)*	1	Yes
		68-1644	LHRB Non-Cladded		Yes
		68-1645	RHRB Non-Cladded		Yes
3		68-1646	LHRB 1/2" Cladded	1	Yes
3		68-1647	RHRB 1/2" Cladded		Yes
	See chart	68-1649	LHRB 1/4" Cladded		Yes
	above	68-1650	RHRB 1/4" Cladded		Yes
4		68-0479	Lift Lever Pivot Pin	1	Yes
5	]	68-0241	Lift Arm	1	Yes
6	]	68-0239	Pivot Pin (Lift Arm)	1	Yes
7		68-0486	Chassis	1	Yes
	68-3627		12- Inner Chassis Assembly	1	Yes
8	68-3855	N/A	12-53- Inner Chassis Assembly		Yes
9		MD660T	Top Rod <sup>1,2</sup>	1	Yes
10	MD691T	01-0696	Coiled Pin	2	Yes
11		68-4840	Latch Bolt Assembly	1	Yes
	68-5374		Top Case Assembly STD		Yes
12	68-5375	N/A	Top Case Assembly 1/4" Cladded	1	Yes
	68-5376		Top Case Assembly 1/2" Cladded		Yes
13		660B	Bottom Rod <sup>1,2</sup>	1	Yes
14		94-0039	Bolt Sleeve	1	Yes
15	691B	01-4389	Roll Pin	1	Yes
16	]	97-0454	Spring (Bottom Bolt)	1	Yes
17		94-0038	Bottom Bolt	1	Yes
		68-0888	Bottom Plate	1	Yes
10	N1/A	68-3676	Screw Pack*	1	Yes
18	N/A	650	Top Strike Pack	1	Yes
		606	Bottom Strike Pack	1	Yes

\*Specify Finish

1. Specify AFF

2. Specify Opening Height

The warranty on SARGENT<sup>®</sup> products becomes void if the product is modified in any way, regardless of whether the modification causes or contributes to any alleged defect. If a SARGENT product is modified it may no longer meet industry certification and quality control standards applicable to the original product and is no longer a genuine SARGENT product.

Copyright ©2017-2018 Sargent Manufacturing Company, an ASSA ABLOY Group company. All rights reserved. Reproduction in whole or in part without the express written permission of Sargent Manufacturing Company is prohibited.

53-NB-MD	8406	8443	8446	8473
NB-MD-	8410	8413	8415	8440
	8474			

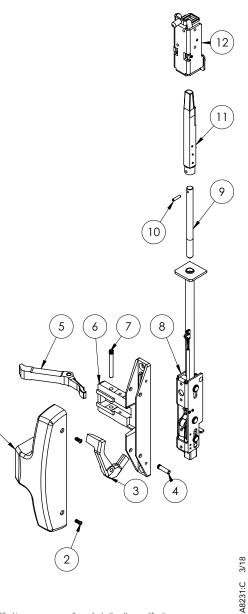
SARGENT	
ASSA ABLOY	1

Function	Assembly No.	Description	Sellable
	68-5944	LHRB Non-Cladded	Yes
53-NB-MD-(All	68-5945	RHRB Non-Cladded	Yes
Functions)	68-5946	LHRB 1/2" Cladded	Yes
NB-MD-(All	68-5951	RHRB 1/2" Cladded	Yes
Functions)	68-6013	LHRB 1/4" Cladded	Yes
	68-6014	RHRB 1/4" Cladded	Yes

Item	Assy No.	Part No.	Description	Qty	Sellable
1	N/A	68-0496	Chassis Cover, Narrow*	1	Yes
2	IN/A	68-3905	Screw Pack (B)*	1	Yes
		68-1644	LHRB Non-Cladded		Yes
		68-1645	RHRB Non-Cladded	1	Yes
		68-1646	LHRB 1/2" Cladded		Yes
3		68-1647	RHRB 1/2" Cladded	1	Yes
	See chart	68-1649	LHRB 1/4" Cladded	1	Yes
	above	68-1650	RHRB 1/4" Cladded		Yes
4		68-0479	Lift Lever Pivot Pin	1	Yes
5		68-0241	Lift Arm	1	Yes
6		68-0486	Chassis	1	Yes
7		68-0239	Pivot Pin (Lift Arm)	1	Yes
8	94-2008	N/A	Inner Chassis Assembly	1	Yes
0	68-3854	IN/A	53-Inner Chassis Assembly		Yes
9		MD660T	Top Rod <sup>1,2</sup>	1	Yes
10	MD691T	01-0696	Coiled Pin	1	Yes
11		68-4840	Latch Bolt Assembly	1	Yes
	68-5374		Top Case Assembly STD		Yes
12	68-5375	N/A	Top Case Assembly 1/4" Cladded	1	Yes
	68-5376		Top Case Assembly 1/2" Cladded		Yes
10	N1/A	68-3676	Screw Pack*	1	Yes
13	N/A	650	Top Strike Pack	1	Yes

\*Specify Finish 1. Specify AFF

2. Specify Opening Height



The warranty on SARGENT<sup>®</sup> products becomes void if the product is modified in any way, regardless of whether the modification causes or contributes to any alleged defect. If a SARGENT product is modified it may no longer meet industry certification and quality control standards applicable to the original product and is no longer a genuine SARGENT product.

1

7

ASSA ABLOY, the global leader in door opening solutions

12-53-NB-MD-	8406	8410	8413	8415	8440
12-NB-MD	8443	8446	8473	8474	

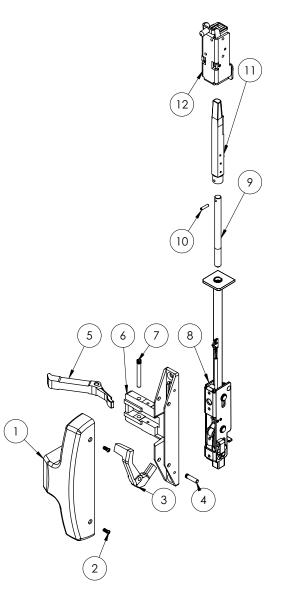


Function	Assembly No.	Description	Sellable
	68-5944	LHRB Non-Cladded	Yes
12-53-NB-MD-	68-5945	RHRB Non-Cladded	Yes
(All Functions)	68-5946	LHRB 1/2" Cladded	Yes
12-NB-MD-(All	68-5951	RHRB 1/2" Cladded	Yes
Functions)	68-6013	LHRB 1/4" Cladded	Yes
	68-6014	RHRB 1/4" Cladded	Yes

Item	Assy No.	Part No.	Description	Qty	Sellable
1	N/A	68-0496	Chassis Cover, Narrow*	1	Yes
2		68-3905	Screw Pack (B)*	1	Yes
		68-1644	LHRB Non-Cladded		Yes
		68-1645	RHRB Non-Cladded		Yes
3		68-1646	LHRB 1/2" Cladded	1	Yes
3		68-1647	RHRB 1/2" Cladded	I	Yes
	See chart	68-1649	LHRB 1/4" Cladded		Yes
	above	68-1650	RHRB 1/4" Cladded		Yes
4		68-0479	Lift Lever Pivot Pin	1	Yes
5		68-0241	Lift Arm	1	Yes
6		68-0486	Chassis	1	Yes
7		68-0239	Pivot Pin (Lift Arm)	1	Yes
	94-2008		Inner Chassis Assembly		Yes
8	68-3854	N/A	53-Inner Chassis Assembly	1	Yes
9		MD660T	Top Rod <sup>1,2</sup>	1	Yes
10	MD691T	01-0696	Coiled Pin	1	Yes
11		68-4840	Latch Bolt Assembly	1	Yes
	68-5374		Top Case Assembly STD		Yes
12	68-5375	N/A	Top Case Assembly 1/4" Cladded	1	Yes
	68-5376		Top Case Assembly 1/2" Cladded		Yes
13	N/A	68-3676	Screw Pack*	1	Yes
13	IN/A	650	Top Strike Pack	1	Yes

1. Specify AFF

2. Specify Opening Height



The warranty on SARGENT® products becomes void if the product is modified in any way, regardless of whether the modification causes or contributes to any alleged defect. If a SARGENT product is modified it may no longer meet industry certification and quality control standards applicable to the original product and is no longer a genuine SARGENT product.

Copyright ©2017-2018 Sargent Manufacturing Company, an ASSA ABLOY Group company. All rights reserved. Reproduction in whole or in part without the express written permission of Sargent Manufacturing Company is prohibited.

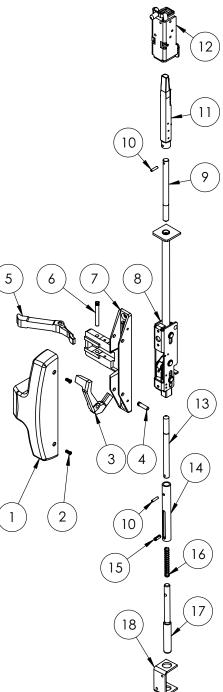
53-AD	8406	8474	8440	8410
AD	8413	8415	8443	8446
	8473			

Function	Assembly No.	Description	Sellable
	68-5944	LHRB Non-Cladded	Yes
53-AD-(All	68-5945	RHRB Non-Cladded	Yes
Functions)	68-5946	LHRB 1/2" Cladded	Yes
AD-(All	68-5951	RHRB 1/2" Cladded	Yes
Functions)	68-6013	LHRB 1/4" Cladded	Yes
r anotions)	68-6014	RHRB 1/4" Cladded	Yes

Item	Assy No.	Part No.	Description	Qty	Sellable
1	N/A	68-0496	Chassis Cover, Narrow*	1	Yes
2		68-3905	Screw Pack (B)*	1	Yes
		68-1644	LHRB Non-Cladded		Yes
		68-1645	RHRB Non-Cladded	]	Yes
3		68-1646	LHRB 1/2" Cladded	1	Yes
3		68-1647	RHRB 1/2" Cladded	] '	Yes
	See chart above	68-1649	LHRB 1/4" Cladded		Yes
	above	68-1650	RHRB 1/4" Cladded		Yes
4		68-0479	Lift Lever Pivot Pin	1	Yes
5		68-0241	Lift Arm	1	Yes
6		68-0239	Pivot Pin (Lift Arm)	1	Yes
7		68-0486	Chassis	1	Yes
8	04 0000	N/A	Inner Chassis Assembly	1	Yes
0	94-2008	68-3854	53- Inner Chassis Assembly		Yes
9		MD660T	Top Rod <sup>1,2</sup>	1	Yes
10	MD691T	01-0696	Coiled Pin	2	Yes
11		68-4840	Latch Bolt Assembly	1	Yes
	68-5374		Top Case Assembly STD		Yes
12	68-5375	N/A	Top Case Assembly 1/4" Cladded	1	Yes
	68-5376		Top Case Assembly 1/2" Cladded		Yes
13		660B	Bottom Rod <sup>1,2</sup>	1	Yes
14		94-0039	Bolt Sleeve	1	Yes
15	691B	01-4389	Roll Pin	1	Yes
16		97-0454 Spring (Bottor		1	Yes
17		94-0038	Bottom Bolt	1	Yes
		68-0037	Bottom Case	1	Yes
18	N/A	68-3676	Screw Pack*	1	Yes
		640	Aluminum Door Strike Pack	1	Yes

1. Specify AFF

2. Specify Opening Height



SARGENT

ASSA ABLOY

9

The warranty on SARGENT® products becomes void if the product is modified in any way, regardless of whether the modification causes or contributes to any alleged defect. If a SARGENT product is modified it may no longer meet industry certification and quality control standards applicable to the original product and is no longer a genuine SARGENT product.

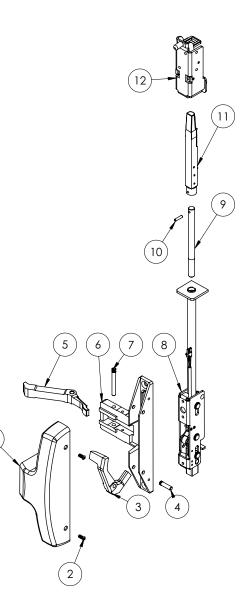
53-NB-AD	8406	8410	8413	8415	8440
NB-AD-	8443	8446	8473	8474	



Function	Assembly No.	Description	Sellable
	68-5944	LHRB Non-Cladded	Yes
53-NB-AD-(All	68-5945	RHRB Non-Cladded	Yes
Functions)	68-5946	LHRB 1/2" Cladded	Yes
NB-AD-(All	68-5951	RHRB 1/2" Cladded	Yes
Functions)	68-6013	LHRB 1/4" Cladded	Yes
	68-6014	RHRB 1/4" Cladded	Yes

Item	Assy No.	Part No.	Description	Qty	Sellable
1	N/A	68-0496	Chassis Cover, Narrow*	1	Yes
2	N/A	68-3905	Screw Pack (B)*	1	Yes
		68-1644	LHRB Non-Cladded		Yes
		68-1645	RHRB Non-Cladded		Yes
3		68-1646	LHRB 1/2" Cladded	1	Yes
3		68-1647	RHRB 1/2" Cladded		Yes
	See chart	68-1649	LHRB 1/4" Cladded		Yes
	above	68-1650	RHRB 1/4" Cladded		Yes
4		68-0479	Lift Lever Pivot Pin	1	Yes
5		68-0241	Lift Arm	1	Yes
6		68-0486	Chassis	1	Yes
7		68-0239	Pivot Pin (Lift Arm)	1	Yes
	94-2008	94-2008 N/A Inner Chassis Assembly		4	Yes
8	68-3854	N/A	53- Inner Chassis Assembly	1	Yes
9		MD660T	Top Rod <sup>1,2</sup>	1	Yes
10	MD691T	01-0696	Coiled Pin	1	Yes
11		68-4840	Latch Bolt Assembly	1	Yes
	68-5374		Top Case Assembly STD		Yes
12	68-5375	N/A	Top Case Assembly 1/4" Cladded	1	Yes
	68-5376		Top Case Assembly 1/2" Cladded		Yes
13	N/A	68-3676	Screw Pack*	1	Yes
13	IN/A	639	Aluminum Door Strike Pack	1	Yes

1. Specify AFF 2. Specify Opening Height



1

The warranty on SARGENT® products becomes void if the product is modified in any way, regardless of whether the modification causes or contributes to any alleged defect. If a SARGENT product is modified it may no longer meet industry certification and quality control standards applicable to the original product and is no longer a genuine SARGENT product.

Copyright ©2017-2018 Sargent Manufacturing Company, an ASSA ABLOY Group company. All rights reserved. Reproduction in whole or in part without the express written permission of Sargent Manufacturing Company is prohibited.

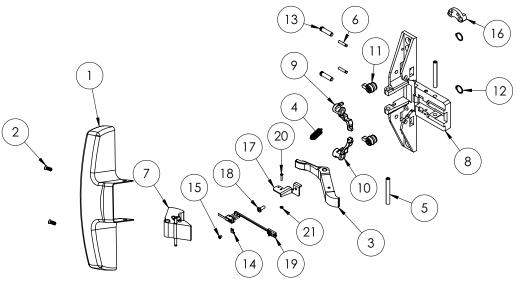
(12/53-)8504	(12/53-)8506	(12/53-)8510
(12/53-)8513	(12/53-)8515	(12/53-)8540
(12/53-)8543	(12/53-)8544	(12/53-)8546
(12/53-)8573	(12/53-)8574	



Function	Assembly No.	Description	Sellable
(12-) All functions	68-5880	LHRB/RHRB	Yes
(12-) 53- All functions	68-7411	LHRB/RHRB	Yes

Item	Assy. No.	Part No.	Description	Qty	Sellable
1		68-0495	Cover <sup>1</sup>	1	Yes
2		68-3905	Cover Screw Pack <sup>1</sup>	1	Yes
3		68-1137	Lift Arm	1	Yes
4	N/A	98-0028	Latchbolt Spring	1	Yes
5		01-4512	Spirol Pin	2	Yes
6	]	01-0008	Groove Pin	2	No
7		68-7420	Latchbolt Assembly (53-)	1	Yes
/		68-6021	Latchbolt Assembly (Std)	1	Yes
8		68-1624	8500 Chassis	1	
9	68-6082	68-1625	Lift Lever (RHRB)	1	
10		68-1626	Lift Lever (LHRB)	1	Yes
11		94-0088	Cylinder Hub	2	res
12		01-0005	Retaining Ring, Truarc 5100-43	2	]
13		68-0479	Lift Lever Pivot Pin	2	
14		52-0310	Cable Clamp (53-)	1	Yes
15		01-1482	Cr-Phms (#2-56 X 1/8") (53-)	1	Yes
16		13-0458	Cylinder Retainer Pack (04 & 044 Functions Only)	1	Yes
17		68-1686	Switch Bracket (53-)	1	Yes
18	N/A	01-1220	#6-32 X 3/8" Length Ph Pn Hd Machine Screw (53-)	1	Yes
19	N/A	52-4545	Switch Assembly (53-)	1	Yes
20		01-9446	Machine Screw (#1-72 X 11/32" Ph Fl Hd) (53-)	1	Yes
21	]	01-0909	Hex Machine Screw Nut (53-)	1	Yes
Not	]	68-2512	Screw Pack	1	Yes
Shown		657	Strike Pack	1	Yes

1. Indicates finish required



The warranty on SARGENT<sup>®</sup> products becomes void if the product is modified in any way, regardless of whether the modification causes or contributes to any alleged defect. If a SARGENT product is modified it may no longer meet industry certification and quality control standards applicable to the original product and is no longer a genuine SARGENT product.

Copyright ©2017-2018 Sargent Manufacturing Company, an ASSA ABLOY Group company. All rights reserved. Reproduction in whole or in part without the express written permission of Sargent Manufacturing Company is prohibited.

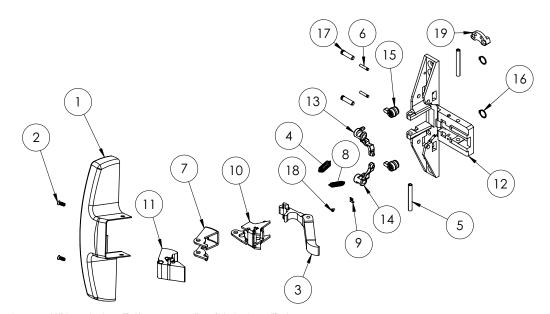
(12-/GL-/59-)8504	(12-/GL-/59-)8506	(12-/GL-/59-)8510
(12-/GL-/59-)8513	(12-/GL-/59-)8515	(12-/GL-/59-)8540
(12-/GL-/59-)8543	(12-/GL-/59-)8544	(12-/GL-/59-)8546
(12-/GL-/59-)8573	(12-/GL-/59-)8574	



Function	Assembly No.	Description	Sellable
(12-)GL- All functions	68-5881	LHRB/RHRB	YES
(12-)59- All functions	68-5882	LHRB/RHRB	YES

Item	Assy. No.	Part No.	Description	Qty	Sellable
1		68-1020	Cover <sup>1</sup>	1	Yes
2		—	Screw Pack <sup>1</sup>	1	Yes
3		68-1353 Lift Arm (Guarded)		1	Yes
4		98-0028	Latchbolt Spring	1	Yes
5		01-4512	Spirol Pin	2	Yes
6	N/A	01-0008	Groove Pin	2	No
7	IN/A	68-1352	Guide	1	Yes
8		68-1394	Extension Spring	1	Yes
9		52-0310	Cable Clamp (59-)	1	Yes
10		68-5949	Guard Bracket & Switch Assembly (59-)	1	No
10		68-5947	8500 Guard Bracket Assembly (GI-)	1	No
11	68-4415		Guarded Latchbolt	1	Yes
12		68-1624	8500 Chassis	1	
13		68-1625	Lift Lever (RhRb)	1	
14	68-6082	68-1626	Lift Lever (LhRb)	1	Yes
15	00-0002	94-0088	Cylinder Hub	2	Tes
16		01-0005	Retaining Ring	2	
17	68-0479		Lift Lever Pivot Pin	2	
18		01-1482	Cr-Phms (#2-56 X 1/8") (59-)	1	Yes
19	N/A	13-0458	Cylinder Retainer Pack (04 & 044 Functions Only)	1	Yes
Not	IN/A	68-2512	Screw Pack	1	Yes
Shown		657	Strike Pack	1	Yes

1. Indicates finish required



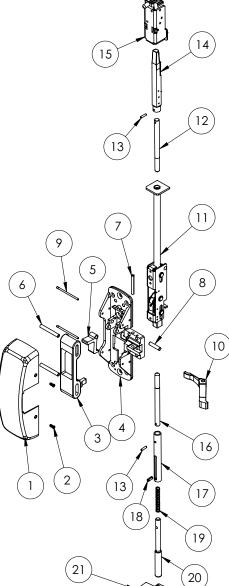
The warranty on SARGENT<sup>®</sup> products becomes void if the product is modified in any way, regardless of whether the modification causes or contributes to any alleged defect. If a SARGENT product is modified it may no longer meet industry certification and quality control standards applicable to the original product and is no longer a genuine SARGENT product.

Copyright ©2017-2018 Sargent Manufacturing Company, an ASSA ABLOY Group company. All rights reserved. Reproduction in whole or in part without the express written permission of Sargent Manufacturing Company is prohibited.

53-MD-	8606	8643	8646	8673
59-MD	8610	8613	8615	8674
MD-	8640			

Function Assembly No. Descript		Description	Sellable
53-MD-	68-5068	LHRB Chassis Assembly	Yes
59-MD-	68-5069	RHRB Chassis Assembly	Yes
MD-	68-5070	59- LHRB Chassis Assembly	Yes
(All Functions)	68-5071	59- RHRB Chassis Assembly	Yes

Item	Assy No.	Part No.	Description	Qty	Sellable
1	N/A	68-0407	Chassis Cover*	1	Yes
2	N/A	68-3905	Screw Pack (B)*	1	Yes
0		68-0011	Main Slide		Yes
3		68-1815	59- Main Slide	1	Yes
4		68-1505	Chassis (LH)	-	Yes
4		68-1506	Chassis (RH)	1	Yes
5		68-1503	Lift Lever	1	Yes
6	See chart above	68-0012	Roller (Main Slide)	2	Yes
7		01-4512	Spirol Pin	1	Yes
8		68-0324	Lift Lever Pivot Pin	1	Yes
9		68-0323	Chassis Pin	2	Yes
10		68-0241	Lift Arm		Yes
10		68-1137	59- Lift Arm	1	Yes
	94-2008	N1/A	Inner Chassis Assembly		Yes
11	68-3854	N/A	53- Inner Chassis Assembly <sup>3</sup>	1	Yes
12		MD660T	Top Rod <sup>1,2</sup>	1	Yes
13	MD691T	01-0696	Coiled Pin	2	Yes
14		68-4840	Latch Bolt Assembly	1	Yes
	68-5374		Top Case Assembly STD		Yes
15	68-5375	N/A	Top Case Assembly 1/4" Cladded	1	Yes
	68-5376		Top Case Assembly 1/2" Cladded		Yes
16		660B	Bottom Rod <sup>1,2</sup>	1	Yes
17		94-0039	Bolt Sleeve	1	Yes
18	691B	01-4389	Roll Pin	1	Yes
19		97-0454	Spring (Bottom Bolt)	1	Yes
20		94-0038	Bottom Bolt	1	Yes
		68-0888	Bottom Plate	1	Yes
21	N/A	68-4389	Screw Pack (W)*	1	Yes
		652	Strike Pack	1	Yes



SARGENT

ASSA ABLOY

A8231:C 3/18

13

\*Specify Finish

1. Specify AFF

2. Specify Opening Height

3. Also used with 59-

The warranty on SARGENT® products becomes void if the product is modified in any way, regardless of whether the modification causes or contributes to any alleged defect. If a SARGENT product is modified it may no longer meet industry certification and quality control standards applicable to the original product and is no longer a genuine SARGENT product.

4

12-53-MD-	8606	8643	8646	8673
12-59-MD-	8610	8613	8615	8674
12-MD-	8640			

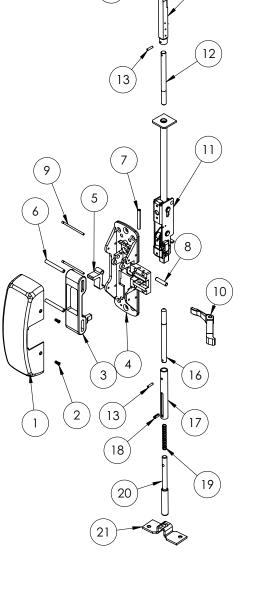
Function Assembly No.		Description	Sellable
12-53-MD-	68-5068	LHRB Chassis Assembly	Yes
12-59-MD-	68-5069	RHRB Chassis Assembly	Yes
12-MD-	68-5070	59- LHRB Chassis Assembly	Yes
(All Functions	68-5071	59- RHRB Chassis Assembly	Yes

Item	Assy No.	Part No.	Description	Qty	Sellable
1	N/A	68-0407	Chassis Cover*	1	Yes
2		68-3905	Screw Pack (B)*	1	Yes
3		68-0011	Main Slide	1	Yes
3		68-1815	59- Main Slide		Yes
4		68-1505	Chassis (LH)	4	Yes
4		68-1506	Chassis (RH)	1	Yes
5		68-1503	Lift Lever	1	Yes
6	See chart above	68-0012	Roller (Main Slide)	2	Yes
7	above	01-4512	Spirol Pin	1	Yes
8		68-0324	Lift Lever Pivot Pin	1	Yes
9		68-0323	Chassis Pin	2	Yes
40	1	68-0241	Lift Arm	_	Yes
10		68-1137	59- Lift Arm	1	Yes
	68-3627		12- Inner Chassis Assembly		Yes
11	68-3855	N/A	12- 53- Inner Chassis Assembly <sup>3</sup>	1	Yes
12		MD660T Top Rod <sup>1,2</sup>		1	Yes
13	MD691T	01-0696	Coiled Pin	2	Yes
14	1	68-4840	Latch Bolt Assembly	1	Yes
	68-5374		Top Case Assembly STD		Yes
15	68-5375	N/A	Top Case Assembly 1/4" Cladded	1	Yes
68-5376		68-5376	Top Case Assembly 1/2" Cladded		Yes
16		660B	Bottom Rod <sup>1,2</sup>	1	Yes
17		94-0039	Bolt Sleeve	1	Yes
18	691B	01-4389	Roll Pin	1	Yes
19		97-0454	Spring (Bottom Bolt)	1	Yes
20		94-0038 Bottom Bolt		1	Yes
		68-0888	Bottom Plate	1	Yes
21	N/A	68-4389	Screw Pack(W)*	1	Yes
21	IN/A	650	Top Strike Pack	1	Yes
		606	Bottom Strike Pack	I	Yes

1. Specify AFF

2. Specify Opening Height

3. Also used with 12-59-



15

Copyright ©2017-2018 Sargent Manufacturing Company, an ASSA ABLOY Group company. All rights reserved. Reproduction in whole or in part without the express written permission of Sargent Manufacturing Company is prohibited.



14

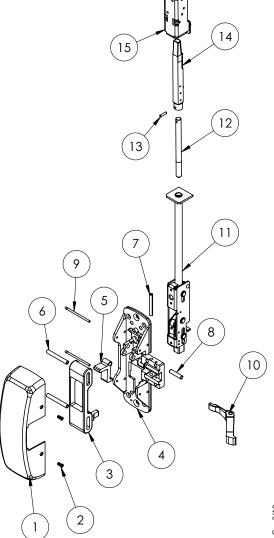
53-NB-MD-	8606	8610	8613	8615
59-NB-MD-	8640	8643	8646	8673
NB-MD-	8674			

Function	Assembly No.	Description	Sellable
53-NB-MD-	68-5068	LHRB Chassis Assembly	Yes
59-NB-MD-	68-5069	RHRB Chassis Assembly	Yes
NB-MD-	68-5070	59- LHRB Chassis Assembly	Yes
(All Functions)	68-5071	59- RHRB Chassis Assembly	Yes

Item	Assy No.	Part No.	Description	Qty	Sellable
1	N/A	68-0407	Chassis Cover*	1	Yes
2	N/A	68-3905	Screw Pack (B)*	1	Yes
2		68-0011	Main Slide	1	Yes
3		68-1815	59- Main Slide		Yes
4		68-1505	Chassis (LH)	1	Yes
4		68-1506	Chassis (RH)		Yes
5		68-1503	Lift Lever	1	Yes
6	See chart above	68-0012	Roller (Main Slide)	2	Yes
7	above	01-4512	Spirol Pin	1	Yes
8		68-0324	Lift Lever Pivot Pin	1	Yes
9		68-0323	Chassis Pin	2	Yes
10		68-0241	Lift Arm		Yes
10		68-1137	59- Lift Arm	1	Yes
	94-2008		Inner Chassis Assembly		Yes
11	68-3854	N/A	53- Inner Chassis Assembly <sup>3</sup>	1	Yes
12		MD660T	Top Rod <sup>1,2</sup>	1	Yes
13	MD691T	01-0696	Coiled Pin	1	Yes
14		68-4840	Latch Bolt Assembly	1	Yes
	68-5374		Top Case Assembly STD		Yes
15	68-5375	N/A	Top Case Assembly 1/4" Cladded	1	Yes
	68-5376		Top Case Assembly 1/2" Cladded		Yes
	N1/A	68-4389	Screw Pack(W)*	1	Yes
	N/A	650	Top Strike Pack	1	Yes

1. Specify AFF

Specify Opening Height
 Also used with 59-



The warranty on SARGENT<sup>®</sup> products becomes void if the product is modified in any way, regardless of whether the modification causes or contributes to any alleged defect. If a SARGENT product is modified it may no longer meet industry certification and quality control standards applicable to the original product and is no longer a genuine SARGENT product.

ASSA ABLOY, the global leader in door opening solutions



12-53-NB-MD-	8606	8610	8613	8615
12-59-NB-MD-	8640	8643	8646	8673
12-NB-MD-	8674			

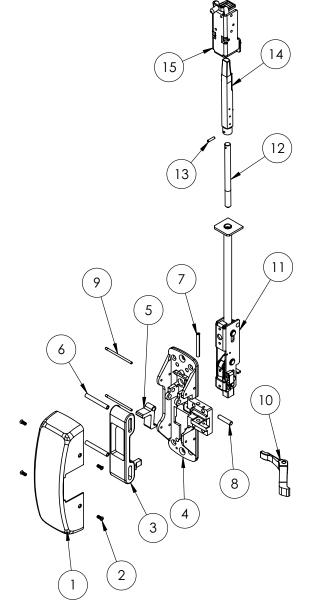
Function	Assembly No.	Description	Sellable
12-53-NB-MD-	68-5068	LHRB Chassis Assembly	Yes
12-59-NB-MD-	68-5069	RHRB Chassis Assembly	Yes
12-NB-MD-	68-5070	59- LHRB Chassis Assembly	Yes
(All Functions)	68-5071	59- RHRB Chassis Assembly	Yes

Item	Assy No.	Part No.	Description	Qty	Sellable
1	N/A	68-0407	Chassis Cover*	1	Yes
2	N/A	68-3905	Screw Pack (B)*	1	Yes
3		68-0011	Main Slide	1	Yes
3		68-1815	59- Main Slide		Yes
4		68-1505	Chassis (LH)	1	Yes
4		68-1506	Chassis (RH)		Yes
5		68-1503	Lift Lever	1	Yes
6	See chart above	68-0012	Roller (Main Slide)	2	Yes
7		01-4512	Spirol Pin	1	Yes
8		68-0324	Lift Lever Pivot Pin	1	Yes
9		68-0323	Chassis Pin	2	Yes
10		68-0241	Lift Arm	4	Yes
10		68-1137	59- Lift Arm	1	
11	68-3627	N/A	12- Inner Chassis Assembly	1	Yes
	68-3855	IN/A	12- 53- Inner Chassis Assembly <sup>3</sup>		Yes
12		MD660T	Top Rod <sup>1,2</sup>	1	Yes
13	MD691T	01-0696	Coiled Pin	1	Yes
14		68-4840	Latch Bolt Assembly	1	Yes
		N/A	Top Case Assembly STD		Yes
15	68-5374	68-5375	Top Case Assembly 1/4" Cladded	1	Yes
		68-5376	Top Case Assembly 1/2" Cladded		Yes
	N/A	68-4389	Screw Pack(W)*	1	Yes
	N/A	650	Top Strike Pack	1	Yes

1. Specify AFF

2. Specify Opening Height

3. Also used with 12-59-



The warranty on SARGENT<sup>®</sup> products becomes void if the product is modified in any way, regardless of whether the modification causes or contributes to any alleged defect. If a SARGENT product is modified it may no longer meet industry certification and quality control standards applicable to the original product and is no longer a genuine SARGENT product.

Copyright ©2017-2018 Sargent Manufacturing Company, an ASSA ABLOY Group company. All rights reserved. Reproduction in whole or in part without the express written permission of Sargent Manufacturing Company is prohibited.

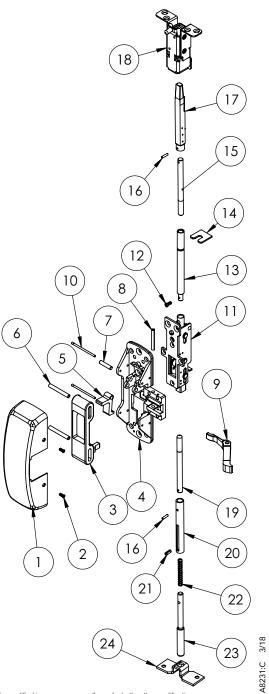


53-WD-	8606	8610	8613	8615
59-WD	8640	8643	8646	8673
WD-	8674			

SARGENT	
ASSA ABLOY	

Function	Assembly No.	Description	Sellable
	68-5068	LHRB Chassis Assembly	Yes
50.14/5	68-5069	RHRB Chassis Assembly	Yes
53-WD- 59-WD-	68-5070	59- LHRB Chassis Assembly	Yes
	68-5071	59- RHRB Chassis Assembly	Yes
(All Functions)	WD691T	Top Rod and Bolt Kit	Yes
	WDA691T⁴	Top Rod and Bolt Kit with	
	VVDA0911	Aux Kit (Parts 12, 13, 14)	Yes

Item	Assy No.	Part No.	Description	Qty	Sellable
1	N/A	68-0407	Chassis Cover*	1	Yes
2	IN/A	68-3905	Screw Pack (B)*	1	Yes
3		68-0011	Main Slide	1	Yes
3		68-1815	59- Main Slide	ין	Yes
4		68-1505	Chassis (LH)	- 1	Yes
4		68-1506	Chassis (RH)	] '	Yes
5		68-1503	Lift Lever	1	Yes
6	See chart	68-0012	Roller (Main Slide)	2	Yes
7	above	68-0324	Lift Lever Pivot Pin	1	Yes
8		01-4512	Spirol Pin	1	Yes
0		68-0241	Lift Arm		Yes
9		68-1137	59- Lift Arm	1	Yes
10		68-0323	Chassis Pin	2	Yes
	68-3580	N1/A	Inner Chassis Assembly	1	Yes
11	68-3859	N/A	53- Inner Chassis Assembly <sup>3</sup>	1	Yes
12		01-1137	Screw #8-32 x 7/164	1	Yes
13		68-0918	Extension Rod <sup>₄</sup>	1	Yes
14	See chart	68-0917	Auxillary Control Plate <sup>4</sup>	1	Yes
15	above	WD660T	Top Rod <sup>1,2</sup>	1	Yes
16		01-0696	Coiled Pin	2	Yes
17		68-4840	Latch Bolt Assembly	1	Yes
	68-3522		Top Case and Bracket Assembly STD		Yes
18	68-3523	N/A	Top Case and Bracket Assembly 1/4" Cladded	1	Yes
	68-3524		Top Case and Bracket Assembly 1/2" Cladded		Yes
19		660B	Bottom Rod <sup>1,2</sup>	1	Yes
20		94-0039	Bolt Sleeve	1	Yes
21	691B	01-4389	Roll Pin	1	Yes
22		97-0454	Spring (Bottom Bolt)	1	Yes
23		94-0038	Bottom Bolt	1	Yes
		68-0888	Bottom Plate	1	Yes
24	N/A	68-4389	Screw Pack(W)*	1	Yes
		652	Strike Pack	1	Yes



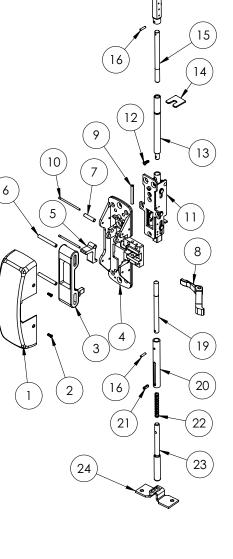
- 1. Specify AFF
- 2. Specify Opening Height
- 3. Also used with 59-
- 4. Only when used w/ Aux Control

The warranty on SARGENT<sup>®</sup> products becomes void if the product is modified in any way, regardless of whether the modification causes or contributes to any alleged defect. If a SARGENT product is modified it may no longer meet industry certification and quality control standards applicable to the original product and is no longer a genuine SARGENT product.

12-53-WD-	8606	8610	8613	8615
12-59-WD-	8640	8643	8646	8673
12-WD-	8674			

Function	Assembly No.	Assembly No. Description	
	68-5068	LHRB Chassis Assembly	Yes
10 50 11/0	68-5069	RHRB Chassis Assembly	Yes
12-53-WD- 12-59-WD-	68-5070	59- LHRB Chassis Assembly	Yes
12-59-WD-	68-5071	59- RHRB Chassis Assembly	Yes
(All Functions)	WD691T	Top Rod and Bolt Kit	Yes
	WDA691T <sup>4</sup>	Top Rod and Bolt Kit with	Yes
	WDA0911	Aux Kit (Parts 12, 13, 14)	165

Item	Assy No.	Part No.	Description	Qty	Sellable
1	N1/A	68-0407	Chassis Cover*	1	Yes
2	N/A	68-3905	Screw Pack (B)*	1	Yes
3		68-0011	Main Slide	1	Yes
3		68-1815	59- Main Slide		Yes
4		68-1505	Chassis (LH)	1	Yes
4		68-1506	Chassis (RH)		Yes
5	Con altrait	68-1503	Lift Lever	1	Yes
6	See chart above	68-0012	Roller (Main Slide)	2	Yes
7	above	68-0324	Lift Lever Pivot Pin	1	Yes
0		68-0241	Lift Arm	1	Yes
8		68-1137	59- Lift Arm	] '	Yes
9	]	01-4512	Spirol Pin	1	Yes
10	]	68-0323	Chassis Pin	2	Yes
11	68-3580	N1/A	12-Inner Chassis Assembly	1	Yes
11	68-3859	N/A	12-53- Inner Chassis Assembly <sup>3</sup>	1	Yes
12		01-1137	Screw #8-32 x 7/164	1	Yes
13	1	68-0918	Extension Rod <sup>4</sup>	1	Yes
14	See chart	68-0917	Auxillary Control Plate <sup>4</sup>	1	Yes
15	above	WD660T	Top Rod <sup>1,2</sup>	1	Yes
16		01-0696	Coiled Pin	2	Yes
17		68-4840	Latch Bolt Assembly	1	Yes
	68-3522		Top Case and BracketAssembly STD		Yes
18	68-3523	N/A	Top Case and Bracket Assembly 1/4" Cladded	1	Yes
	68-3524		Top Case and Bracket Assembly 1/2" Cladded		Yes
19		660B	Bottom Rod <sup>1,2</sup>	1	Yes
20	]	94-0039	Bolt Sleeve	1	Yes
21	691B	01-4389	Roll Pin	1	Yes
22	]	97-0454	Spring (Bottom Bolt)	1	Yes
23		94-0038	Bottom Bolt	1	Yes
		68-0888	Bottom Plate	1	Yes
0.4		68-4389	Screw Pack(W)*	1	Yes
24	N/A	650	Top Strike Pack	1	Yes
		606	Bottom Strike Pack	1	Yes



18

17

SARGENT

ASSA ABLOY

\*Specify Finish

1. Specify AFF

2. Specify Opening Height

3. Also used with 12-59-

4. Only when used w/ Aux Control

18

The warranty on SARGENT<sup>®</sup> products becomes void if the product is modified in any way, regardless of whether the modification causes or contributes to any alleged defect. If a SARGENT product is modified it may no longer meet industry certification and quality control standards applicable to the original product and is no longer a genuine SARGENT product.

53-NB-WD-	8606	8610	8613	8615
59-NB-WD-	8640	8643	8646	8673
NB-WD-	8674			

SARGENT
ASSA ABLOY

Function	Assembly No.	Description	Sellable
	68-5068	LHRB Chassis Assembly	Yes
	68-5069	RHRB Chassis Assembly	Yes
53-NB-WD- 59-NB-WD	68-5070	59- LHRB Chassis Assembly	Yes
NB-WD-	68-5071	59- RHRB Chassis Assembly	Yes
(All Functions)	WD691T	Top Rod and Bolt Kit	Yes
	WDA691T⁴	Top Rod and Bolt Kit with	Yes
	WDA0911	Aux Kit (Parts 12, 13, 14)	162

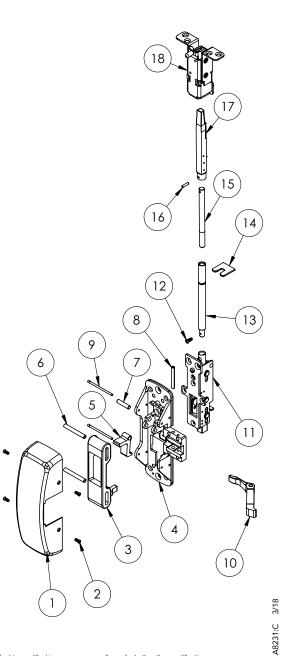
Item	Assy No.	Part No.	Description	Qty	Sellable
1	N/A	68-0407	Chassis Cover*	1	Yes
2	IN/A	68-3905	Screw Pack (B)*	1	Yes
3		68-0011	Main Slide	- 1	Yes
3		68-1815	59- Main Slide		Yes
4		68-1505	Chassis (LH)	- 1	Yes
4		68-1506	Chassis (RH)		Yes
5	Cas shart	68-1503	Lift Lever	1	Yes
6	See chart above	68-0012	Roller (Main Slide)	2	Yes
7	above	68-0324	Lift Lever Pivot Pin	1	Yes
8		01-4512	Spirol Pin	1	Yes
10		68-0241	Lift Arm	1	Yes
10		68-1137	59- Lift Arm		Yes
9		68-0012	Roller (Main Slide)	1	Yes
	68-3580		Inner Chassis Assembly		Yes
11	68-3859	N/A	53- Inner Chassis Assembly <sup>3</sup>	1	Yes
12		01-1137	Screw #8-32 x 7/164	1	Yes
13		68-0918	Extension Rod <sup>4</sup>	1	Yes
14	See chart	68-0917	Auxillary Control Plate <sup>4</sup>	1	Yes
15	above	WD660T	Top Rod <sup>1,2</sup>	1	Yes
16		01-0696	Coiled Pin	1	Yes
17		68-4840	Latch Bolt Assembly	1	Yes
	68-3522		Top Case and Bracket Assembly STD		Yes
18	68-3523	N/A	Top Case and Bracket Assembly 1/4" Cladded	1	Yes
	68-3524		Top Case and Bracket Assembly 1/2" Cladded		Yes
10	N1/A	68-4389	Screw Pack(W)*	1	Yes
19	N/A	650	Top Strike Pack	1	Yes

1. Specify AFF

2. Specify Opening Height

3. Also used with 59-

4. Only when used w/ Aux Control



The warranty on SARGENT<sup>®</sup> products becomes void if the product is modified in any way, regardless of whether the modification causes or contributes to any alleged defect. If a SARGENT product is modified it may no longer meet industry certification and quality control standards applicable to the original product and is no longer a genuine SARGENT product.

19

12-53-NB-WD-	8606	8610	8613	8615
12-59-NB-WD-	8640	8643	8646	8673
12-NB-WD-	8674			

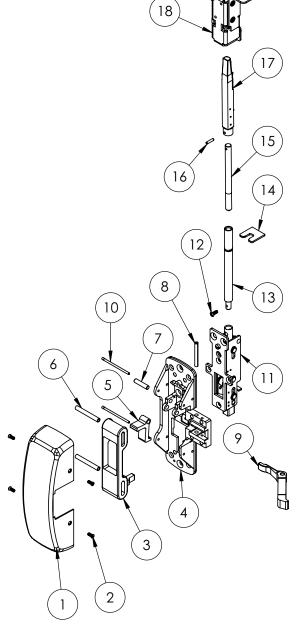
Function	Assembly No. Description		Sellable
	68-5068	LHRB Chassis Assembly	Yes
	68-5069	RHRB Chassis Assembly	Yes
12-53-NB-WD- 12-59-NB-WD-	68-5070	59- LHRB Chassis Assembly	Yes
12-59-NB-WD-	68-5071	59- RHRB Chassis Assembly	Yes
(All Functions)	WD691T	Top Rod and Bolt Kit	Yes
	WDA691T (4)	Top Rod and Bolt Kit with Aux Kit (Parts 12, 13, 14)	Yes

Item	Assy No.	Part No.	Description	Qty	Sellable	
1	N/A	68-0407	Chassis Cover*	1	Yes	
2		68-3905	Screw Pack (B)*	1	Yes	
3		68-0011	Main Slide	1	Yes	
3		68-1815	59- Main Slide		Yes	
4		68-1505	Chassis (LH)	1	Yes	
4		68-1506	Chassis (RH)		Yes	
5	Coochort	68-1503	Lift Lever	1	Yes	
6	See chart above	68-0112	Roller (Main Slide)	2	Yes	
7	above	68-0324	Lift Lever Pivot Pin	1	Yes	
8	]	01-4512	Spirol Pin	1	Yes	
9		68-0241	Lift Arm	1	Yes	
9		68-1137	59- Lift Arm			
10		68-0323	Chassis Pin	2	Yes	
	68-3580		12-Inner Chassis		Yes	
11	11 N/A		Ν/Δ	Assembly	1	103
		12-53- Inner Chassis	'	Yes		
	00 0000		Assembly <sup>3</sup>			
12	-	01-1137	Screw #8-32 x 7/16 <sup>4</sup>	1	Yes	
13	-	68-0918	Extension Rod <sup>4</sup>	1	Yes	
14	See chart	68-0917	Auxillary Control Plate <sup>4</sup>	1	Yes	
15	above	WD660T	Top Rod <sup>1,2</sup>	1	Yes	
16	-	01-0696	Coiled Pin	1	Yes	
17		68-4840	Latch Bolt Assembly	1	Yes	
	68-3522		Top Case and Bracket		Yes	
			Assembly STD	4		
18	18 68-3523	68-3523 N/A	Top Case and Bracket Assembly 1/4" Cladded	1	Yes	
	00.0501		Top Case and Bracket	1	X	
	68-3524		Assembly 1/2" Cladded		Yes	
	N/A	68-4389	Screw Pack(W)*	1	Yes	
		650	Top Strike Pack	1	Yes	

Specify AFF
 Specify Opening Height

3. Also used with 12-59-

4. Only when used w/ Aux Control



The warranty on SARGENT<sup>®</sup> products becomes void if the product is modified in any way, regardless of whether the modification causes or contributes to any alleged defect. If a SARGENT product is modified it may no longer meet industry certification and quality control standards applicable to the original product and is no longer a genuine SARGENT product.

Copyright ©2017-2018 Sargent Manufacturing Company, an ASSA ABLOY Group company. All rights reserved. Reproduction in whole or in part without the express written permission of Sargent Manufacturing Company is prohibited.



53-AD-	8606	8610	8613	8615
59-AD	8640	8643	8646	8673
AD-	8674			

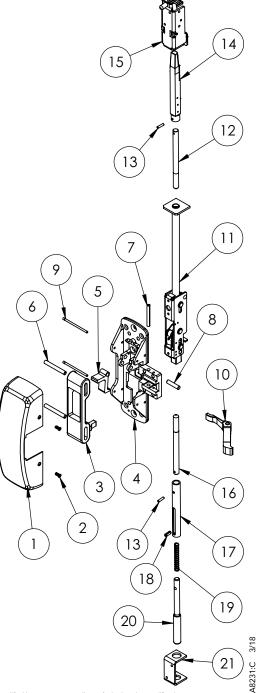
SARG	ENT®
ASSA AI	BLOY

Function	Assembly No.	Description	Sellable
	68-5068	LHRB Chassis Assembly	Yes
53-AD- 59-AD-	68-5069	RHRB Chassis Assembly	Yes
(All Functions)	68-5070	59- LHRB Chassis Assembly	Yes
(All Fullctions)	68-5071	59- RHRB Chassis Assembly	Yes

1 2 3 4 5 6	N/A See chart	68-0407 68-3905 68-0011 68-1815 68-1505 68-1506 68-1503	Chassis Cover* Screw Pack (B)* Main Slide 59- Main Slide Chassis (LH) Chassis (RH)	1 1 1	Yes Yes Yes Yes
3 4 5	See chart	68-0011 68-1815 68-1505 68-1506	Main Slide 59- Main Slide Chassis (LH)	1	Yes Yes
4		68-1815 68-1505 68-1506	59- Main Slide Chassis (LH)		Yes
4		68-1505 68-1506	Chassis (LH)		
5		68-1506	· · ·	1	Vaa
5			Chassis (BH)		Yes
		68-1503	01103313 (1111)	1	Yes
6		00-1000	Lift Lever	1	Yes
0		68-0012	Roller (Main Slide)	2	Yes
7	above	01-4512	Spirol Pin	1	Yes
8		68-0324	Lift Lever Pivot Pin	1	Yes
9	[	68-0323	Chassis Pin	2	Yes
10	Ī	68-0241	Lift Arm	1	Yes
10	ſ	68-1137	59- Lift Arm	'	Yes
	94-2008	N1/A	Inner Chassis Assembly	1	Yes
11  -	68-3854	N/A	53- Inner Chassis Assembly <sup>3</sup>	1	Yes
12		MD660T	Top Rod <sup>1,2</sup>	1	Yes
13	MD691T	01-0696	Coiled Pin	2	Yes
14	Ī	68-4840	Latch Bolt Assembly	1	Yes
	68-5374		Top Case Assembly STD		Yes
	68-5375		Top Case Assembly 1/4"		Yes
15		N/A	Cladded	1	
	68-5376		Top Case Assembly 1/2" Cladded		Yes
16		660B	Bottom Rod <sup>1,2</sup>	1	Yes
17		94-0039	Bolt Sleeve	1	Yes
18	691B	01-4389	Roll Pin	1	Yes
19	691B	97-0454	Spring (Bottom Bolt)	1	Yes
20	-	94-0038	Bottom Bolt	1	Yes
		68-0037	Bottom Case	1	Yes
21	N/A	68-4389	Screw Pack (W)*	1	Yes
	1.1//	640	Aluminum Door Strike Pack	1	Yes

Specify AFF
 Specify Opening Height

3. Also used with 59-



21

The warranty on SARGENT<sup>®</sup> products becomes void if the product is modified in any way, regardless of whether the modification causes or contributes to any alleged defect. If a SARGENT product is modified it may no longer meet industry certification and quality control standards applicable to the original product and is no longer a genuine SARGENT product.

ASSA ABLOY, the global leader in door opening solutions

53-NB-AD-	8606	8610	8613	8615
59-NB-AD-	8640	8643	8646	8673
NB-AD-	8674			

## SARGENT ASSA ABLOY

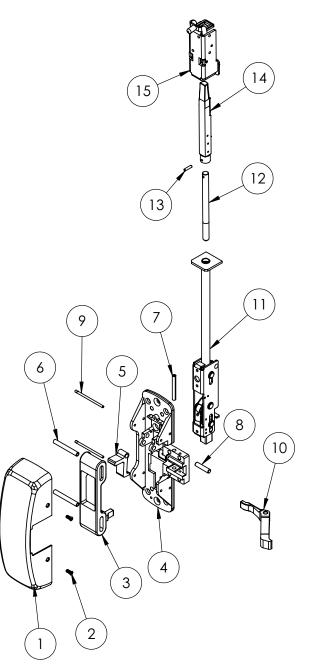
Function Assembly No.		Description	Sellable
53-NB-AD-	68-5068	LHRB Chassis Assembly	Yes
59-NB-AD-	68-5069	RHRB Chassis Assembly	Yes
AD-	68-5070	59- LHRB Chassis Assembly	Yes
(All Functions)	68-5071	59- RHRB Chassis Assembly	Yes

Item	Assy No.	Part No.	Description	Qty	Sellable	
1	N/A	68-0407	Chassis Cover*	1	Yes	
2	IN/A	68-3905	Screw Pack (B)*	1	Yes	
2	3	68-0011	Main Slide	1	Yes	
3		68-1815	59- Main Slide	I	Yes	
4		68-1505	Chassis (LH)	1	Yes	
4		68-1506	Chassis (RH)	I	Yes	
5	See chart	68-1503	Lift Lever	1	Yes	
6	above	68-0012	Roller (Main Slide)	2	Yes	
7	above	01-4512	Spirol Pin	1	Yes	
8	1	68-0241	Lift Arm	1	Yes	
9	]	68-0323	Chassis Pin	2	Yes	
10		68-0241	Lift Arm	1	Yes	
10		68-1137	59- Lift Arm	I	Yes	
	94-2008		Inner Chassis Assembly		Yes	
11	68-3854	1 68-3854	N/A	53- Inner Chassis	1	Yes
12		MD660T	Assembly <sup>3</sup> Top Rod <sup>1,2</sup>	1	Yes	
13	MD691T	01-0696	Coiled Pin	1	Yes	
13	MD0311	68-4840	Latch Bolt Assembly	1	Yes	
14	68-5374	00-4040	Top Case Assembly STD	- 1	Yes	
15	68-5375 68-5376	N/A	Top Case Assembly 1/4" Cladded	1	Yes	
			Top Case Assembly 1/2" Cladded		Yes	
		68-4389	Screw Pack(W)*	1	Yes	
	N/A	639	Aluminum Door Strike Pack	1	Yes	

\*Specify Finish 1. Specify AFF

2. Specify Opening Height

3. Also used with 59-



A8231:C 3/18

22

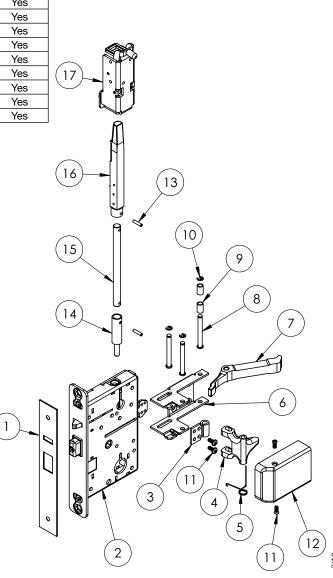
The warranty on SARGENT<sup>®</sup> products becomes void if the product is modified in any way, regardless of whether the modification causes or contributes to any alleged defect. If a SARGENT product is modified it may no longer meet industry certification and quality control standards applicable to the original product and is no longer a genuine SARGENT product.

12-LP	8606	8610	8613	8615
LP	8640	8643	8646	8673
12-LS	8674			
LS				

Item	Assy No.	Part No.	Description	Qty	Sellable
1	N/A	68-1186	Active Outside Front <sup>1</sup>	1	Yes
2	68-4239	N/A	Active Mortise Case	1	Yes
3		68-1327	Link Connect (Pull Lever)	1	Yes
4		68-1309	Pull Lever Low Profile	1	Yes
5		68-1332	Torsion Spring (Pull Lever)	1	Yes
6	68-4264	68-1313	Pivot Pin	3	Yes
7	00-4204	68-0241	Lift Arm	1	Yes
8		68-1310	Pivot Bracket	1	Yes
9		01-4509	Retaining Ring	3	Yes
10		68-1311	Lift Arm Spacer	2	Yes
11	N/A	68-4373	Screw Pack (LP)	1	Yes
12		68-1317	Chassis Cover (LP)*	1	Yes
13		01-0696	Coiled Pin	2	Yes
14	692L	68-1339	Connecting Tube	1	Yes
15	092L	661L	Top Rod (LP)	1	Yes
16		68-4840	Latch Bolt Assembly	1	Yes
	68-5374		Top Case Assembly STD		Yes
17	68-5375	N/A	Top Case Assembly 1/4" Panel	1	Yes
	68-5376	]	Top Case Assembly 1/2" Panel		Yes
		68-4389	Screw Pack	1	Yes
	N/A	650	Strike Pack	1	Yes
		77-0883	A.S.A. Strike (Curved Lip)*2	1	Yes

1. Only available in 32D finish

2. LS function only



SARGENT

ASSA ABLOY

A8231:C 3/18

23

The warranty on SARGENT<sup>®</sup> products becomes void if the product is modified in any way, regardless of whether the modification causes or contributes to any alleged defect. If a SARGENT product is modified it may no longer meet industry certification and quality control standards applicable to the original product and is no longer a genuine SARGENT product.

ASSA ABLOY, the global leader in door opening solutions

12-LP	8606	8610	8613	8615
LP	8640	8643	8646	8673
12-LS	8674			
LS				

Item	Part No.	Description	Qty	Sellable
1	68-1188	Active Inside Front	1	No
2	68-1167	Active Latchbolt	1	Yes
3	68-1166	Activation Bolt	1	Yes
4	01-4402	#8-32x7/16" Flat PH U/C MS	7	Yes
5	68-1338	Mortise Cap	1	No
6	68-1476	Outside Hub (LP)	1	Yes
7	68-1291	Slide	1	No
8	68-1330	Bushing (LP)	2	Yes
9	68-1168	Active Case Pivot	1	Yes
10	68-1172	Retractor	1	Yes
11	68-1293	Fire Stop	1	Yes
12	68-1220	Active Bolt Guide	1	Yes
13	82-0294	Post (Screw and Case)	8	No
14	68-1337	Mortise Case	1	No
15	68-1253	Spring (Top Mount)	1	Yes
16	68-1265	Spring (Active Lever)	1	Yes
17	68-1333	Active Lever	1	Yes
18	68-1198	Torsion Spring (Retractor)	1	Yes
19	68-1246	Top Pusher Guide	1	Yes
20	68-1328	Link Latchbolt Tail	1	No
21	68-1334	Latchbolt Extension/Slide	1	No
22	68-1292	Upper Guard	1	Yes
23	68-1336	Top Mount	1	Yes
24	01-0424	Rivet	2	No

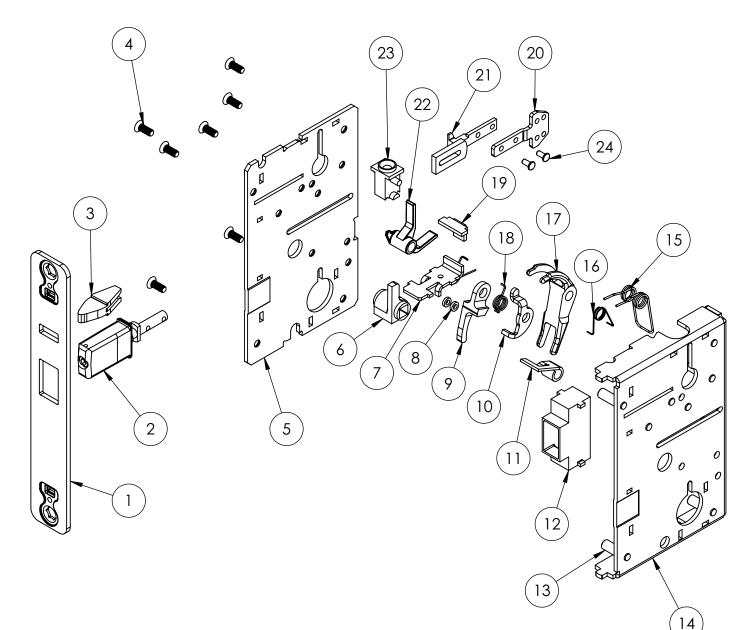
The warranty on SARGENT® products becomes void if the product is modified in any way, regardless of whether the modification causes or contributes to any alleged defect. If a SARGENT product is modified it may no longer meet industry certification and quality control standards applicable to the original product and is no longer a genuine SARGENT product.

Copyright ©2017-2018 Sargent Manufacturing Company, an ASSA ABLOY Group company. All rights reserved. Reproduction in whole or in part without the express written permission of Sargent Manufacturing Company is prohibited.



12-LP	8606	8610	8613	8615
LP	8640	8643	8646	8673
12-LS	8674			
LS				





The warranty on SARGENT<sup>®</sup> products becomes void if the product is modified in any way, regardless of whether the modification causes or contributes to any alleged defect. If a SARGENT product is modified it may no longer meet industry certification and quality control standards applicable to the original product and is no longer a genuine SARGENT product.

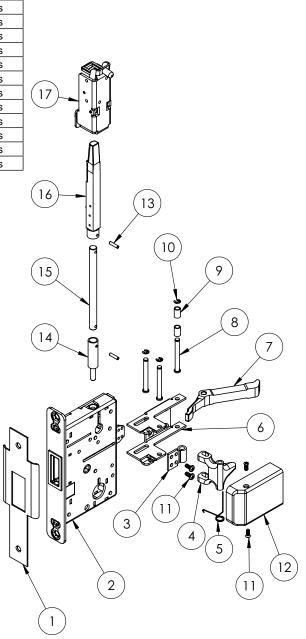
Copyright ©2017-2018 Sargent Manufacturing Company, an ASSA ABLOY Group company. All rights reserved. Reproduction in whole or in part without the express written permission of Sargent Manufacturing Company is prohibited.

12-LR	8606	8610	8613	8615
LR	8640	8643	8646	8673
	8674			

SARGENT
ASSA ABLOY

Item	Assy No.	Part No.	Description	Qty	Sellable
1	N/A	68-1183	Inactive Outside Front <sup>1</sup>	1	Yes
2	68-4238	N/A	Inactive Mortise Case	1	Yes
3		68-1327	Link Connect (Pull Lever)	1	Yes
4		68-1309	Pull Lever Low Profile	1	Yes
5		68-1332	Torsion Spring (Pull Lever)	1	Yes
6	68-4264	68-1313	Pivot Pin	3	Yes
7	00-4204	68-0241	Lift Arm	1	Yes
8		68-1310	Pivot Bracket	1	Yes
9		01-4509	Retaining Ring	3	Yes
10		68-1311	Lift Arm Spacer	2	Yes
11	N/A	68-1317	Chassis Cover (LP)*	1	Yes
12	IN/A	68-4373	Screw Pack (LP)	1	Yes
13		01-0696	Coiled Pin	2	Yes
14	692L	68-1339	Connecting Tube	1	Yes
15	092L	661L	Top Rod (LP)	1	Yes
16		68-4840	Latch Bolt Assembly	1	Yes
	68-5374		Top Case Assembly STD		Yes
17	68-5375	N/A	Top Case Assembly 1/4" Panel	1	Yes
	68-5376		Top Case Assembly 1/2" Panel		Yes
	N/A	68-4389	Screw Pack	1	Yes
	IN/A	650	Strike Pack	1	Yes

1. Only available in 32D finish



The warranty on SARGENT<sup>®</sup> products becomes void if the product is modified in any way, regardless of whether the modification causes or contributes to any alleged defect. If a SARGENT product is modified it may no longer meet industry certification and quality control standards applicable to the original product and is no longer a genuine SARGENT product.

Copyright ©2017-2018 Sargent Manufacturing Company, an ASSA ABLOY Group company. All rights reserved. Reproduction in whole or in part without the express written permission of Sargent Manufacturing Company is prohibited.

12-LR	8606	8610	8613	8615
LR	8640	8643	8646	8673
	8674			

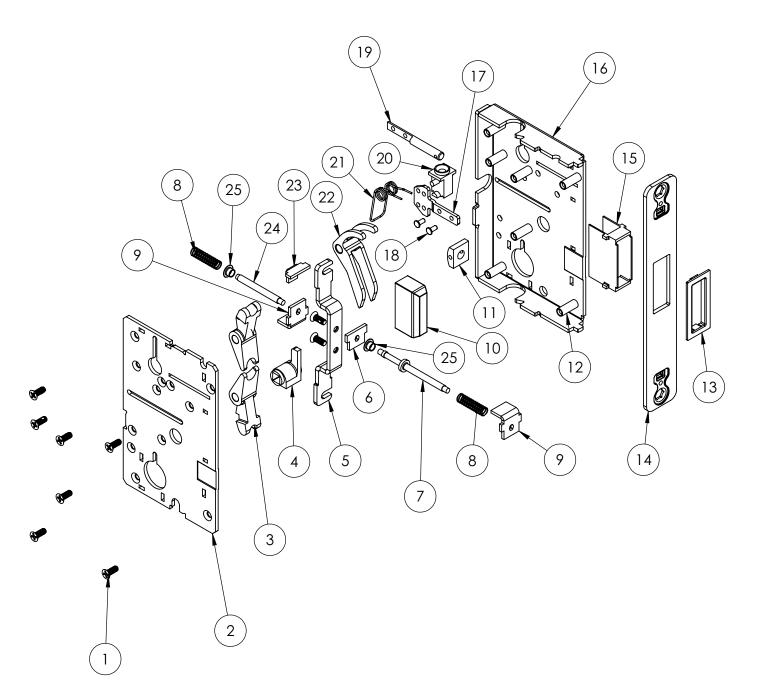
SARGEN	8
ASSA ABLO	<b>YC</b>

Item	Part No.	Description	Qty	Sellable
1	01-4402	#8-32x7/16" Flat PH U/C MS	9	Yes
2	68-1338	Mortise Cap	1	No
3	68-1164	Pusher Lever	2	Yes
4	68-1476	Outside Hub (LP)	1	Yes
5	68-1174	Pusher Slide	1	Yes
6	68-1176	Pusher Rod Guide	1	No
7	68-1177	Pusher Rod	1	No
8	99-0057	GD Bolt Spring	2	Yes
9	68-1491	Rod Guide Stop	2	No
10	68-1163	Pusher Bolt	1	Yes
11	68-1329	Inactive Latchbolt Actuator	1	No
12	82-0294	Post (Screw and Case)	7	No
13	68-1531	Inactive Bolt Guide	1	Yes
14	68-1187	Inactive Inside Front		No
15	68-1222	Inactive Bolt Guide		Yes
16	68-1337	Mortise Case	1	No
17	68-1328	Link Latchbolt Tail	1	No
18	01-0424	Rivet	2	No
19	68-1335	Inactive Latchbolt Tail	1	No
20	68-1336	Top Mount	1	Yes
21	68-1253	Spring (Top Mount)	1	Yes
22	68-1405	Inactive Lever	1	Yes
23	68-1246	Top Pusher Guide	1	Yes
24	68-1251	Pusher Rod	1	No
25	99-0072	GD Bolt Eyelet	2	Yes

The warranty on SARGENT® products becomes void if the product is modified in any way, regardless of whether the modification causes or contributes to any alleged defect. If a SARGENT product is modified it may no longer meet industry certification and quality control standards applicable to the original product and is no longer a genuine SARGENT product.

12-LR	8606	8610	8613	8615
LR	8640	8643	8646	8673
	8674			





28

The warranty on SARGENT<sup>®</sup> products becomes void if the product is modified in any way, regardless of whether the modification causes or contributes to any alleged defect. If a SARGENT product is modified it may no longer meet industry certification and quality control standards applicable to the original product and is no longer a genuine SARGENT product.

SARGENT
ASSA ABLOY

Function	Assembly No.	Description	Sellable
00.40	68-2201 (LHRB)		Yes
06, 13	68-2202 (RHRB)	Chassis Assembly	Yes

Item	Assy No.	Part No.	Description	Qty	Sellable
1	N/A	68-0405	Chassis Cover*	1	Yes
2	N/A	97-2563	Auxillary Screw Pack*	1	Yes
3		68-0327	Main Slide	1	Yes
4		68-1090	Lift Lever	1	Yes
5		97-0050	Knob Return Spring	1	Yes
6		01-0749	Groove Pin	1	No
7		68-2413	Chassis and Slide Assembly, LHRB	1	No
		68-2414	Chassis and Slide Assembly, RHRB		No
8		68-0323	Chassis Pin	2	Yes
9	68-2201(LHRB)	68-0241	Lift Arm	1	Yes
10	68-2202(RHRB)	97-0043	Knob Hub Retainer	1	Yes
11		68-0367	Knob Hub Cover	2	Yes
12		01-3384	8-32x7/16 PH FH MS	2	Yes
13		01-0930	Countersunk Lock Washer	2	Yes
14		97-0042	Knob Hub	1	Yes
15		01-4512	Spirol Pin	1	Yes
16		68-0324	Lift Lever Pivot Pin	1	Yes
17		97-0049	Top Rod Adjustment Pin	1	Yes
18	N/A	97-0048	Bottom Rod Adjustment Pin	1	Yes
19		68-5991	Mounting Screw Pack	1	Yes

\*Specify Finish

A8231:C 3/18



(0

Ø,

a

**a** 

Copyright ©2017-2018 Sargent Manufacturing Company, an ASSA ABLOY Group company. All rights reserved. Reproduction in whole or in part without the express written permission of Sargent Manufacturing Company is prohibited.

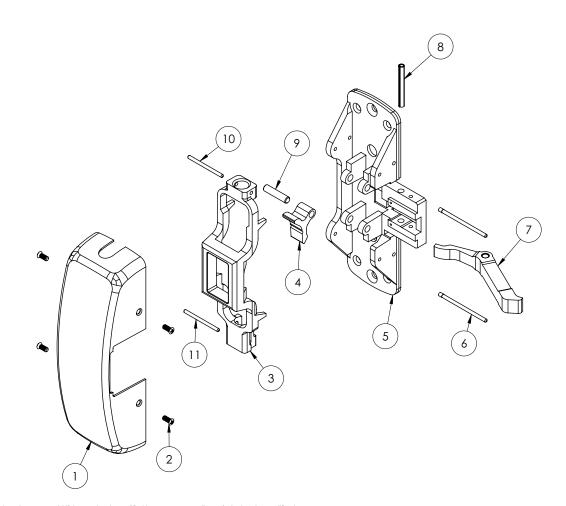
S 

STD	8710	8740
12-		
HC-		
12-HC-	-	

SARGENT	
ASSA ABLOY	I

Function	Assembly No.	Description	Sellable
10.40	68-2163 (LHRB)	Chassis Assembly	Yes
10, 40	68-2164 (RHRB)	Chassis Assembly	Yes

Item	Assy No.	Part No.	Description	Qty	Sellable
1	N/A	68-0405	Chassis Cover*	1	Yes
2	IN/A	68-2113	Screw Pack*	1	Yes
3		68-0327	Main Slide	1	Yes
4		68-1090	Lift Lever	1	Yes
5		68-0326	Chassis	1	Yes
6	68-2163(LHRB) 68-2164(RHRB)	68-0323	Chassis Pin	2	Yes
7		68-0241	Lift Arm	1	Yes
8		01-4512	Spirol Pin	1	Yes
9		68-0324	Lift Lever Pivot Pin	1	Yes
10		97-0049	Top Rod Adjustment Pin	1	Yes
11	N/A	97-0048	Bottom Rod Adjustment Pin	1	Yes
12		68-5991	Mounting Screw Pack	1	Yes

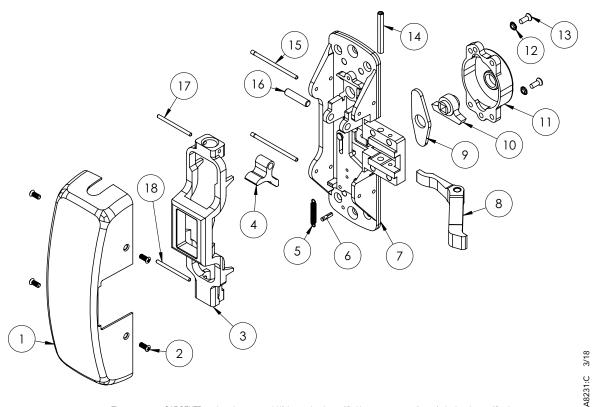


Copyright ©2017-2018 Sargent Manufacturing Company, an ASSA ABLOY Group company. All rights reserved. Reproduction in whole or in part without the express written permission of Sargent Manufacturing Company is prohibited.



Function	Assembly No.	Description	Sellable	
15 40 40 70 74	68-2207 (LHRB)	Observice Asservable	Yes	
15, 43, 46, 73, 74	68-2208 (RHRB)	Chassis Assembly	Yes	

Item	Assy No.	Part No.	Description	Qty	Sellable
1	N1/A	68-0405	Chassis Cover*	1	Yes
2	N/A	97-2563	Cover Screw Pack*	1	Yes
3		68-0327	Main Slide	1	Yes
4		68-1090	Lift Lever	1	Yes
5		97-0050	Knob Return Spring	1	Yes
6		01-0749	Groove Pin	1	No
7		68-2413	Chassis and Slide Assembly, LHRB	1	No
1		68-2414	Chassis and Slide Assembly, RHRB		No
8		68-1137	Lift Arm	1	Yes
9	68-2207(LHRB) 68-2208(RHRB)	97-0043	Knob Hub Retainer	1	Yes
10	00-2200(NAND)	97-0042	Knob Hub	1	Yes
11		68-0367	Knob Hub Cover	2	Yes
12		01-0930	Countersunk Lock Washer	2	Yes
13		01-3384	8-32x7/16 PH FH MS	2	Yes
14		01-4512	Spirol Pin	1	Yes
15		68-0323	Chassis Pin	2	Yes
16		68-0324	Lift Lever Pivot Pin	1	Yes
17		97-0049	Top Rod Adjustment Pin	1	Yes
18	N/A	97-0048	Bottom Rod Adjustment Pin	1	Yes
19		68-5991	Mounting Screw Pack	1	Yes

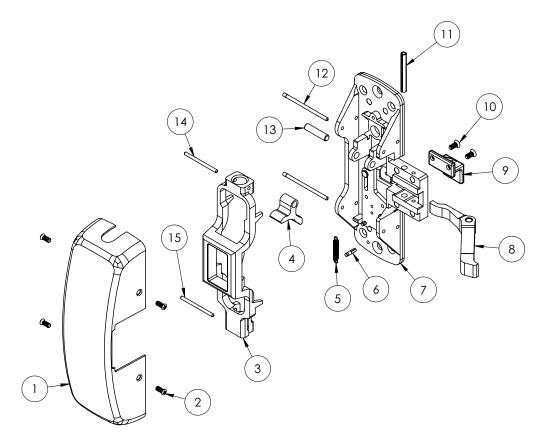


The warranty on SARGENT® products becomes void if the product is modified in any way, regardless of whether the modification causes or contributes to any alleged defect. If a SARGENT product is modified it may no longer meet industry certification and quality control standards applicable to the original product and is no longer a genuine SARGENT product.

SARGENT
ASSA ABLOY

Function	Assembly No.	Description	Sellable
28	68-2210 (LHRB)	Chassis Assembly	Yes
	68-2211 (RHRB)	Chassis Assembly	Yes

Item	Assy No.	Part No.	Description	Qty	Sellable
1	N/A	68-0405	Chassis Cover*	1	Yes
2	IN/A	68-2113	Screw Pack*	1	Yes
3		68-0327	Main Slide	1	Yes
4		68-1090	Lift Lever	1	Yes
5		97-0050	Knob Return Spring	1	Yes
6		01-0749	Groove Pin	1	No
7		68-2415	Chassis and Slide Assembly, LHRB	4	No
	68-2210(LHRB)	68-2416	Chassis and Slide Assembly, RHRB		No
8	68-2211(RHRB)	68-0241	Lift Arm	1	Yes
9		97-0089	Thumb Piece Lever	1	Yes
10		01-1146	8-32x3/8 PH FH U'CUT Screw	2	Yes
11		01-4512	Spirol Pin	1	Yes
12		68-0323	Chassis Pin	2	Yes
13		68-0324	Lift Lever Pivot Pin	1	Yes
14		97-0049	Top Rod Adjustment Pin	1	Yes
15	N/A	97-0048	Bottom Rod Adjustment Pin	1	Yes
16		68-5991	Mounting Screw Pack	1	Yes



A8231:C 3/18

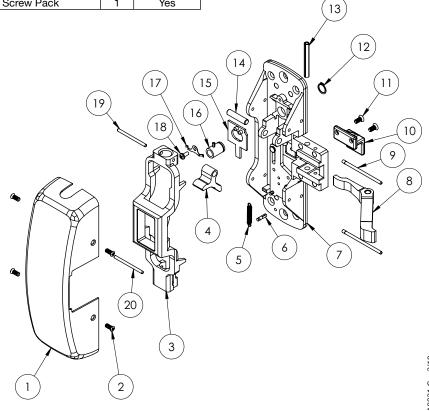
32

The warranty on SARGENT® products becomes void if the product is modified in any way, regardless of whether the modification causes or contributes to any alleged defect. If a SARGENT product is modified it may no longer meet industry certification and quality control standards applicable to the original product and is no longer a genuine SARGENT product.

## SARGENT ASSA ABLOY

Function		Assembly	No.	Description	Sella	able
	62, 63	68-2204 (LHRB)		Chassis Assembly	Yes	
02,03		68-2205 (RH	HRB)	Chassis Assembly	Ye	es
		1				
Item	Assy No.	Part No.		Description	Qty	Sellable
1	N/A	68-0405	Chassis Cover*		1	Yes
2		68-2113		Screw Pack*	1	Yes
3		68-0327		Main Slide	1	Yes
4		68-1090		Lift Lever	1	Yes
5		97-0050		Knob Return Spring	1	Yes
6		01-0749		Groove Pin	1	No
7		68-2415	Chas	sis and Slide Assembly, LHRB	4	No
1		68-2416	Chas	sis and Slide Assembly, RHRB	1	No
8		68-0241	Lift Arm		1	Yes
9		68-0323		Chassis Pin	2	Yes
10		97-0089	Thumb Piece Lever		1	Yes
11	68-2204(LHRB)	01-1146	8-3	32x3/8 PH FH U'CUT Screw	2	Yes
12	68-2205(RHRB)	01-0005		Retaining Ring	1	Yes
13		01-4512		Spirol Pin	1	Yes
14		68-0324		Lift Lever Pivot Pin	1	Yes
45	1	68-2198	Lo	cking Slide Assembly, LHRB		Yes
15		68-2199	Lo	cking Slide Assembly, RHRB	1	Yes
16		97-2048	Cyl	inder Hub and Pin Assembly	1	Yes
47	1	68-0368	Ĺ	ocking Slide Spring, LHRB		Yes
17		97-0006		ocking Slide Spring, RHRB	1	Yes
18	1	01-1190	6-	32x5/16 PH PNHD Self Tap	1	Yes
19		97-0049		Top Rod Adjustment Pin	1	Yes
20	N/A	97-0048	В	ottom Rod Adjustment Pin	1	Yes
21	1	68-5991		Mounting Screw Pack	1	Yes

\*Specify Finish



A8231:C 3/18

33

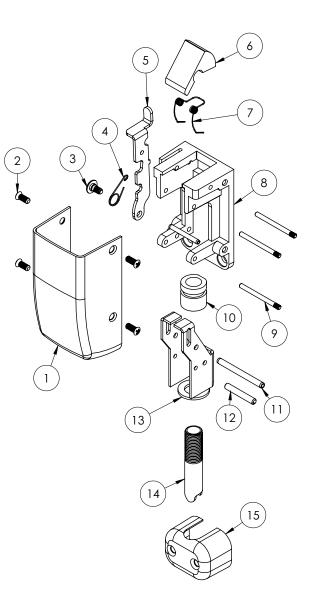
The warranty on SARGENT<sup>®</sup> products becomes void if the product is modified in any way, regardless of whether the modification causes or contributes to any alleged defect. If a SARGENT product is modified it may no longer meet industry certification and quality control standards applicable to the original product and is no longer a genuine SARGENT product.

STD	8706	8710	8713	8715
	8728	8740	8743	8746
	8762	8763	8773	8774

SARGENT
ASSA ABLOY

Function	Assembly No.	Description	Sellable	
(All Functions)	97-2434		Yes	
	Manufactured Before 11/11/2002	Top Case	res	
	68-4557	Assembly	Vaa	
	Manufactured After 11/11/2002		Yes	

Item	Assy No.	Part No.	Description	Qty	Sellable
1	N/A	97-0018	Top Cover*	1	Yes
2	68-3905 Screw Pack (B)*		1	Yes	
3		97-0065	Latch Release Lever Pin	1	Yes
4	]	97-0579 Spring, Torsion		1	Yes
5		68-1155	Latch Retracting Lever	1	Yes
6	]	97-0296	Latch Bolt	1	Yes
7	97-2434	97-0300	L.B. Spring	1	Yes
8		97-0299	Chassis	1	Yes
9	]	97-0294	Pivot Pin	3	Yes
11	]	01-0461	Spirol Pin	1	Yes
12		01-0002	Roll Pin	1	Yes
3		97-0065	Latch Release Lever Pin	1	Yes
4	]	97-0579	Spring, Torsion	1	Yes
5		68-1155	Latch Retracting Lever	1	Yes
6	]	97-0296	Latch Bolt	1	Yes
7		97-0300	L.B. Spring	1	Yes
8	68-4557	97-0299	Chassis	1	Yes
9	]	97-0294	Pivot Pin	1	Yes
10		68-1455	Top Rod Adjuster	1	Yes
11	]	01-0461	Spirol Pin	1	Yes
12	]	01-0002	Roll Pin	1	Yes
13		97-0298	Top Slide	1	Yes
14		670T	Top Rod	1	Yes
15	N/A	97-0020	Rod Guide*	1	Yes
16		646	Strike Pack	1	Yes



The warranty on SARGENT<sup>®</sup> products becomes void if the product is modified in any way, regardless of whether the modification causes or contributes to any alleged defect. If a SARGENT product is modified it may no longer meet industry certification and quality control standards applicable to the original product and is no longer a genuine SARGENT product.



STD	8706	8710	8713	8715
	8728	8740	8743	8746
	8762	8763	8773	8774

624

SARGENT
ASSA ABLOY

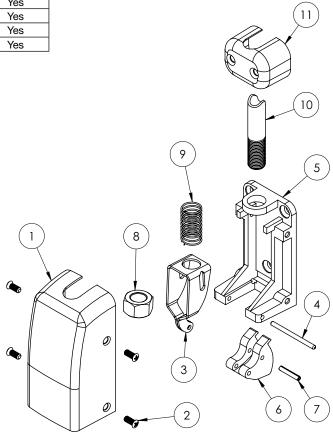
Fur	nction		Assembly No.		Descri	ption	Sellable
	(nationa)	97-2038 (I	97-2038 (Manufactured Before 11/11/2002)		Bottom Case Assembly		Yes
	unctions)	68-4549	(Manufactured After 11/11/2002	!)	Bottom Case	Assembly	Yes
Item	Assy No.	Part No.	Description	Qty	Sellable		
1	N1/A	97-0018	Bottom Cover*	1	Yes		
2	N/A	68-3905	Screw Pack (B)*	1	Yes		
3		97-0035	Retractor	1	Yes		
4		97-0084	Adjustment Pin, Bottom Rod	1	Yes		
5	97-2038	97-0025	Bottom Chassis	1	Yes		
6		97-0053	Bottom Latch Bolt	1	Yes		
7		01-0697	Spirol Pin	1	Yes		
3		97-0035	Retractor	1	Yes		
4		97-0084	Adjustment Pin, Bottom Rod	1	Yes		
5	68-4549	97-0025	Bottom Chassis	1	Yes		
6	00-4549	97-0053	Bottom Latch Bolt	1	Yes		
7		01-0697	Spirol Pin	1	Yes		
8		97-0572	Rod Adjustment Nut	1	Yes		
9		97-0101	Spring, Compression	1	Yes		
10	N/A	670B	Bottom Rod	1	Yes		
11		97-0020	Rod Guide*	1	Yes		

Bottom Strike Pack

1

\*Specify Finish

12



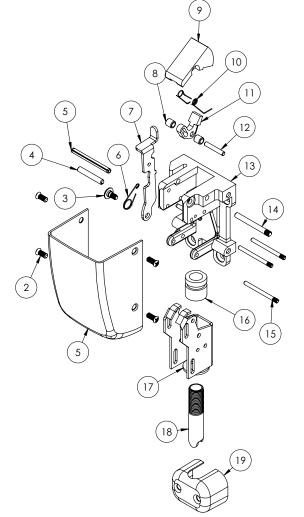
35

The warranty on SARGENT<sup>®</sup> products becomes void if the product is modified in any way, regardless of whether the modification causes or contributes to any alleged defect. If a SARGENT product is modified it may no longer meet industry certification and quality control standards applicable to the original product and is no longer a genuine SARGENT product.

12-	8706	8710	8713	8715
	8728	8740	8743	8746
	8762	8763	8773	8774

Function Assembly No.		Description	Sellable
(All Functions)	97-2693		Yes
	Manufactured Before 11/11/2002	Top Case Assembly	
	68-4559		Yes
	Manufactured After 11/11/2002		

Item	Assy No.	Part No.	Description	Qty	Sellable
1		97-0018	Top Cover*	1	Yes
2	N/A	68-3905	Screw Pack (B)*	1	Yes
3		97-0065	Latch Release Lever Pin	1	Yes
4		01-0002	Roll Pin	1	Yes
5		01-0461	Spirol Pin	1	Yes
6		97-0579	Spring, Torsion	1	Yes
7		97-0399	Latch Retracting Lever	1	Yes
8		97-0391	Sleeve	2	Yes
9	68-4559	97-0398	Latch Bolt	1	Yes
10		97-0400	Top Case Spring	1	Yes
11		97-0405	Guard Lever	1	Yes
12		97-0393	Pivot Pin	1	Yes
13		97-0402	Top Chassis	1	Yes
14		97-0394 Latch Bolt Pivot Pin		1	Yes
15		97-0294	Pivot Pin	3	Yes
16		68-1455	Top Rod Adjuster	1	Yes
17		97-0397	Slide	1	Yes
3		97-0065	Latch Release Lever Pin	1	Yes
5		01-0461	Spirol Pin	1	Yes
6	97-2963	97-0579	Spring, Torsion	1	Yes
7		97-0399	Latch Retracting Lever	1	Yes
8		97-0391	Sleeve	2	No
9		97-0398	Latch Bolt	1	Yes
10		97-0400	Top Case Spring	1	No
11		97-0405	Guard Lever	1	No
12		97-0393	Pivot Pin	1	No
13		97-0402	Top Chassis	1	Yes
14		97-0394	Latch Bolt Pivot Pin	1	Yes
15		97-0294	Pivot Pin	3	Yes
17		97-0397	Slide	1	Yes
18		670T	Top Rod	1	Yes
19	N/A	97-0020	Rod Guide*	1	Yes
20		646	Strike Pack	1	Yes



The warranty on SARGENT® products becomes void if the product is modified in any way, regardless of whether the modification causes or contributes to any alleged defect. If a SARGENT product is modified it may no longer meet industry certification and quality control standards applicable to the original product and is no longer a genuine SARGENT product.

Copyright ©2017-2018 Sargent Manufacturing Company, an ASSA ABLOY Group company. All rights reserved. Reproduction in whole or in part without the express written permission of Sargent Manufacturing Company is prohibited.

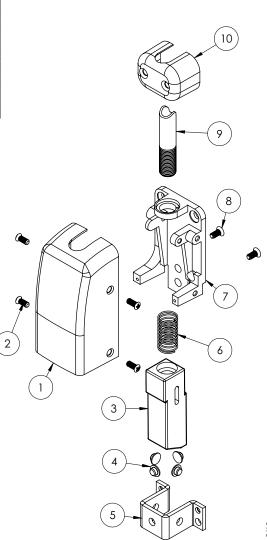


FM, 12-FM	12-	8706	8710	8713	8715
12-HC	12-HC4	8728	8740	8743	8746
HC	HC4	8762	8763	8773	8774



Function	Function Assembly No. Description		Sellable
	97-2002	Bottom Case Assembly	Yes
(All Functions)	01 2002	Manufactured Before 11/11/2002	
	68-4558	Bottom Case Assembly	
	00-4000	Manufactured After 11/11/2002	Yes

Item	Assy No.	Part No.	Description	Qty	Sellable
1	N1/A	97-0018	Bottom Cover*	1	Yes
2	N/A	68-3905	Screw Pack (B)*	1	Yes
3		97-0076	Bottom Bolt	1	Yes
4	]	97-0305	Nylon Insert	4	Yes
5	97-2002	97-0270	Reinforcement	1	Yes
6	97-2002	97-0101	Spring, Compression	1	Yes
7	]	97-0080	Chassis	1	Yes
8		01-4404	CR-FH #6 Head 8-32 Screw	2	Yes
3		68-1454	Bottom Bolt	1	Yes
4		97-0305	Nylon Insert	4	Yes
5	68-4558	97-0270	Reinforcement	1	Yes
6	00-4556	97-0101	Spring, Compression	1	Yes
7		97-0080	Chassis	1	Yes
8		01-4404	CR-FH #6 Head 8-32 Screw	2	Yes
9		670B	Bottom Rod	1	Yes
10	N/A	97-0020	Rod Guide*	1	Yes
11	IN/A	655	Flat Strike Pack (STD, HC)	1	Yes
11		653	Bottom Strike Pack (FM)	1	Yes



A8231:C 3/18

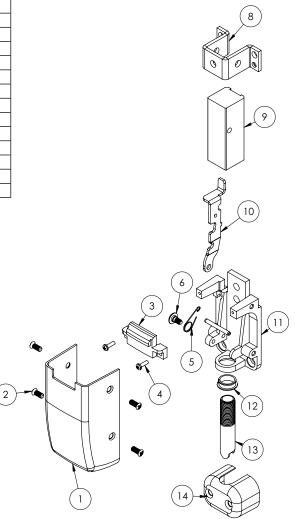
The warranty on SARGENT<sup>®</sup> products becomes void if the product is modified in any way, regardless of whether the modification causes or contributes to any alleged defect. If a SARGENT product is modified it may no longer meet industry certification and quality control standards applicable to the original product and is no longer a genuine SARGENT product.

ASSA ABLOY, the global leader in door opening solutions

12-(FM, HC, HC4)	8706	8710	8713	8715
(FM, HC, HC4)	8728	8740	8743	8746
	8762	8763	8773	8774

Function	Assembly No.	Description	Sellable
	97-2003	Top Case Assembly	Yes
(All Functions)	97-2003	Manufactured Before 11/11/2002	165
	60 4561	Top Case Assembly	
	68-4561 Manufactured After 11/11/2002		Yes

Item	Assy No.	Part No.	Description	Qty	Sellable
1	N/A	97-0084	Top Cover*	1	Yes
2	68-3905 Screw Pack (B)*		1	Yes	
3	-	97-0079	Top Case Filler	1	Yes
4		01-1490	#4-40 x 3/8 PH Pan MS	2	Yes
5		97-0579	Spring, Torsion	1	Yes
6		97-0065	Pin, Latch Release Lever	1	Yes
7	97-2003	01-0695	Spirol Pin	1	Yes
8	97-2003	97-0270	Top Reinforcement	1	Yes
9		97-2046	Top Slide Assembly	1	Yes
10		68-1155	Latch Release Lever	1	Yes
11		97-0080	Chassis	1	Yes
12		01-0476	Snap-In Nyliner	1	Yes
3		97-0079	Top Case Filler	1	Yes
4		01-1490	#4-40 x 3/8 PH Pan MS	2	Yes
5		97-0579	Spring, Torsion	1	Yes
6		97-0065	Pin, Latch Release Lever	1	Yes
7	00 4501	01-0695	Spirol Pin	1	Yes
8	68-4561	97-0761	Top Reinforcement	1	Yes
9		68-4560	Top Slide Assembly	1	Yes
10		68-1665	Latch Release Lever	1	Yes
11		97-0080	Chassis	1	Yes
12		01-0476	Snap-In Nyliner	1	Yes
13		670T	Top Rod	1	Yes
14	N/A	97-0020	Rod Guide*	1	Yes
15		659	Strike Pack	1	Yes



The warranty on SARGENT® products becomes void if the product is modified in any way, regardless of whether the modification causes or contributes to any alleged defect. If a SARGENT product is modified it may no longer meet industry certification and quality control standards applicable to the original product and is no longer a genuine SARGENT product.

Copyright ©2017-2018 Sargent Manufacturing Company, an ASSA ABLOY Group company. All rights reserved. Reproduction in whole or in part without the express written permission of Sargent Manufacturing Company is prohibited.

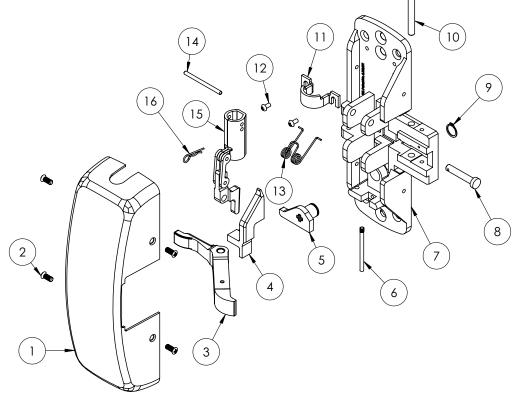


12-NB	8706	8710	8713
NB	8715	8740	8743
	8746	8773	8774



Function	Assembly No.	Description	Sellable
(All Functions)	68-4568 (LHRB)	Chassis Assembly	Yes
	68-4569 (RHRB)	Chassis Assembly	Yes

Item	Assy No.	Part No.	Description	Qty	Sellable
1	NI/A	68-0405	Chassis Cover*	1	Yes
2	N/A	68-3905	Screw Pack (B)*	1	Yes
3		68-1137	Lift Arm	1	Yes
4		68-1170	Outside Actuator, LH	1	Yes
4		68-1171	Outside Actuator, RH		Yes
5		68-1208	ET Cam, LH	1	Yes
5		68-1209	ET Cam, RH		Yes
6		68-1184	Guide Pin	1	Yes
7		68-1205	Chassis, LH	1	Yes
1		68-1206	Chassis, RH		Yes
8	68-4568(LHRB)	68-1191	Link Pin	1	Yes
9	68-4569(RHRB)	01-0005	Retaining Ring	1	Yes
10		68-0239	Pivot Pin	1	Yes
11		68-1180	Tube Support	1	Yes
12		01-3595	Machine Screw	2	Yes
13		68-1193	Spring, Upper Link	1	Yes
14		97-0048	Rod Adjustment Pin	1	Yes
15		68-4270	Upper Link Assembly, LHRB	4	Yes
15	15		Upper Link Assembly, RHRB		Yes
16		68-1210	Hair Pin	1	Yes
17	N/A	68-5991	Mounting Screw Pack	1	Yes



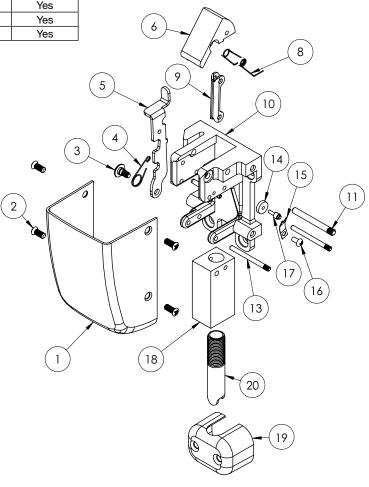
The warranty on SARGENT<sup>®</sup> products becomes void if the product is modified in any way, regardless of whether the modification causes or contributes to any alleged defect. If a SARGENT product is modified it may no longer meet industry certification and quality control standards applicable to the original product and is no longer a genuine SARGENT product.

Copyright ©2017-2018 Sargent Manufacturing Company, an ASSA ABLOY Group company. All rights reserved. Reproduction in whole or in part without the express written permission of Sargent Manufacturing Company is prohibited.

12-NB	8706	8710	8713
NB	8715	8740	8743
	8746	8773	8774

SARGENT
ASSA ABLOY

Func	tion	A	ssembly No	o.	Description		Sellable
(All Fun	ctions)		68-3933		Top Case Assemb	ly	Yes
Item	Assy	No.	Part No.		Description	Qty	Sellable
1	N/A	<b>`</b>	97-0392		Top Cover*	1	Yes
2	IN/ <i>F</i>	٩	68-3905		Screw Pack (B)*	1	Yes
3			97-0065	Lat	ch Release Lever Pin	1	Yes
4			97-0579		Spring, Torsion	1	Yes
5	]		68-1155	La	tch Retracting Lever	1	Yes
6	]		68-1153	T	op Case Latch Bolt	1	Yes
7			01-0697		Spirol Pin	2	Yes
8	]		97-0400		Top Case Spring	1	Yes
9	]		68-1460		Link, Pivot	1	Yes
10	68-39	000	97-0402		Top Chassis	1	Yes
11	00-38	000	97-0394	P	ivot Pin, Latch Bolt	1	Yes
12			01-0461		Spirol Pin	1	Yes
13	]		97-0294		Pivot Pin	2	Yes
14	]		68-0991		Fusible Link	1	No
15			68-0419		Guide Spring	1	No
16	1		01-3563	#5-4	0 x 1/4 PH RD HD MS	1	No
17	]		68-0420		Pin, Fire Stop	1	No
18			68-1458		Top Rod Link	1	Yes
19			97-0020		Rod Guide*	1	Yes
20	] N/A	A	670T		Top Rod	1	Yes
21			646		Strike Pack	1	Yes



The warranty on SARGENT<sup>®</sup> products becomes void if the product is modified in any way, regardless of whether the modification causes or contributes to any alleged defect. If a SARGENT product is modified it may no longer meet industry certification and quality control standards applicable to the original product and is no longer a genuine SARGENT product.

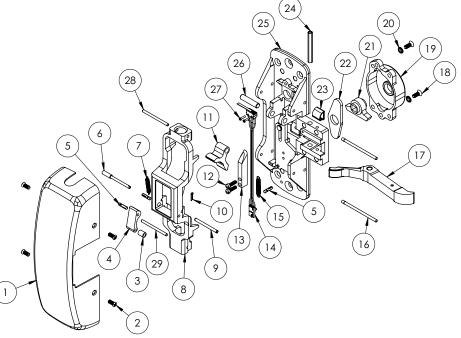
Copyright ©2017-2018 Sargent Manufacturing Company, an ASSA ABLOY Group company. All rights reserved. Reproduction in whole or in part without the express written permission of Sargent Manufacturing Company is prohibited.

12-53-	12-53-HC	8706	8713
53-	53-HC		
12-53-HC4	53-HC4		



Function	Assembly No.	Description	Sellable
06, 13	68-3714 (LHRB)	Obassia Assembly	Yes
	68-3715 (RHRB)	Chassis Assembly	Yes

Item	Assy No.	Part No.	Description	Qty	Sellable
1	N/A	68-0405	Chassis Cover*	1	Yes
2	IN/A	97-2563	Auxillary Screw Pack*	1	Yes
3		68-1768	Spacer	1	No
4		68-1087	Locking Lever	1	No
5	]	01-0749	Groove Pin	3	No
6		68-1128	Slide Pivot Pin	1	No
7	]	68-1123	Lock Lever Spring	1	No
8	1	68-1671	Main Slide	1	No
9	]	68-1127	Roll Pin	1	No
10	]	98-0238	Guard Bracket Hairpin	1	Yes
11	]	68-1090	Lift Lever	1	Yes
12	1	01-4396	59-80 Machine Screw	2	No
13	]	68-1092	Lift Block	1	No
14	1	52-2217	Switch Assembly	1	Yes
15	68-3714(LHRB)	97-0050	Knob Return Spring	1	Yes
16	68-3715(RHRB)	68-0323	Chassis Pin	2	Yes
17	1 ` ´	68-1137	Lift Arm	1	Yes
18	]	01-3384	8-32x7/16 PH FH MS	2	Yes
19	]	68-0367	Knob Hub Cover	1	Yes
20	]	01-0930	CS Lock Washer	2	Yes
21		97-0042	Knob Hub	1	Yes
22	]	97-0043	Knob Hub Retainer	1	Yes
23	]	01-0150	Wire Clip	1	Yes
24	]	01-4512	Spirol Pin	1	Yes
25	]	68-1105	Chassis w/ Locking Slide Assembly, LHRB	1	No
	1	68-1106	Chassis w/ Locking Slide Assembly, RHRB		No
26	]	68-0324	Lift Lever Pivot Pin	1	Yes
27		01-4381	Machine Screw	2	No
28		97-0049	Top Rod Adjustable Pin	1	Yes
29	N/A	97-0048	Bottom Rod Adjustable Pin	1	Yes
30		68-5991	Mounting Screw Pack	1	Yes



The warranty on SARGENT<sup>®</sup> products becomes void if the product is modified in any way, regardless of whether the modification causes or contributes to any alleged defect. If a SARGENT product is modified it may no longer meet industry certification and quality control standards applicable to the original product and is no longer a genuine SARGENT product.

Copyright ©2017-2018 Sargent Manufacturing Company, an ASSA ABLOY Group company. All rights reserved. Reproduction in whole or in part without the express written permission of Sargent Manufacturing Company is prohibited.

#### 12-53-53-12-53-HC 53-HC

SARGENT
ASSA ABLOY

14

13

Þ

12

D)

15

16

(9 8)

7

6

17

18

22

19

5

21

20

0

0

1

3

4

2

Function Asser		nbly No.	. Description		Sellable		
10	0,40 68-382		68-3823 (LHRB)			Yes	
10,	40	68-382	4 (RHRB)	Chassis Assembly		Yes	
			· · · ·		•		
Item	As	sy No.	Part No.	Description	Qty	Sellable	
1		N1/A	68-0405	Chassis Cover*	1	Yes	
2		N/A	97-2563	Auxillary Screw Pack*	1	Yes	
3			68-1123	Spring, Locking Lever	1	No	
4	]		68-1087	Locking Lever	1	No	
5			68-1768	Spacer	1	No	
6	1		68-1671	Main Slide	1	No	
7	1		68-1127	Roll Pin	1	No	
8			98-0238	Guard Bracket Hairpin	1	Yes	
9	1		68-1294	Stop Pin	1	Yes	
10			68-1113	Chassis, LHRB	-	No	
10	00.00		68-1114	Chassis, RHRB	1	No	
11		23(LHRB) 24(RHRB)	68-0323	Chassis Pin	2	Yes	
12	00-30	24(NNND)	68-1137	Lift Arm	1	Yes	
13	]		01-0150	Wire Clip	1	Yes	
14	]		01-4512	Spirol Pin	1	Yes	
15			68-0324	Lift Lever Pivot Pin	1	Yes	
16	]		52-2217	Switch Assembly	1	Yes	
17	]		01-4381	Machine Screw	2	No	
18			68-1090	Lift Lever	1	Yes	
19		68-1128	Slide Pivot Pin	1	No		
20	]		01-0749	Groove Pin	2	No	
21			97-0049	Top Rod Adjustment Pin	1	Yes	
22	]	N/A	97-0048	Bottom Rod Adjustment Pin	1	Yes	
23	1		68-5991	Mounting Screw Pack	1	Yes	

۵,

\*Specify Finish

42

The warranty on SARGENT<sup>®</sup> products becomes void if the product is modified in any way, regardless of whether the modification causes or contributes to any alleged defect. If a SARGENT product is modified it may no longer meet industry certification and quality control standards applicable to the original product and is no longer a genuine SARGENT product.

Copyright ©2017-2018 Sargent Manufacturing Company, an ASSA ABLOY Group company. All rights reserved. Reproduction in whole or in part without the express written permission of Sargent Manufacturing Company is prohibited.

10

12-53-	12-53-HC	8715	8743	8746
53-	53-HC	8773	8774	
12-53-HC4	53-HC4			

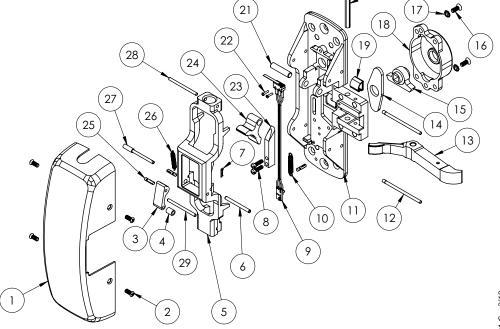
#### SARGENT ASSA ABLOY

20

	Function	Assembly No.	Description	Sellable
15 40 46 70 74	68-3717 (LHRB)	Obassia Assambly	Yes	
	15, 43, 46, 73, 74	68-3718 (RHRB)	Chassis Assembly	Yes

Item	Assy No.	Part No.	Description	Qty	Sellable
1	N/A	68-0405	Chassis Cover*	1	Yes
2	N/A	97-2563	Auxillary Screw Pack*	1	Yes
3		68-1087	Locking Lever	1	No
4		68-1768	Spacer	1	No
5		68-1671	Main Slide	1	No
6		68-1127	Roll Pin	1	Yes
7		98-0238	Guard Bracket Hairpin	1	Yes
8		01-4396	59-80 Machine Screw	2	Yes
9		52-2217	Switch Assembly	1	Yes
10		97-0050	Knob Return Spring	1	Yes
11		68-2413	Chassis w/ Locking Slide Assembly, LHRB	1	No
11		68-2414	Chassis w/ Locking Slide Assembly, RHRB		No
12		68-0323	Chassis Pin	2	Yes
13		68-1137	Lift Arm	1	Yes
14	68-3717(LHRB)	97-0043	Knob Hub Retainer	1	Yes
15	68-3718(RHRB)	97-0042	Knob Hub	1	Yes
16	, , , , , , , , , , , , , , , , , , ,	01-3384	8-32x7/16 PH FH MS	2	Yes
17		01-0930	Countersunk Lock Washer	2	Yes
18		68-0367	Knob Hub Cover	1	Yes
19		01-0150	Wire Clip	1	Yes
20		01-4512	Spirol Pin	1	Yes
21		68-0324	Lift Lever Pivot Pin	1	Yes
22		01-4381	Machine Screw	2	Yes
23		68-1092	Lift Block	1	Yes
24	-	68-1090	Lift Lever	1	Yes
25		01-0749	Groove Pin	3	No
26		68-1123	Spring, Locking Lever	1	No
27		68-1128	Slide Pivot Pin	1	No
28		97-0049	Top Rod Adjustment Pin	1	Yes
29	N/A	97-0048	Bottom Rod Adjustment Pin	1	Yes
30		68-5991	Mounting Screw Pack	1	Yes

\*Specify Finish



The warranty on SARGENT<sup>®</sup> products becomes void if the product is modified in any way, regardless of whether the modification causes or contributes to any alleged defect. If a SARGENT product is modified it may no longer meet industry certification and quality control standards applicable to the original product and is no longer a genuine SARGENT product.

Copyright ©2017-2018 Sargent Manufacturing Company, an ASSA ABLOY Group company. All rights reserved. Reproduction in whole or in part without the express written permission of Sargent Manufacturing Company is prohibited.

12-53-	12-53-HC
53-	53-HC
12-53-HC4	
53-HC4	

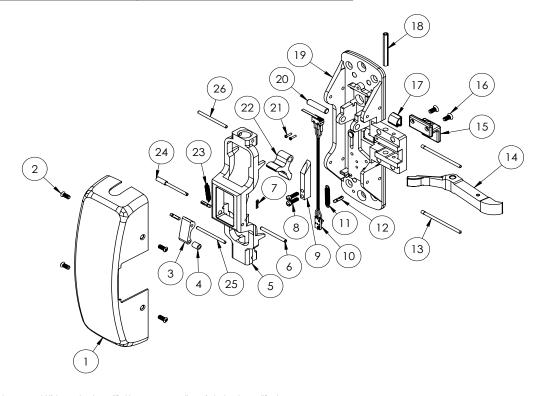
8728

#### SARGENT ASSA ABLOY

Function	Assembly No.	Description	Sellable
28	68-3829 (LHRB)	Observis Asservable	Yes
	68-3830 (RHRB)	Chassis Assembly	Yes

Item	Assy No.	Part No.	Description	Qty	Sellable
1	N/A	68-0405	Chassis Cover*	1	Yes
2	IN/A	68-3905	Auxillary Screw Pack*	1	Yes
3		68-1087	Locking Lever	1	No
4	]	68-1768	Spacer	1	No
5		68-1671	Main Slide	1	Yes
6	]	68-1127	Roll Pin	1	No
7		98-0238	Guard Bracket Hairpin	1	Yes
8	]	01-4396	59-80 Machine Screw	2	Yes
9		68-1092	Lift Block	1	Yes
10	]	52-2217	Switch Assembly	1	Yes
11		97-0050	Knob Return Spring	1	Yes
12	]	01-0749	Groove Pin	3	No
13	68-3829(LHRB)	68-0323	Chassis Pin	2	Yes
14		68-1137	Lift Arm	1	Yes
15	68-3830(RHRB)	97-0089	Thumb Piece Lever	1	Yes
16	]	01-1146	8-32x3/8 PH FL U'CUT W/NY	1	Yes
17	]	01-0150	Wire Clip	1	Yes
18		01-4512	Spirol Pin	1	Yes
19		68-2413	Chassis w/ Locking Slide Assembly, LHRB	1	No
19		68-2414	Chassis w/ Locking Slide Assembly, RHRB		No
20	]	68-0324	Lift Lever Pivot Pin	1	Yes
21		01-4381	Machine Screw	2	No
22		68-1090	Lift Lever	1	Yes
23		68-1123	Spring, Locking Lever	1	No
24	]	68-1128	Slide Pivot Pin	1	No
25		97-0048	Bottom Rod Adjustable Pin	1	Yes
26	N/A	97-0049	Top Rod Adjustable Pin	1	Yes
27		68-5991	Mounting Screw Pack	1	Yes

\*Specify Finish



The warranty on SARGENT<sup>®</sup> products becomes void if the product is modified in any way, regardless of whether the modification causes or contributes to any alleged defect. If a SARGENT product is modified it may no longer meet industry certification and quality control standards applicable to the original product and is no longer a genuine SARGENT product.

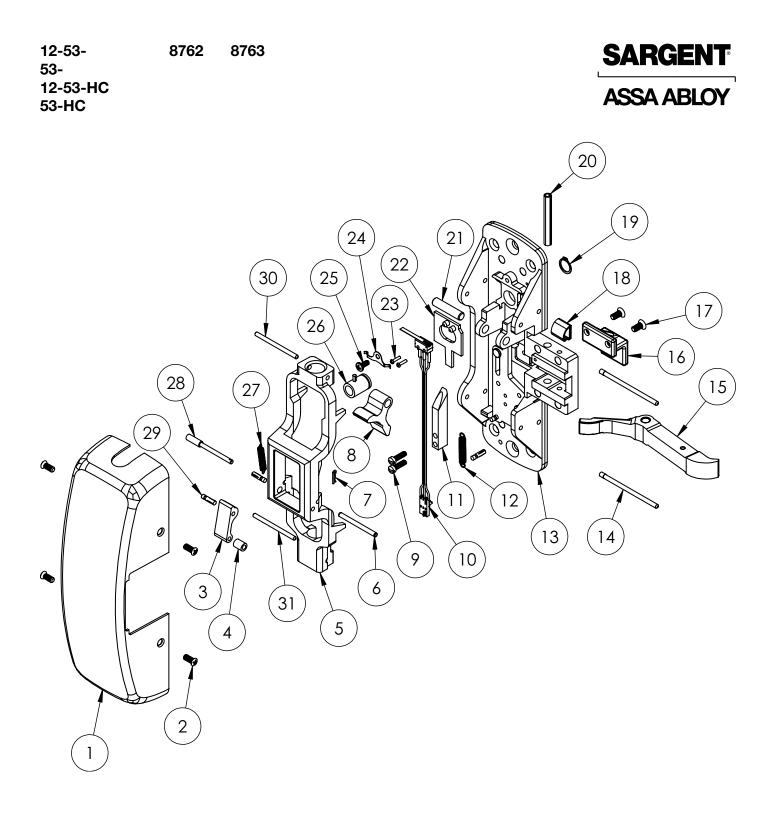
Copyright ©2017-2018 Sargent Manufacturing Company, an ASSA ABLOY Group company. All rights reserved. Reproduction in whole or in part without the express written permission of Sargent Manufacturing Company is prohibited.

12-53-	8762	8763
53-		
12-53-HC		
53-HC		

Fu	Function Assembly No.		ssembly No	D. Description	Sel	able	
		6	8-3826 (LHRE	3)	Y	′es	
t	62, 63		8-3827 (RHRE	3827 (RHRB) Chassis Assembly		′es	
Item	Assy No. Par		Part No.	Description	Qty	Sellable	
1			68-0405	Chassis Cover*	1 Ye		
2	N/A		97-2563	Auxillary Screw Pack*	1	Yes	
3			68-1087	Locking Lever	1	No	
4			68-1768	Spacer	1	No	
5	1		68-1671	Main Slide	1	No	
6	1		68-1127	Roll Pin	1	No	
7	]		98-0238	Guard Bracket Hairpin	1	Yes	
8	1		68-1090	Lift Lever	1	Yes	
9	]		01-4396	59-80 Machine Screw	2	Yes	
10	1		52-2217	Switch Assembly	1	Yes	
11			68-1092	Lift Block	1	Yes	
12	1		97-0050	Knob Return Spring	1	Yes	
10			68-2413	Chassis and Locking Slide Assembly, LHRB		No	
13		68-2414 68-0323		Chassis and Locking Slide Assembly, RHRB		No	
14	1			Chassis Pin	2	Yes	
15	1		68-1137	Lift Arm	1	Yes	
16	68-3826(LHF	RB)	97-0089	Thumb Piece Lever	1	Yes	
17	68-3827(RHF	RB)	01-1146	8-32x3/8 PH FL U'CUT W/NY	1	Yes	
18			01-0150	Wire Clip	1	Yes	
19			01-0005	Retaining Ring	1	Yes	
20			01-4512	Spirol Pin	1	Yes	
21			68-0324	Lift Lever Pivot Pin	1	Yes	
22			68-2198	Locking Slide Assembly, LHRB	1	Yes	
22			68-2199	Locking Slide Assembly, RHRB	I	Yes	
23			01-4381	Machine Screw	2	Yes	
24			68-0368	Locking Slide Spring, LHRB	1	Yes	
24			97-0006	Locking Slide Spring, RHRB	I	Yes	
25	01-1190 97-2048 68-1123 68-1128			6-32x5/16 PH PNHD Self Tap Screw	1	Yes	
26				Cylinder Hub and Pin Assembly	1	Yes	
27				Lock Lever Spring	1		
28				Slide Pivot Pin	1	No	
29			01-0749	Groove Pin	3	No	
30			97-0049	Top Rod Adjustable Pin	1	Yes	
31	N/A		97-0048	Bottom Rod Adjustable Pin	1	Yes	
32			68-5991	Mounting Screw Pack	1	Yes	

45

The warranty on SARGENT® products becomes void if the product is modified in any way, regardless of whether the modification causes or contributes to any alleged defect. If a SARGENT product is modified it may no longer meet industry certification and quality control standards applicable to the original product and is no longer a genuine SARGENT product.



46

The warranty on SARGENT<sup>®</sup> products becomes void if the product is modified in any way, regardless of whether the modification causes or contributes to any alleged defect. If a SARGENT product is modified it may no longer meet industry certification and quality control standards applicable to the original product and is no longer a genuine SARGENT product.

SARGENT
ASSA ABLOY

Function Assembly No.		Description		Sellable			
00.1	0 40 40	6	8-7306 (LHRB	)	Observice Asservable		Yes
06, 1	06, 13, 43, 46 6		8-7307 (RHRB	5)	Chassis Assembly		Yes
Item	Assy N	o.	Part No.		Description	Qty	Sellable
1	N1/A		68-0405		Chassis Cover*	1	Yes
2	N/A		97-2563		Auxillary Screw Pack*	1	Yes
3			68-1664		Main Slide	1	Yes
4	]		68-1656		Lift Lever	1	Yes
5			01-4396		59-80 Machine Screw	2	Yes
6	]		68-1655		Lift Block	1	Yes
7	]		97-0050		Knob Return Spring	1	Yes
8	68-7306(LHRB) 68-7307(RHRB)		01-0749		Groove Pin	1	No
9			68-7310	Cł	nassis and Slide Assembly, LHRB	1	No
9			68-7311	Ch	assis and Slide Assembly, RHRB		No
10			68-0323		Chassis Pin	2	Yes
11		ind)	68-0241		Lift Arm	1	Yes
12			01-9372		Lift Lever Pivot Pin	1	Yes
13	]		97-0043		Knob Hub Retainer	1	Yes
14	]		68-0367		Knob Hub Cover	2	Yes
15	]		01-3384		8-32x7/16 PH FH MS	2	Yes
16	-		01-0930		Countersunk Lock Washer	2	Yes
17			97-0042		Knob Hub	1	Yes
18			01-4512		Spirol Pin	1	Yes
19			97-0049		Top Rod Adjustment Pin	1	Yes
20	N/A		97-0048		Bottom Rod Adjustment Pin	1	Yes
21			68-5991		Mounting Screw Pack	1	Yes

\*Specify Finish



The warranty on SARGENT<sup>®</sup> products becomes void if the product is modified in any way, regardless of whether the modification causes or contributes to any alleged defect. If a SARGENT product is modified it may no longer meet industry certification and quality control standards applicable to the original product and is no longer a genuine SARGENT product.

Copyright ©2017-2018 Sargent Manufacturing Company, an ASSA ABLOY Group company. All rights reserved. Reproduction in whole or in part without the express written permission of Sargent Manufacturing Company is prohibited.

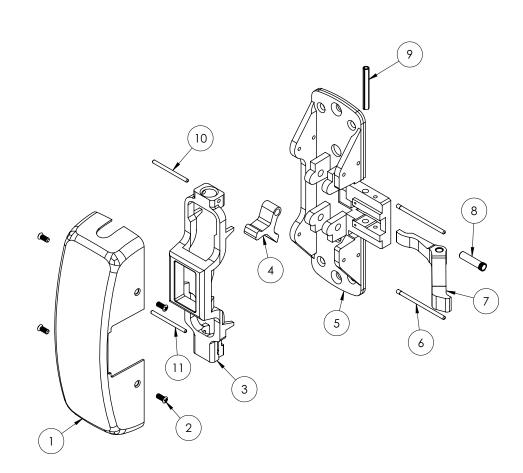
n

#### SARGENT ASSA ABLOY

Function	Assembly No.	Description	Sellable
(10, 40)	68-7308 (LHRB)	Chassis Assembly	Yes
	68-7309 (RHRB)	Chassis Assembly	Yes

Item	Assy No.	Part No.	Description	Qty	Sellable
1	N/A	68-0405	Chassis Cover*	1	Yes
2	N/A	97-2563	Auxillary Screw Pack*	1	Yes
3		68-1664	Main Slide	1	Yes
4		68-1656	Lift Lever	1	Yes
5	68-7308(LHRB)	68-1660	Chassis	1	Yes
6	68-7309(RHRB)	68-0323	Chassis Pin	2	Yes
7		68-0241	Lift Arm	1	Yes
8		01-9372	Lift Lever Pivot Pin	1	Yes
9		97-0049	Top Rod Adjustment Pin	1	Yes
10	N/A	97-0048	Bottom Rod Adjustment Pin	1	Yes
11		68-5991	Mounting Screw Pack	1	Yes

\*Specify Finish



48

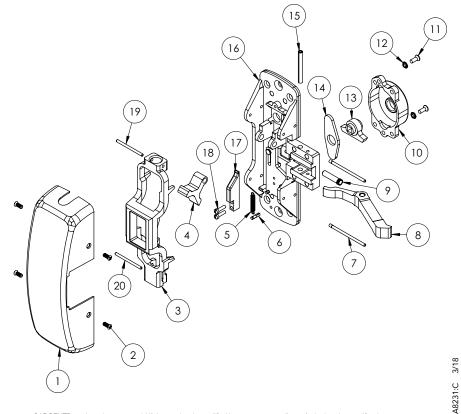
The warranty on SARGENT<sup>®</sup> products becomes void if the product is modified in any way, regardless of whether the modification causes or contributes to any alleged defect. If a SARGENT product is modified it may no longer meet industry certification and quality control standards applicable to the original product and is no longer a genuine SARGENT product.

#### SARGENT ASSA ABLOY

Fur	Function Assembly No. Description		. Description		Sellable
(15, 73, 74) 68-7312 (LHRB) 68-7313 (RHRB)		68-7312 (LHRB			Yes
		68-7313 (RHRB	) Chassis Assembly		Yes
Itom		Dort No	Description	1+1	Sallabla

Item	Assy No.	Part No.	Description		Sellable
1	N1/A	68-0405	Chassis Cover*	1	Yes
2	N/A	97-2563	Auxillary Screw Pack*		Yes
3		68-1664 Main Slide		1	Yes
4		68-1656	Lift Lever	1	Yes
5		97-0050	Knob Return Spring	1	Yes
6		01-0749	Groove Pin	1	No
7		68-0323	Chassis Pin	2	Yes
8		68-0241	Lift Arm	1	Yes
9		01-9372	Lift Lever Pivot Pin	1	Yes
10		68-0367	Knob Hub Cover		Yes
11	68-7312(LHRB) 68-7313(RHRB)	01-3384	8-32x7/16 PH FH MS	2	Yes
12		01-0930	Countersunk Lock Washer	2	Yes
13		97-0042	Knob Hub	1	Yes
14		97-0043	Knob Hub Retainer	1	Yes
15		01-4512	Spirol Pin	1	Yes
16		68-7310	Chassis and Slide Assembly, LHRB	1	No
10		68-7311	Chassis and Slide Assembly, RHRB		No
17		68-1655	Lift Block	1	Yes
18		01-4396	Machine Screw #6-32x1/2	2	Yes
19		97-0049	Top Rod Adjustment Pin	1	Yes
20	N/A	97-0048	Bottom Rod Adjustment Pin	1	Yes
21		68-5991	Mounting Screw Pack	1	Yes

\*Specify Finish



49

The warranty on SARGENT<sup>®</sup> products becomes void if the product is modified in any way, regardless of whether the modification causes or contributes to any alleged defect. If a SARGENT product is modified it may no longer meet industry certification and quality control standards applicable to the original product and is no longer a genuine SARGENT product.

ASSA ABLOY, the global leader in door opening solutions

53-NB-	8706	8710	8713	8715
12-53-NB-	8740	8743	8746	8773
	8774			



Function	Assembly No.	Description	Sellable
(All Functions)	68-5449 (LHRB)	Obassia Assembly	Yes
	68-5450 (RHRB)	Chassis Assembly	Yes

Item	Assy No.	Part No.	Description	Qty	Sellable
1	N/A 68-0405		Chassis Cover*	1	Yes
2	N/A	68-3905	Screw Pack (B)*	1	Yes
3		01-3595	#8-32x1/4" Machine Screw*	1	Yes
4		68-1180	Tube Support	1	Yes
5		68-4270	Upper Link Assembly, LHRB	1	Yes
5		68-4271	Upper Link Assembly, RHRB		Yes
6		68-1193	Upper Link Spring	1	Yes
7		68-1170	Outside Actuator, LHRB	1	Yes
1		68-1171	Outside Actuator, RHRB		Yes
8		01-1237	#1-72 PH Pan Head MS	1	Yes
9		68-1208         ET Cam, LH           68-5449         68-1209         ET Cam, RH		1	Yes
9	68-5449			I	Yes
10	68-5450	52-5133	Switch and Wire Assembly	1	Yes
11		68-1184	Guide Pin	1	Yes
12		01-4512	Spirol Pin	1	Yes
13		68-1205	Chassis, LH	1	No
13		68-1206	Chassis, RH		No
14		01-0005	Retaining Ring	1	Yes
15		68-1137	Lift Arm	1	Yes
16		68-1210	Hair Pin	1	Yes
17		68-1191	Link Pin	1	Yes
18		97-0048	Bottom Rod Adjustment Pin	1	Yes
19	N/A	68-5991	Mounting Screw Pack	1	Yes

The warranty on SARGENT<sup>®</sup> products becomes void if the product is modified in any way, regardless of whether the modification causes or contributes to any alleged defect. If a SARGENT product is modified it may no longer meet industry certification and quality control standards applicable to the original product and is no longer a genuine SARGENT product.

Copyright ©2017-2018 Sargent Manufacturing Company, an ASSA ABLOY Group company. All rights reserved. Reproduction in whole or in part without the express written permission of Sargent Manufacturing Company is prohibited.

[18]

0 ()

12-HC4-	8706	8710	8713	8740
HC4-				

. . . .

#### SARGENT ASSA ABLOY

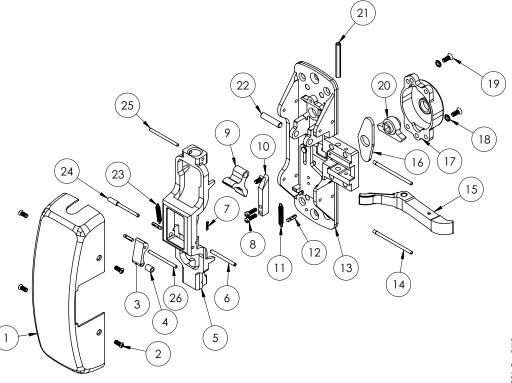
Fu	Inction	A	ssembly No	ο.	Description	cription	
00.	10 10 10	6	8-6042 (LHRE	3)			Yes
06,	10, 13, 40	6	8-6043 (RHRI	B)	Chassis Assembly	Assembly	
			•		·		
Item	Assy No		Part No.		Description	Qty	Sellable
1		-			Chassis Cover*	1	Yes
2	N/A		97-2563	Auxillary Screw Pack*		1	Yes
3			68-1087		Locking Lever	1	No
4		Ì	68-1768		Spacer	1	No
5	1	ĺ	68-1671		Main Slide	1	Yes
6	1	Ì	68-1127		Roll Pin	1	No
7	]		98-0238		Guard Bracket Hairpin	1	Yes
8	1	Ì	01-4396		59-80 Machine Screw	2	No
9			68-1090		Lift Lever	1	Yes
10			68-1092		Lift Block	1	Yes
11			97-0050		Knob Return Spring	1	Yes
12			01-0749		Groove Pin	3	Yes
10			68-2413	Cha	ssis and Slide Assembly, LHRB	4	No
13	68-6042(LH	0042(LHRB) 68-2414 Chassis and Slide Assembly BHBB I		1	No		
14	68-6043(RH	кв)	68-0323		Chassis Pin	2	Yes
15	1	Ì	68-1137		Lift Arm	1	Yes
16		ĺ	97-0043		Knob Hub Retainer	1	Yes
17	1	ĺ	68-0367		Knob Hub Cover	1	Yes
18	1	ĺ	01-0930		Countersunk Lock Washer	2	Yes
19	]	(	01-3384		8-32x7/16 PH FH MS	2	Yes
20	1	ĺ	97-0042		Knob Hub	1	Yes
21	]		01-4512		Spirol Pin	1	Yes
22			68-0324		Lift Lever Pivot Pin	2	Yes
23			68-1123		Return Spring, Guarding	1	No
24			68-1128		Slide Pivot Pin	1	No
25			97-0048		Bottom Rod Adjustment Pin	1	Yes
26	N/A	Ì	97-0049		Top Rod Adjustment Pin	1	Yes
27	1		68-5991		Mounting Screw Pack	1	Yes

...

\*Specify Finish

\_

...



The warranty on SARGENT<sup>®</sup> products becomes void if the product is modified in any way, regardless of whether the modification causes or contributes to any alleged defect. If a SARGENT product is modified it may no longer meet industry certification and quality control standards applicable to the original product and is no longer a genuine SARGENT product.

Copyright ©2017-2018 Sargent Manufacturing Company, an ASSA ABLOY Group company. All rights reserved. Reproduction in whole or in part without the express written permission of Sargent Manufacturing Company is prohibited.

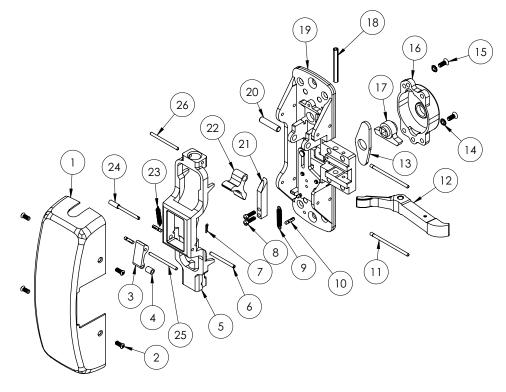
#### 12-HC4-87: 15, 43, 46, 73, 74 HC4-87: 15, 43, 46, 73, 74

### SARGENT ASSA ABLOY

Function	Assembly No.	Description	Sellable
40 40 40 70 74	68-6044 (LHRB)	Obassia Assambly	Yes
12, 43, 46, 73, 74	68-6045 (RHRB)	Chassis Assembly	Yes

Item	Assy No.	Part No.	Description	Qty	Sellable
1	N/A	68-0405	Chassis Cover*	1	Yes
2		97-2563	Auxillary Screw Pack*	1	Yes
3		68-1087	Locking Lever	1	No
4		68-1768	Spacer	1	Yes
5		68-1671	Main Slide	1	Yes
6		68-1127	Roll Pin	1	No
7		98-0238	Guard Bracket Hairpin	1	Yes
8		01-4396	59-80 Machine Screw	2	No
9		97-0050	Knob Return Spring	1	Yes
10		01-0749	Groove Pin	3	Yes
11		68-0323	Chassis Pin	2	Yes
12		68-1137	Lift Arm	1	Yes
13		97-0043	Knob Hub Retainer	1	Yes
14	68-6044(LHRB)	01-0930	Countersunk Lock Washer	2	Yes
15	68-6045(RHRB)	01-3384	8-32x7/16 PH FH MS	2	Yes
16		68-0367	Knob Hub Cover	1	Yes
17		97-0042	Knob Hub	1	Yes
18		01-4512	Spirol Pin	1	Yes
19		68-2413	Chassis and Slide Assembly, LHRB	1	No
19		68-2414	Chassis and Slide Assembly, RHRB	ין	No
20		68-0324	Lift Lever Pivot Pin	2	Yes
21		68-1092	Lift Block	1	No
22		68-1090	Lift Lever	1	Yes
23		68-1123	Return Spring, Guarding	1	No
24		68-1128	Slide Pivot Pin	1	No
25		97-0048	Bottom Rod Adjustment Pin	1	Yes
26	N/A	97-0049	Top Rod Adjustment Pin	1	Yes
27		68-5991	Mounting Screw Pack	1	Yes

\*Specify Finish



A8231:C 3/18

52

The warranty on SARGENT® products becomes void if the product is modified in any way, regardless of whether the modification causes or contributes to any alleged defect. If a SARGENT product is modified it may no longer meet industry certification and quality control standards applicable to the original product and is no longer a genuine SARGENT product.

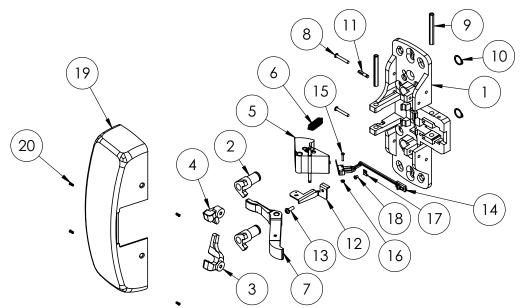
(WS-/53-)8804	(WS-/53-)8806	(WS-/53-)8810	(WS-/53-)8813
(WS-/53-)8815	(WS-/53-)8840	(WS-/53-)8843	(WS-/53-)8844
(WS-/53-)8846	(WS-/53-)8873	(WS-/53-)8874	(WS-/53-)8875
(WS-/53-)8876	(WS-/53-)8877	(WS-/53-)8878	(WS-/53-)8881
(WS-/53-)8882	(WS-/53-)8888		



Function	Assembly No.	Description	Sellable
All functions	69,4061	LHRB/RHRB	Vaa
WS- All functions	68-4261	LHRB/RHRB	Yes
53- All functions	00 0075	LHRB/RHRB	Vee
WS-53- All functions	68-6075	LHRB/RHRB	Yes

Item	Assy No.	Part No.	Description	Qty	Sellable
1		68-1389	Chassis Blank (Std)	1	No
2		98-0018	Outside Cylinder Hub	2	Yes
3		68-1366	Lift Lever (RH)	1	Yes
4		68-1367	Lift Lever (LH)	1	Yes
5		68-4413	Standard Latchbolt (68-4261)	1	Yes
5		68-7417	53- Standard Latchbolt (68-6075)	1	Yes
6		98-0028	Latchbolt Spring	1	Yes
7		68-1137	Lift Arm	1	Yes
8	Quanta	98-0011	Latchbolt Lever Pivot Pin	2	Yes
9	See chart above	01-4512	Spirol Pin	2	Yes
10	above	01-0005	1-0005 Retaining Ring, Truarc 5100-43		Yes
11		01-0008			No
12		68-1685			Yes
13		68-1685         Switch Bracket (53- Only)           01-1482         #2-56 X 1/8" Ph Pn Hd Machine Screw (53- Only)		1	Yes
14		01-1482 #2-56 X 1/8" Ph Pn Hd Machine Screw (53- Only) 52-4545 Switch Assembly (53- Only)		1	Yes
15		01-9446	#1-72 X 11/32" Ph Fl Hd Machine Screw (53- Only)	1	Yes
16		01-0909	Hex Machine Screw Nut (53- Only)	1	Yes
17		52-0310	Cable Clamp (53- Only)	1	Yes
18		01-1482	Cr-Phms #2-56 X 1/8" (53- Only)	1	Yes
19		68-0406	Cover <sup>1</sup>	1	Yes
20	N1/A	68-3905	Screw Pack <sup>1</sup>	1	Yes
Not	N/A	68-2143	Screw Pack	1	Yes
Shown		649	Strike Pack	1	Yes

1. Indicates finish required



The warranty on SARGENT<sup>®</sup> products becomes void if the product is modified in any way, regardless of whether the modification causes or contributes to any alleged defect. If a SARGENT product is modified it may no longer meet industry certification and quality control standards applicable to the original product and is no longer a genuine SARGENT product.

Copyright ©2017-2018 Sargent Manufacturing Company, an ASSA ABLOY Group company. All rights reserved. Reproduction in whole or in part without the express written permission of Sargent Manufacturing Company is prohibited.

(12-/WS-/53)8815 (12-/WS-/53)8840 (12-/WS-/53)8846 (12-/WS-/53)8873 (12-/WS-/53)8876 (12-/WS-/53)8877 (12-/WS-/53)8882 (12-/WS-/53)8888

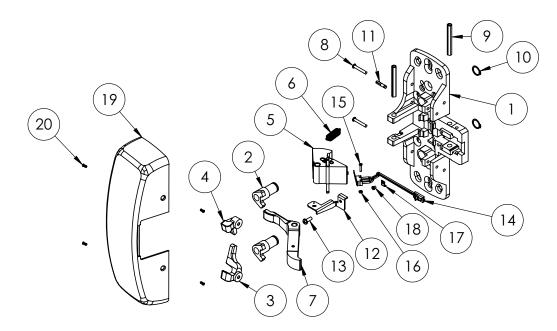
- (12-/WS-/53)8804 (12-/WS-/53)8806
- (12-/WS-/53)8810 (12-/WS-/53)8813 (12-/WS-/53)8843 (12-/WS-/53)8844 (12-/WS-/53)8874 (12-/WS-/53)8875 (12-/WS-/53)8878 (12-/WS-/53)8881



Function	Assembly No.	Description	Sellable	
12- All functions	68-4263	LHRB/RHRB	YES	
WS-12- All functions	00-4203	LHRB/RHRB	TES	
12-53- All functions	69 6076	LHRB/RHRB	YES	
WS-12-53- All functions	68-6076	LHRB/RHRB	TES	

Item	Assy No.	Part No.	Description	Qty	Sellable
1		68-1378	Chassis Blank (12-)	1	No
2		98-0018	Outside Cylinder Hub	2	Yes
3	]	68-1366	Lift Lever (RH)	1	Yes
4		68-1367	Lift Lever (LH)	1	Yes
5		68-4414	Fire Rated Latchbolt (68-4263)	1	Yes
5		68-7418	12-53- Standard Latchbolt (68-6076)	1	Yes
6	]	98-0028	Latchbolt Spring	1	Yes
7		68-1137	Lift Arm	1	Yes
8	0 a s a la sal	98-0011	Latchbolt Lever Pivot Pin	2	Yes
9	See chart above	01-4512	Spirol Pin	2	Yes
10	above	01-0005	05 Retaining Ring, Truarc 5100-43		Yes
11		01-0008	01-0008 Groove Pin		No
12		68-1685			Yes
13	]	01-1482 #2-56 Ph Pn Hd Machine Screw (53- Only)		1	Yes
14		01-1482         #2-56 Ph Pn Hd Machine Screw (53- Only)           52-4545         Switch Assembly (53- Only)		1	Yes
15	]	01-9446	#1-72 X 11/32" Ph Fl Hd Machine Screw (53- Only)	1	Yes
16		01-0909	Hex Machine Screw Nut (53- Only)	1	Yes
17	]	52-0310	Cable Clamp (53- Only)	1	Yes
18		01-1482	Cr-Phms #2-56 X 1/8" (53- Only)	1	Yes
19		68-0406	Cover <sup>1</sup>	1	Yes
20	N/A	68-3905	Cover Screw Pack (#8-32 X 5/16")1	1	Yes
Not	IN/A	68-2143	Screw Pack	1	Yes
Shown		649	Strike Pack	1	Yes

1. Indicates finish required



The warranty on SARGENT® products becomes void if the product is modified in any way, regardless of whether the modification causes or contributes to any alleged defect. If a SARGENT product is modified it may no longer meet industry certification and quality control standards applicable to the original product and is no longer a genuine SARGENT product.

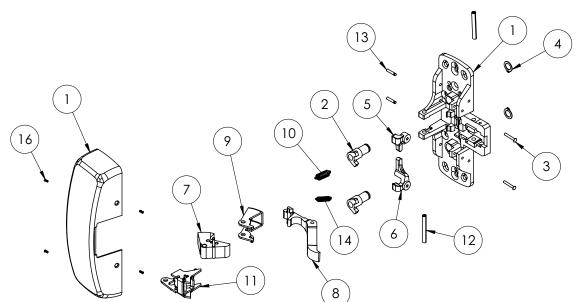
Copyright ©2017-2018 Sargent Manufacturing Company, an ASSA ABLOY Group company. All rights reserved. Reproduction in whole or in part without the express written permission of Sargent Manufacturing Company is prohibited.

AL- AN	AL- AND GL- PREFIXES							
8804	8806	8810	8813	8815	8840			
8843	8844	8846	8875	8876	8877			
8878	8881	8882						

Function	Assembly No.	Description	Sellable
AL- (All Functions Except 77,78,81, And 82)	Except 77,78,81, And 82)		Vaa
GL- (All Functions)	68-4410	LHRB/RHRB	Yes

Item	Assembly No.	Part No.	Description	Qty	Sellable
1		68-1485	Chassis (Std)	1	No
2		98-0018	Outside Hub	2	Yes
3		98-0011	Latchbolt Lever Pin	2	Yes
4		01-0005	Retaining Ring, Truarc 5100-43	2	Yes
5	See chart above	68-1366	Lift Lever (RH)	1	Yes
6		68-1367	Lift Lever (LH)	1	Yes
7		68-4415	Guarded Latchbolt	1	Yes
8		68-1353	Lift Arm	1	Yes
9		68-1352	Guide	1	Yes
10		98-0028	Latchbolt Spring	1	Yes
11		68-4417	Guard Bracket Std	1	Yes
12		01-4512	Spirol Pin	2	Yes
13		01-0008	Groove Pin	2	No
14		68-1394	Guide Spring	1	Yes
15		68-1014	Cover <sup>1</sup>	1	Yes
16	N1/A	68-3905	Cover Screw Pack <sup>1</sup>	1	Yes
Not	N/A	68-2143	Screw Pack	1	Yes
Shown		649	Strike Pack	1	Yes

1. Indicates finish required



The warranty on SARGENT<sup>®</sup> products becomes void if the product is modified in any way, regardless of whether the modification causes or contributes to any alleged defect. If a SARGENT product is modified it may no longer meet industry certification and quality control standards applicable to the original product and is no longer a genuine SARGENT product.

Copyright ©2017-2018 Sargent Manufacturing Company, an ASSA ABLOY Group company. All rights reserved. Reproduction in whole or in part without the express written permission of Sargent Manufacturing Company is prohibited.

55

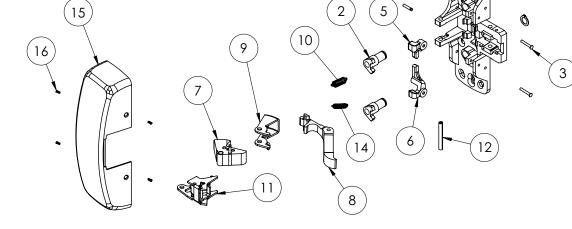
SARGENT ASSA ABLOY

#### **AL- AND GL- PREFIXES** 12-8806 12-8813 12-8804 12-8810 12-8815 12-8840 12-8843 12-8844 12-8846 12-8875 12-8876 12-8877 12-8878 12-8881 12-8882

Function	Assembly No.	Description	Sellable
12-AL- (All Functions Except 77,78,81,82)	60 4411	ממעומ/ממעו	Yes
12-GL- (All Functions)	68-4411	LHRB/RHRB	

Item	Assembly No.	Part No.	Description	Qty	Sellable
1		68-1378	Chassis (12-)	1	No
2		98-0018	Outside Hub	2	Yes
3		98-0011	Latchbolt Lever Pin	2	Yes
4		01-0005	Retaining Ring, Truarc 5100-43	2	Yes
5		68-1366	Lift Lever (Rh)	1	Yes
6		68-1367	Lift Lever (Lh)	1	Yes
7	See chart above	68-4415	Guarded Latchbolt	1	Yes
8	See chan above	68-1353	Lift Arm	1	Yes
9		68-1352	Guide	1	Yes
10		98-0028	Latchbolt Spring	1	Yes
11		68-4417	Guard Bracket Std	1	No
12		01-4512	Spirol Pin	2	Yes
13		01-0008	Groove Pin	2	No
14		68-1394	Guide Spring	1	Yes
15		68-1014	Cover <sup>1</sup>	1	Yes
16	N/A	68-3905	Cover Screw Pack <sup>1</sup>	1	Yes
Not	IN/A	68-2143	Screw Pack	1	Yes
Shown		649	Strike Pack	1	Yes

1. Indicates finish required



The warranty on SARGENT<sup>®</sup> products becomes void if the product is modified in any way, regardless of whether the modification causes or contributes to any alleged defect. If a SARGENT product is modified it may no longer meet industry certification and quality control standards applicable to the original product and is no longer a genuine SARGENT product.

Copyright ©2017-2018 Sargent Manufacturing Company, an ASSA ABLOY Group company. All rights reserved. Reproduction in whole or in part without the express written permission of Sargent Manufacturing Company is prohibited.

13

1

0

4





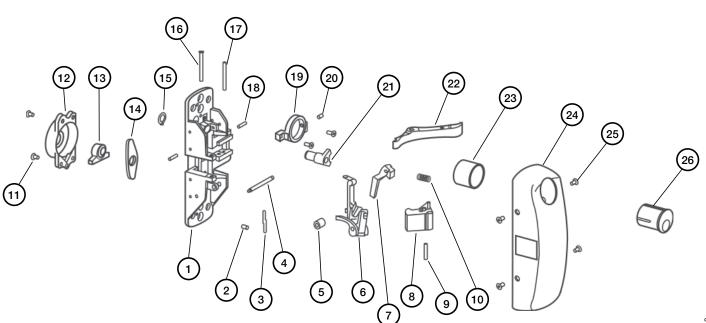
		2		
Item	Part No.	Description	Qty.	Sellable
1	68-0408	Chassis Assembly	1	No
2	01-0008	Groove Pin	1	No
3	97-0050	Spring Knob Return	1	Yes
4	68-0271	Pivot Pin Knob Lever	1	Yes
5	68-0273	Bushing Knob Lever	1	Yes
6	68-4236	Knob Lever Assy (LHRB)	1	Yes
0	68-4235	Knob Lever Assy (RHRB)	1	Yes
7	68-0237	Latchbolt Lever (LHRB) <sup>2</sup>	1	Yes
	68-0238	Latchbolt Lever (RHRB) <sup>2</sup>	1	Yes
8	98-2034	Latchbolt Assy	1	Yes
9	97-0040	Bushing Latchbolt	1	Yes
10	98-0028	Spring Latchbolt	1	Yes
11	01-3384	Screw 8-32 x 5/16	4	Yes
12	68-0367	Knob Hub Cover	1	Yes
13	97-0042	Knob Hub 1		Yes
14	97-0043	Knob Hub Retainer	1	Yes
15	01-0005	Retaining Ring	1	Yes
16	01-0013	Screw Latchbolt Pivot	1	Yes

Item	Part No.	Description	Qty.	Sellable
17	01-4512	Pivot Pin Left Arm	1	Yes
18	98-0011	Pivot Pin Latchbolt Lever	1	Yes
19	98-0020	Inside Cylinder Retainer	1	Yes
20	01-1095	Set Screw #8-32 x 1/4 Cup Point		Yes
21	98-0018	Outside Cylinder Hub 1		Yes
22	68-0241	Lift Arm	1	Yes
23	98-0021	Blocking Ring <sup>1</sup>	1	Yes
0.4	68-0408	Cover (LHRB) <sup>1</sup>	1	Vee
24	68-0409	Cover (RHRB) <sup>1</sup>	I	Yes
25	68-3908	Cover Screw Pack <sup>1</sup>	1	Yes
_	68-2143	Screw Pack	1	Yes
26	—	Cylinder <sup>1,3</sup>	1	Yes
_	649	Strike Pack	1	Yes

1. Specify finish

2. Order opposite hand from door

3. Specify #44 cylinder by keying requirements



57

The warranty on SARGENT<sup>®</sup> products becomes void if the product is modified in any way, regardless of whether the modification causes or contributes to any alleged defect. If a SARGENT product is modified it may no longer meet industry certification and quality control standards applicable to the original product and is no longer a genuine SARGENT product.

# AL- and GL- Prefixes 8816

### SARGENT ASSA ABLOY

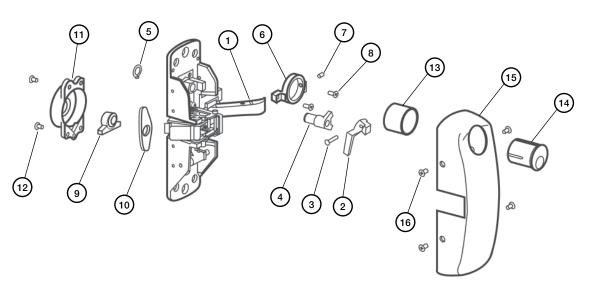
Function	Assembly No.	Description	Sellable
AL-/GL-8816	68-4075	LHRB	Vee
AL-/GL-8816	68-4076	RHRB	Yes

Item	Assembly No.	Part No.	Description	Qty	Sellable
1		68-1015	Chassis	1	No
2		68-0237	Latchbolt Lever (LHRB) <sup>2</sup>	1	Yes
		68-0238	Latchbolt Lever (RHRB) <sup>2</sup>	1	Yes
3		98-0011	Latchbolt Lever Pivot Pin	1	Yes
4		98-0018	Outside Cylinder Hub	1	Yes
5		01-0005	Retaining Ring	1	Yes
6	See chart above	98-0020	Inside Cylinder Retainer	1	Yes
7		01-1095	Cylinder Set Screw	1	Yes
8		01-1146	Machine Screw (8-32 x 5/16)	2	Yes
9		97-0042	Knob Hub	1	Yes
10		97-0043	Knob Hub Retainer	1	Yes
11		68-0367	Knob Hub Cover	1	Yes
12		01-3384	Machine Screw (8-32 x 3/8)	2	Yes
13		98-0021	Blocking Ring <sup>1</sup>	1	Yes
14		-	Cylinder <sup>1,3</sup>	1	Yes
15		68-1015	Cover (LHRB) <sup>1</sup>	1	Yes
15	N/A	68-1016	Cover (RHRB) <sup>1</sup>	1	Yes
16		68-3908	Cover Screw Pack <sup>1</sup>	1	Yes
Not		68-2143	Screw Pack	1	Yes
Shown		649	Strike Pack	1	Yes

1. Specify finish

2. Order opposite hand from door

3. Specify #44 cylinder by keying requirements



58

The warranty on SARGENT<sup>®</sup> products becomes void if the product is modified in any way, regardless of whether the modification causes or contributes to any alleged defect. If a SARGENT product is modified it may no longer meet industry certification and quality control standards applicable to the original product and is no longer a genuine SARGENT product.

# AL- and GL- Prefixes 12-8816

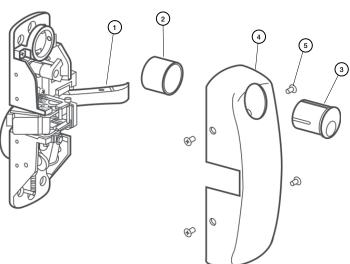
## SARGENT ASSA ABLOY

Function	Assembly No.	Description	Sellable
0016	68-4077	LHRB	Vez
8816	68-4078	RHRB	Yes

Item	Assembly No.	Part No.	Description	Qty	Sellable
4	See chart above	68-4077	Chassis Assembly (LHRB)	1	Yes
		68-4078	Chassis Assembly (RHRB)	1	Yes
2		98-0021	Blocking Ring <sup>1</sup>	1	Yes
3		—	Cylinder <sup>1,2</sup>	1	Yes
4		68-1015	Cover (LHRB) <sup>1</sup>	1	Yes
4	N/A	68-1016	Cover (RHRB) <sup>1</sup>	1	Yes
5		68-3908	Cover Screw Pack <sup>1</sup>	1	Yes
Not		68-2165	Screw Pack	1	Yes
Shown		649	Strike Pack	1	Yes

1. Specify finish

2. Specify #44 cylinder by keying requirements



A8231:C 3/18

59

The warranty on SARGENT<sup>®</sup> products becomes void if the product is modified in any way, regardless of whether the modification causes or contributes to any alleged defect. If a SARGENT product is modified it may no longer meet industry certification and quality control standards applicable to the original product and is no longer a genuine SARGENT product.

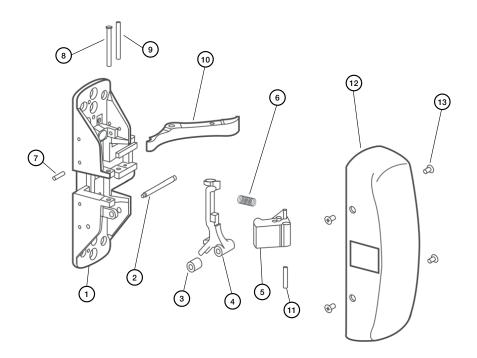
ASSA ABLOY, the global leader in door opening solutions



Function	Assembly No.	Description	Sellable	
0000	68-2106	LHRB	Vez	
8828	68-2107	RHRB	Yes	

Item	Assembly No.	Part No.	Description	Qty.	Sellable
1		—	Chassis (LHRB)	1	No
I		—	Chassis (RHRB)	1	No
2		68-0271	Pivot Pin Thumb Lever	1	Yes
3		68-0273	Bushing Thumb Lever	1	Yes
4		68-0260	Thumb Piece Lever (LHRB)	1	Yes
4		68-0261	Thumb Piece Lever (RHRB)	1	Yes
5	See chart above	98-2034	Latchbolt Assy	1	Yes
6		98-0028	Spring Latchbolt	1	Yes
7		01-0008	Groove Pin	1	No
8		01-0013	Screw Latchbolt Pivot	1	Yes
9		01-4512	Pivot Pin Lift Arm	1	Yes
10		68-0241	Lift Arm	1	Yes
11		97-0040	Bushing Latchbolt	1	Yes
12		68-0406	Cover <sup>1</sup>	1	Yes
13	N/A	68-3908	Cover Screw Pack <sup>1</sup>	1	Yes
Not	IN/A	68-2143	Screw Pack	1	Yes
Shown		649	Strike Pack	1	Yes

1. Specify finish



The warranty on SARGENT<sup>®</sup> products becomes void if the product is modified in any way, regardless of whether the modification causes or contributes to any alleged defect. If a SARGENT product is modified it may no longer meet industry certification and quality control standards applicable to the original product and is no longer a genuine SARGENT product.



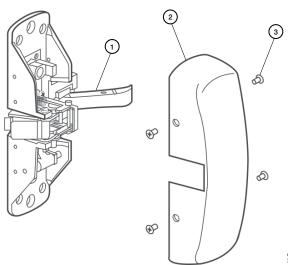
# AL- and GL- Prefixes 12-8828

# SARGENT ASSA ABLOY

Function	Assembly No.	Description	Sellable
	68-4080	LHRB	
AL- GL-	68-4081	RHRB	Vez
10.01	68-4082	LHRB	Yes
12- GL-	68-4083	RHRB	

Item	Assembly No.	Part No.	Description	Qty	Sellable
	68-4080	Chassis Assembly STD LHRB	1	Yes	
4	See chart above	68-4081	Chassis Assembly STD RHRB	1	Yes
	See chart above	68-4082	Chassis Assembly 12- LHRB	1	Yes
		68-4083	Chassis Assembly 12- RHRB	1	Yes
2		68-1014	Cover <sup>1</sup>	1	Yes
3		68-3908	Cover Screw Pack <sup>1</sup>	1	Yes
	N/A	68-2143	Screw Pack STD	1	Yes
Not Shown		68-2165	Screw Pack 12	1	Yes
GHOWH		649	Strike Pack	1	Yes

1. Specify finish



61

The warranty on SARGENT<sup>®</sup> products becomes void if the product is modified in any way, regardless of whether the modification causes or contributes to any alleged defect. If a SARGENT product is modified it may no longer meet industry certification and quality control standards applicable to the original product and is no longer a genuine SARGENT product.

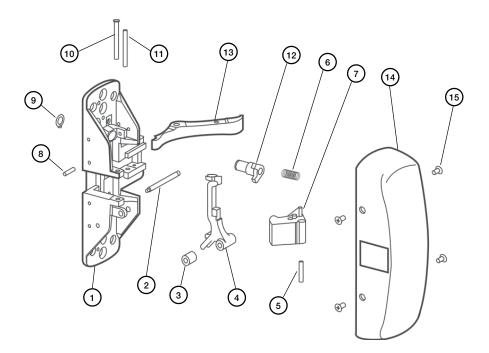
ASSA ABLOY, the global leader in door opening solutions



Function	Assembly No.	Description	Sellable
8863	68-2109	LHRB	Yes
8863	68-2110	RHRB	Yes

Item	Assembly No.	Part No.	Description	Qty.	Sellable
1		—	Chassis Assembly (LHRB)	1	No
		—	Chassis Assembly (RHRB)	1	No
2		68-0271	Pivot Pin Thumb Lever	1	Yes
3		68-0273	Bushing Thumb Lever	1	Yes
4		68-0260	Thumb Piece Lever LHRB	1	Yes
4		68-0261	Thumb Piece Lever RHRB	1	No
5		97-0040	Bushing Latchbolt	1	Yes
6	See chart above	98-0028	Spring Latchbolt	1	Yes
7		98-2034	Latchbolt Assy	1	Yes
8		01-0008	Groove Pin	1	No
9		01-0005	Retaining Ring	1	Yes
10		01-0013	Screw Latchbolt Pivot	1	Yes
11		01-4512	Pivot Pin Lift Arm	1	Yes
12		98-0018	Outside Cylinder Hub	1	Yes
13		68-0241	Lift Arm	1	Yes
14		68-0406	Cover <sup>1</sup>	1	No
15	N1/A	68-3908	Cover Screw Pack <sup>1</sup>	1	Yes
Not	N/A	68-2143	Screw Pack	1	Yes
Shown		649	Strike Pack	1	Yes

1. Specify finish



A8231:C 3/18

62

The warranty on SARGENT® products becomes void if the product is modified in any way, regardless of whether the modification causes or contributes to any alleged defect. If a SARGENT product is modified it may no longer meet industry certification and quality control standards applicable to the original product and is no longer a genuine SARGENT product.

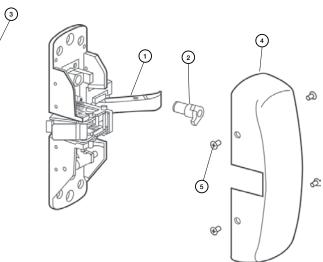
# AL- and GL- Prefixes 8863

## SARGENT ASSA ABLOY

Function	Assembly No.	Description	Sellable
AL-/GL-8863	68-4097	LHRB	Vee
AL-/GL-8863	68-4098	RHRB	Yes

Item	Assembly No.	Part No.	Description	Qty	Sellable
1			Chassis	1	No
2	See chart above	98-0018	Outside Cylinder Hub	1	Yes
3		01-0005	Retaining Ring	1	Yes
4		68-1014	Cover <sup>1</sup>	1	Yes
5		68-3908	Cover Screw Pack1	1	Yes
Not	N/A	68-2143	Screw Pack	1	Yes
Shown		649	Strike Pack	1	Yes

1. Specify finish



63

The warranty on SARGENT<sup>®</sup> products becomes void if the product is modified in any way, regardless of whether the modification causes or contributes to any alleged defect. If a SARGENT product is modified it may no longer meet industry certification and quality control standards applicable to the original product and is no longer a genuine SARGENT product.

ASSA ABLOY, the global leader in door opening solutions

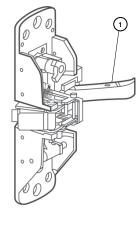
# AL- and GL- Prefixes 12-8863

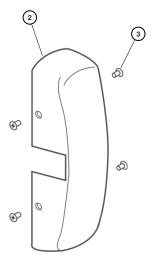
#### SARGENT ASSA ABLOY

Function	Assembly No.	Description	Sellable
AL-/GL-8863	68-4099	LHRB	Vac
AL-/GL-8863	68-4100	RHRB	Yes

Item	Assembly No.	Part No.	Description	Qty	Sellable
4	See chart above	68-4099	Chassis Assembly (LHRB)	1	Yes
	See chart above	68-4100	Chassis Assembly (RHRB)	1	Yes
2		68-1014	Cover <sup>1</sup>	1	Yes
3		68-3908	Cover Screw Pack <sup>1</sup>	1	Yes
Not	N/A	68-2165	Screw Pack	1	Yes
Shown		649	Strike Pack	1	Yes

1. Specify finish





64

The warranty on SARGENT<sup>®</sup> products becomes void if the product is modified in any way, regardless of whether the modification causes or contributes to any alleged defect. If a SARGENT product is modified it may no longer meet industry certification and quality control standards applicable to the original product and is no longer a genuine SARGENT product.

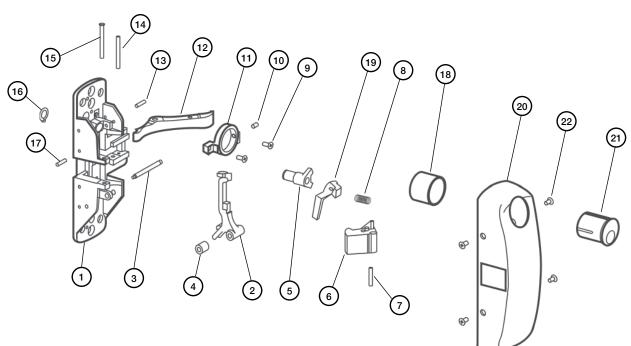


Item	Part No.	Description	Qty.	Sellable
1	-	Chassis Assembly	1	No
2	68-0260	Thumb Piece Lever LHRB	1	Yes
2	68-0261	Thumb Piece Lever RHRB	1	Yes
3	68-0271	Pivot Pin	1	Yes
4	68-0273	Bushing	1	Yes
5	98-0018	Outside Cylinder Hub	1	Yes
6	98-2034	Latchbolt	1	Yes
7	97-0040	Bushing, Latchbolt	1	Yes
8	97-0028	Spring, Latchbolt	1	Yes
9	01-3384	Screw #8-32 x 5/16	2	Yes
10	01-1095	Set Screw	1	Yes
11	98-0020	Inside Cylinder Retainer	1	Yes
12	68-0241	Lift Arm	1	Yes
13	98-0011	Pivot Pin (Lift Lever)	1	Yes
14	01-4512	Pivot Pin (Lift Arm)	1	Yes

Item	Part No.	Description	Qty.	Sellable
15	01-0013	Latchbolt Screw	1	Yes
16	01-0005	Retaining Ring	1	Yes
17	01-0008	Groove Pin	1	No
18	98-0021	Blocking Ring <sup>1</sup>	1	Yes
19	68-0237	Lift Lever LHRB	1	Yes
19	68-0238	Lift Lever RHRB	1	Yes
00	68-0408	Cover <sup>1</sup>	1	Yes
20	68-0409	Cover <sup>1</sup>	1	Yes
21	-	Inside Cylinder <sup>1,2</sup>	1	Yes
22	68-3908	Cover Screw Pack1	1	Yes
Not	68-2143	Screw Pack	1	Yes
Shown	649	Strike Pack <sup>1</sup>	1	Yes

1. Specify finish

2. Specify #44 cylinder by keying requirements



65

The warranty on SARGENT<sup>®</sup> products becomes void if the product is modified in any way, regardless of whether the modification causes or contributes to any alleged defect. If a SARGENT product is modified it may no longer meet industry certification and quality control standards applicable to the original product and is no longer a genuine SARGENT product.

# AL- and GL- Prefixes 12-8866

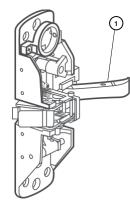
SARG	ENT
ASSA A	BLOY

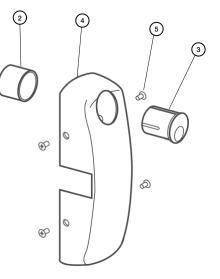
Function	Assembly No.	Description	Sellable
AL-/GL/12-8866	68-4104	LHRB	Vac
AL-/GL/12-8866	68-4105	RHRB	Yes

Item	Assembly No.	Part No.	Description	Qty.	Sellable
4	See chart above	_	Chassis Assembly (LHRB)	1	Yes
	See chan above	_	Chassis Assembly (RHRB)	1	Yes
2		98-0021	Blocking Ring <sup>1</sup>	1	Yes
3		68-4411	Cylinder <sup>1,2</sup>	1	Yes
4		68-1015	Cover (LHRB) <sup>1</sup>	1	Yes
4	N/A	68-1016	Cover (RHRB) <sup>1</sup>	1	Yes
5		68-3908	Cover Screw Pack <sup>1</sup>	1	Yes
Not		68-2165	Screw Pack	1	Yes
Shown		649	Strike Pack	1	Yes

1. Specify finish

2. Specify #44 cylinder by keying requirements





66

The warranty on SARGENT® products becomes void if the product is modified in any way, regardless of whether the modification causes or contributes to any alleged defect. If a SARGENT product is modified it may no longer meet industry certification and quality control standards applicable to the original product and is no longer a genuine SARGENT product.

# AL- and GL Prefixes 8866

SARGEN'	8
ASSA ABLO	Y

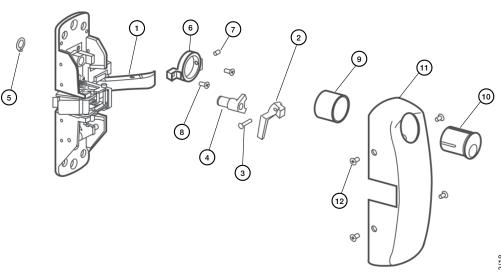
Function	Assembly No.	Description	Sellable
AL-/GL-8866	68-A102	LHRB	Vez
AL-/GL-8866	68-A103	RHRB	Yes

Item	Assembly No.	Part No.	Description	Qty	Sellable
1		-	Chassis Assembly	1	No
2		68-0237	Latchbolt Lever (LHRB) <sup>2</sup>	1	Yes
2		68-0238	Latchbolt Lever (RHRB) <sup>2</sup>	1	Yes
3		98-0011	Latchbolt Lever Pivot Pin	1	Yes
4	See chart above	98-0018	Outside Cylinder Hub	1	Yes
5		01-0005	Retaining Ring	1	Yes
6		98-0020	Inside Cylinder Retainer	1	Yes
7		01-1095	Cylinder Set Screw	1	Yes
8		01-1146	Machine Screw (8-32 x 5/16)	2	Yes
9		98-0021	Blocking Ring *	1	Yes
10		-	Cylinder <sup>1,3</sup>	1	Yes
		68-1015	Cover (LHRB) <sup>1</sup>	1	Yes
11	N/A	68-1016	Cover (RHRB) <sup>1</sup>	1	Yes
12		68-3908	Cover Screw Pack <sup>1</sup>	1	Yes
Not		68-2143	Screw Pack	1	Yes
Shown		649	Strike Pack	1	Yes

1. Specify finish

2. Order opposite hand from door

3. Specify #44 cylinder by keying requirements



67

The warranty on SARGENT<sup>®</sup> products becomes void if the product is modified in any way, regardless of whether the modification causes or contributes to any alleged defect. If a SARGENT product is modified it may no longer meet industry certification and quality control standards applicable to the original product and is no longer a genuine SARGENT product.

(12-)8904	(12-)8910	(12-)8913
(12-)8915	(12-)8928	(12-)8943
(12-)8944	(12-)8963	(12-)8970
(12-)8971	(12-)8975	(12-)8976

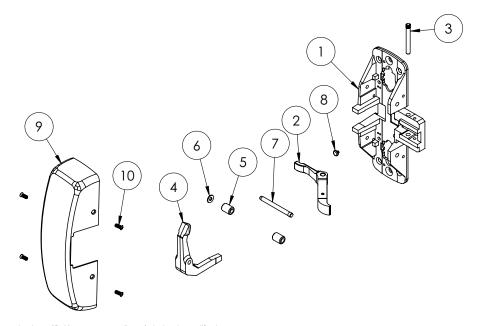


Function	Assembly No.	Description	Sellable
	68-2172	LHRB	Yes
(12-) (All Functions Except 16 & 66)	68-2173	RHRB	Yes

Item	Assembly No.	Part No.	Description	Qty	Sellable
1		68-0339	Chassis	1	No
2		68-1137	Lift Arm	1	Yes
3		68-0239	Pivot Pin	1	Yes
4		68-0337	Left Hand Lift Lever	1	Yes
4	See chart above	68-0338	Right Hand Lift Lever	1	Yes
5		68-0273	Bushing	2	Yes
6		01-9370	Washer	1	Yes
7		68-0271	Pivot Pin (63 Function)	1	Yes
8		68-1294	Stop Pin	1	No
9		68-0407	Cover <sup>1</sup>	1	Yes
10		68-3905	Cover Screw Pack <sup>1</sup>	1	Yes
		68-2172 (LHRB) 000 Carias Martine Assembly 123	1	Yes	
	N/A	68-2173 (RHRB)	900 Series Mortise Assembly <sup>1,2,3</sup>	1	Yes
Not		68-2143	Screw Pack Standard	1	Yes
Shown		68-2165	Screw Pack (12-)	1	Yes
		C908	Strike Pack LHRB 1 3/4" (C908) <sup>1,3</sup>	1	Yes
		C908	Strike Pack RHRB 1 3/4" (C908) <sup>1,3</sup>	1	Yes

Specify finish
 Specify function

3. Specify hand



The warranty on SARGENT<sup>®</sup> products becomes void if the product is modified in any way, regardless of whether the modification causes or contributes to any alleged defect. If a SARGENT product is modified it may no longer meet industry certification and quality control standards applicable to the original product and is no longer a genuine SARGENT product.

Copyright ©2017-2018 Sargent Manufacturing Company, an ASSA ABLOY Group company. All rights reserved. Reproduction in whole or in part without the express written permission of Sargent Manufacturing Company is prohibited.

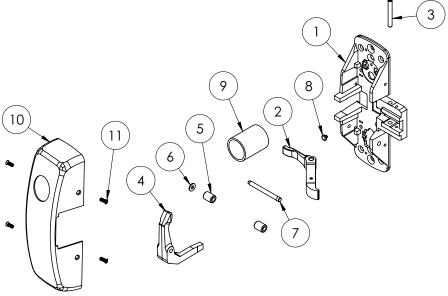
SARGENT
ASSA ABLOY

Function	Assembly No.	Description	Sellable
(10.)	68-2213	LHRB	Yes
(12-)	68-2214	RHRB	Yes

Item	Part No.	Description	Qty	Sellable
-	68-0341	Chassis RHRB	1	No
1  -	68-0342	Chassis LHRB	1	No
2	68-1137	Lift Arm	1	Yes
3	68-0239	Pivot Pin	1	Yes
4	68-0337	Left Hand Lift Lever	1	Yes
4	68-0338	Right Hand Lift Lever	1	Yes
5	68-0273	Bushing	2	Yes
6	01-9370	Washer	1	Yes
7	68-0271	Pivot Pin (63 Function)	1	Yes
8	68-1294	Stop Pin	1	No
9	99-0007	Cylinder Blocking Ring <sup>1</sup>	1	Yes
	13-0085	Locking Tail	1	Yes
Not	13-0080	Cylinder Barrel Retainer	1	Yes
Shown	_	Cylinder Assembly <sup>2</sup>	1	Yes
	13-0074	Connecting Screw	2	Yes
10	68-0410	Cover LHRB <sup>1</sup>	1	Yes
10 -	68-0411	Cover RHRB <sup>1</sup>	1	Yes
11	68-3905	Cover Screw Pack <sup>1</sup>	1	Yes
	916	Mortise Assy 16 Funtion <sup>1,3</sup>	1	Yes
	966	Mortise Assy 66 Function <sup>1,3</sup>	1	Yes
Not	68-2143	Screw Pack Standard	1	Yes
Shown	68-2165	Screw Pack (12-)	1	Yes
	C908	Strike Pack LHRB (C908)3	1	Yes
	C908	Strike Pack RHRB (C908) <sup>3</sup>	1	Yes

Specify finish
 Specify function

3. Specify hand



The warranty on SARGENT<sup>®</sup> products becomes void if the product is modified in any way, regardless of whether the modification causes or contributes to any alleged defect. If a SARGENT product is modified it may no longer meet industry certification and quality control standards applicable to the original product and is no longer a genuine SARGENT product.

Copyright ©2017-2018 Sargent Manufacturing Company, an ASSA ABLOY Group company. All rights reserved. Reproduction in whole or in part without the express written permission of Sargent Manufacturing Company is prohibited.

#### 900 Series Mortise Locks 904, 910, 940, 944

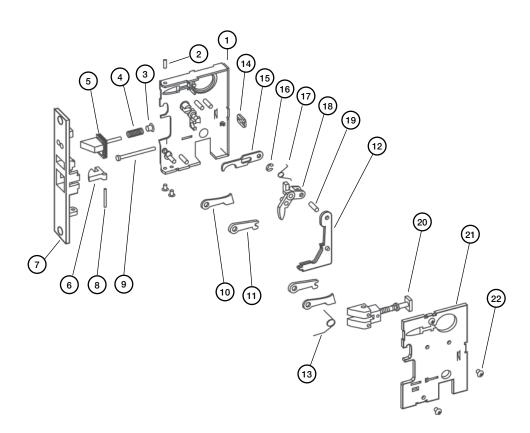


Item	Part No.	Description	Qty.	Sellable
1	99-2351	Case Assy	1	No
2	01-0273	Roll Pin	1	Yes
3	99-0072	Guard Bolt Eyelet	1	Yes
4	99-0057	Guard Bolt Spring	1	Yes
5	99-0279	Guard Bolt Assy LHRB	1	Vee
5	99-0280	Guard Bolt Assy RHRB	1	Yes
6	99-0075	Anti-Friction Latchbolt	1	Yes
7	99-0216	Front RHRB <sup>1</sup>	1	No
	99-0217	Front LHRB <sup>1</sup>	1	No
8	99-0098	Pivot Pin Anti-Friction Latchbolt	1	Yes
9	99-0078	Cylinder Set Screw	1	Yes
10	99-0076	Slide Spacer	2	Yes
11	99-0058	Slide Guide	2	Yes
12	99-2059	Lever Slide Assembly	1	Yes

Item	Part No.	Description	Qty.	Sellable
13	99-0061	Spring Thumbpiece Lever	1	No
14	99-0236	Cylinder Screw Support	1	Yes
15	99-0060	Guard Bolt Lever	1	Yes
16	01-0098	Retaining Ring	1	Yes
17	99-0063	Spring Guard Bolt Lver	1	Yes
18	99-2389	Latchbolt Lever Assembly	1	Yes
19	99-0212	Pivot Pin Lever Slide	1	Yes
20	99-2247	Latchbolt Assembly	1	Yes
21	99-2361	Cap Assembly	1	No
22	01-1142	Case Screw #8-32 x 1/4	5	No

1. Specify finish

Note: Items 5 and 15 to be sold as a set only.



70

The warranty on SARGENT<sup>®</sup> products becomes void if the product is modified in any way, regardless of whether the modification causes or contributes to any alleged defect. If a SARGENT product is modified it may no longer meet industry certification and quality control standards applicable to the original product and is no longer a genuine SARGENT product.

## SARGENT ASSA ABLOY

Item	Part No.	Description	Qty.	Sellable
1	99-2351	Case Assy	1	No
2	01-0273	Roll Pin	1	Yes
3	99-0072	Guard Bolt Eyelet	1	Yes
4	99-0057	Guard Bolt Spring	1	Yes
5	99-0279	Guard Bolt Assy LHRB	1	Yes
5	99-0280	Guard Bolt Assy RHRB	1	Yes
6	99-0075	Anti-Friction Latchbolt	1	Yes
7	99-0216	Front RHRB <sup>1</sup>	1	No
	99-0217	Front LHRB <sup>1</sup>	1	No
8	99-0098	Pivot Pin Anti-Friction Latchbolt	1	Yes
9	99-2247	Latchbolt Assembly	1	Yes
10	01-1142	Case Screw #8-32 x 1/4	5	Yes
11	99-0076	Slide Spacer	2	Yes
12	99-0208	Locking Lever	1	Yes
13	01-0074	Retaining Ring	1	Yes
14	77-1165	Spring Stop Works	2	Yes
15	99-0060	Guard Bolt Lever	1	Yes
16	77-1040	Button Tail Stop Works	1	No
17	01-0098	Retaining Ring	1	Yes
18	99-0058	Slide Guide	2	Yes
19	99-0063	Spring Guard Bolt Lever	1	Yes
20	99-2385	Latchbolt Lever Assembly	1	Yes
21	99-2059	Lever Slide Assembly	1	Yes
22	99-0212	Pivot Pin Lever Slide	1	Yes
23	99-0206	Knob Hub	1	Yes
24	99-0061	Spring Thumbpiece Lever	1	Yes
25	99-0236	Cylinder Screw Support	1	Yes
26	99-0078	Cylinder Set Screw	1	Yes
27	99-2361	Cap Assembly	1	No

1. Specify finish

Notes:

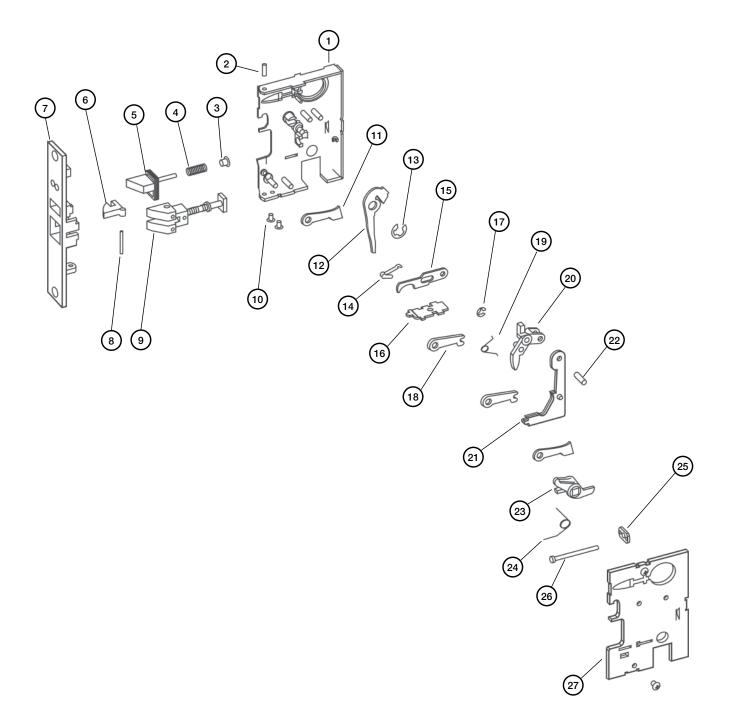
Items 5 and 15 to be sold as a set only.

• For 8313 x ET or 8913 x ET, use 915 Mortise Assembly.

The warranty on SARGENT<sup>®</sup> products becomes void if the product is modified in any way, regardless of whether the modification causes or contributes to any alleged defect. If a SARGENT product is modified it may no longer meet industry certification and quality control standards applicable to the original product and is no longer a genuine SARGENT product.

Copyright ©2017-2018 Sargent Manufacturing Company, an ASSA ABLOY Group company. All rights reserved. Reproduction in whole or in part without the express written permission of Sargent Manufacturing Company is prohibited.





Note: Items 5 and 15 to be sold as a set only.

72

The warranty on SARGENT<sup>®</sup> products becomes void if the product is modified in any way, regardless of whether the modification causes or contributes to any alleged defect. If a SARGENT product is modified it may no longer meet industry certification and quality control standards applicable to the original product and is no longer a genuine SARGENT product.

Item	Part No.	Description	Qty.	Sellable
1	99-2351	Case Assy	1	No
2	01-0273	Roll Pin	1	Yes
3	99-0072	Guard Bolt Eyelet	1	Yes
4	99-0057	Guard Bolt Spring	1	Yes
5	99-0279	Guard Bolt Assy LHRB	1	Yes
5	99-0280	Guard Bolt Assy RHRB	1	Yes
6	99-0075	Anti-Friction Latchbolt	1	Yes
7	99-0216	Front RHRB <sup>1</sup>	1	No
7	99-0217	Front LHRB <sup>1</sup>	1	No
8	99-0098	Pivot Pin Anti-Friction Latchbolt	1	Yes
9	99-2247	Latchbolt Assembly	1	Yes
10	01-1142	Case Screw #8-32 x 1/4	5	Yes
11	99-0076	Slide Spacer	2	Yes
15	99-0060	Guard Bolt Lever	1	Yes
17	01-0098	Retaining Ring	1	Yes
18	99-0058	Slide Guide	2	Yes
19	99-0063	Spring Guard Bolt Lever	1	Yes
20	99-2385	Latchbolt Lever Assembly	1	Yes
21	99-2059	Lever Slide Assembly	1	Yes
22	99-0212	Pivot Pin Lever Slide	1	Yes
23	99-0206	Knob Hub	1	Yes
24	99-0061	Spring Thumbpiece Lever	1	Yes
25	99-0236	Cylinder Screw Support	1	Yes
26	99-0078	Cylinder Set Screw	1	Yes
27	99-2361	Cap Assembly	1	No
-	68-2597	Bridge Rectifier Pack <sup>2</sup>	1	Yes

1. Specify finish

2. Use with 975 and 976 only

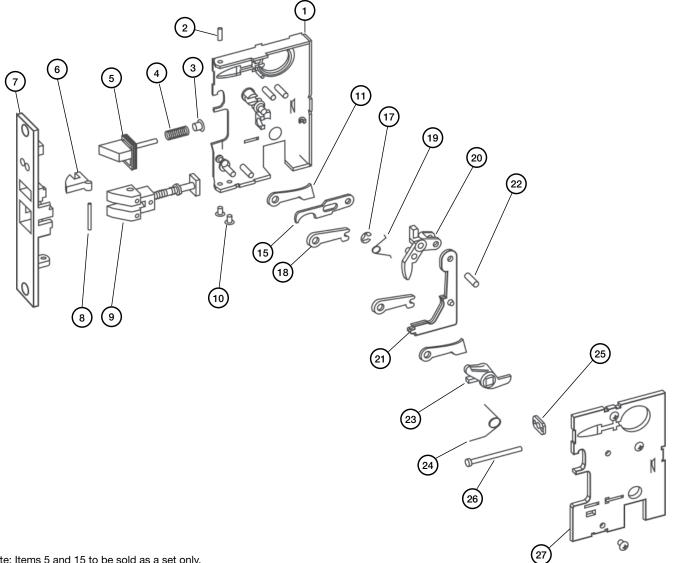
Note: Items 5 and 15 to be sold as a set only.

The warranty on SARGENT<sup>®</sup> products becomes void if the product is modified in any way, regardless of whether the modification causes or contributes to any alleged defect. If a SARGENT product is modified it may no longer meet industry certification and quality control standards applicable to the original product and is no longer a genuine SARGENT product.

Copyright ©2017-2018 Sargent Manufacturing Company, an ASSA ABLOY Group company. All rights reserved. Reproduction in whole or in part without the express written permission of Sargent Manufacturing Company is prohibited. 73

900 Series Mortise Locks 915, 975, 976, 943





Note: Items 5 and 15 to be sold as a set only.

74

The warranty on SARGENT<sup>®</sup> products becomes void if the product is modified in any way, regardless of whether the modification causes or contributes to any alleged defect. If a SARGENT product is modified it may no longer meet industry certification and quality control standards applicable to the original product and is no longer a genuine SARGENT product.

SARGENT
ASSA ABLOY

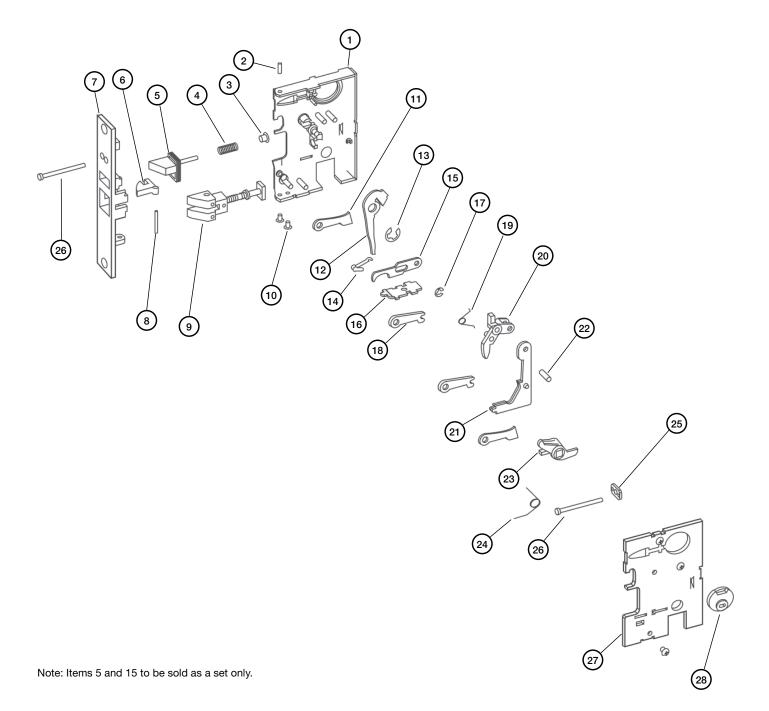
Item	Part No.	Description	Qty.	Sellable	
1	99-2352	Case Assy LHRB	- 1	No	
99-2351		Case Assy RHRB		NO	
2	01-0273	Roll Pin	1	Yes	
3	99-0072	Guard Bolt Eyelet	1	Yes	
4	99-0057	Guard Bolt Spring	1	Yes	
	99-0279	Guard Bolt Assy LHRB	1	Yes	
5	99-0280	Guard Bolt Assy RHRB	1	Yes	
6	99-0075	Anti-Friction Latchbolt	1	Yes	
-	99-0226	Front LHRB <sup>1</sup>	1	No	
7	99-0227	Front RHRB <sup>1</sup>	1	No	
8	99-0098	Pivot Pin Anti-Friction Latchbolt	1	Yes	
9	99-2247	Latchbolt Assembly	1	Yes	
10	01-1142	Case Screw #8-32 x 1/4	5	Yes	
11	99-0076	Slide Spacer	2	Yes	
12	99-0208	Locking Lever	1	Yes	
13	01-0074	Retaining Ring	1	Yes	
14	77-1165	Spring Stop Works	2	Yes	
15	99-0060	Guard Bolt Lever	1	Yes	
16	77-1040	Button Tail Stop Works	1	No	
17	01-0098	Retaining Ring	1	Yes	
18	99-0058	Slide Guide	2	Yes	
19	99-0063	Spring Guard Bolt Lever	1	Yes	
00	99-2387	Latchbolt Lever Assembly LHRB	1	Yes	
20	99-2388	Latchbolt Lever Assembly RHRB	1	Yes	
21	99-2059	Lever Slide Assembly	1	Yes	
22	99-0212	Pivot Pin Lever Slide	1	Yes	
23	99-0206	Knob Hub	1	Yes	
24	99-0061	Spring Thumbpiece Lever	1	Yes	
25	99-0236	Cylinder Screw Support	1	Yes	
26	99-0078	Cylinder Set Screw	2	Yes	
07	99-2361	Cap Assembly LHRB	1	No	
27	99-2362	Cap Assembly RHRB	1	No	
28	13-2162	Cylinder Attachment	1	Yes	

1. Specify finish

Note: Items 5 and 15 to be sold as a set only.

The warranty on SARGENT<sup>®</sup> products becomes void if the product is modified in any way, regardless of whether the modification causes or contributes to any alleged defect. If a SARGENT product is modified it may no longer meet industry certification and quality control standards applicable to the original product and is no longer a genuine SARGENT product.





76

The warranty on SARGENT<sup>®</sup> products becomes void if the product is modified in any way, regardless of whether the modification causes or contributes to any alleged defect. If a SARGENT product is modified it may no longer meet industry certification and quality control standards applicable to the original product and is no longer a genuine SARGENT product.

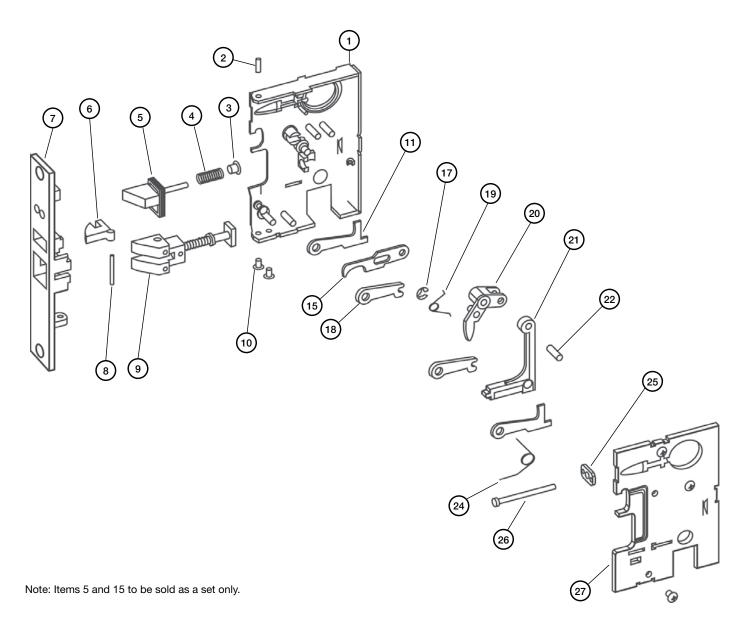
Item	Part No.	Description	Qty.	Sellable
1	99-2351	Case Assy	1	No
2	01-0273	Roll Pin	1	Yes
3	99-0072	Guard Bolt Eyelet 1		Yes
4	99-0057	Guard Bolt Spring	1	Yes
5	99-0279	Guard Bolt Assy LHRB	1	Yes
5	99-0280	Guard Bolt Assy RHRB	1	Yes
6	99-0075	Anti-Friction Latchbolt	1	Yes
7	99-0216	Front RHRB <sup>1</sup>	1	No
1	99-0217	Front LHRB <sup>1</sup>	1	No
8	99-0098	Pivot Pin Anti-Friction Latchbolt	1	Yes
9	99-2247	Latchbolt Assembly 1		Yes
10	01-1142	Case Screw #8-32 x 1/4	5	Yes
11	99-0088	Thumb Piece Lever	2	Yes
15	99-0060	Guard Bolt Lever	1	Yes
17	01-0098	Retaining Ring	1	Yes
18	99-0058	Slide Guide	2	Yes
19	99-0063	Spring Guard Bolt Lever	1	Yes
20	99-2385	Latchbolt Lever Assembly	1	Yes
21	99-2050	Lever Slide Assembly	1	Yes
22	99-0212	Pivot Pin Lever Slide	1	Yes
24	99-0061	Spring Thumbpiece Lever	1	Yes
25	99-0236	Cylinder Screw Support	1	Yes
26	99-0078	Cylinder Set Screw	1	Yes
27	99-2361	Cap Assembly	1	No

1. Specify finish

Note: Items 5 and 15 to be sold as a set only.

The warranty on SARGENT<sup>®</sup> products becomes void if the product is modified in any way, regardless of whether the modification causes or contributes to any alleged defect. If a SARGENT product is modified it may no longer meet industry certification and quality control standards applicable to the original product and is no longer a genuine SARGENT product.





78

The warranty on SARGENT<sup>®</sup> products becomes void if the product is modified in any way, regardless of whether the modification causes or contributes to any alleged defect. If a SARGENT product is modified it may no longer meet industry certification and quality control standards applicable to the original product and is no longer a genuine SARGENT product.

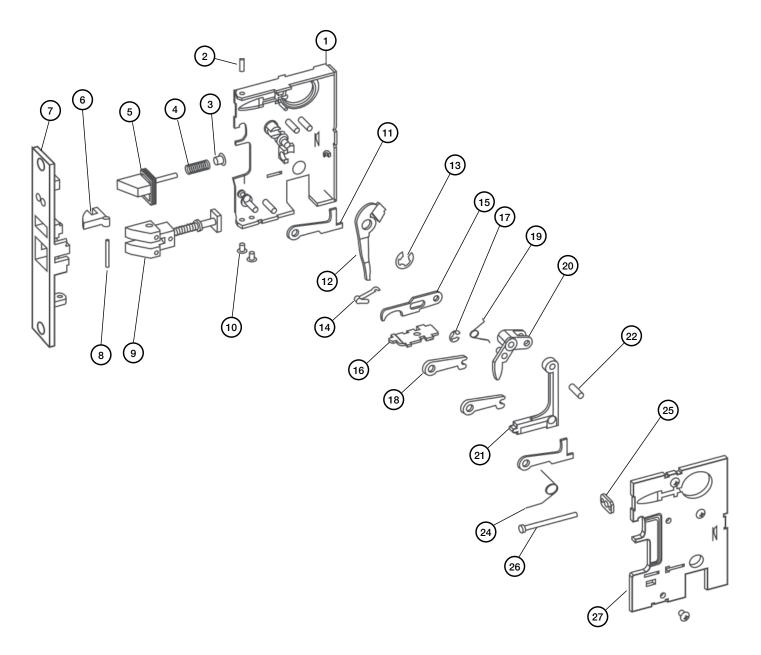
Item	Part No.	Description	Qty.	Sellable
1	99-2351	Case Assy RHRB	1	No
1	99-2352	Case Assy LHRB	No	
2	01-0273	Roll Pin	Yes	
3	99-0072	Guard Bolt Eyelet	1	Yes
4	99-0057	Guard Bolt Spring	1	Yes
5	99-0279	Guard Bolt Assy LHRB	1	Yes
5	99-0280	Guard Bolt Assy RHRB	1	Yes
6	99-0075	Anti-Friction Latchbolt	1	Yes
7	99-0216	Front RHRB <sup>1</sup>	1	No
1	99-0217	Front LHRB <sup>1</sup>	1	No
8	99-0098	Pivot Pin Anti-Friction Latchbolt	1	Yes
9	99-2247	Latchbolt Assembly	1	Yes
10	01-1142	Case Screw #8-32 x 1/4	5	Yes
11	99-0088	Thumb Piece Lever	2	Yes
12	99-0208	Locking Lever	1	Yes
13	01-0074	Retaining Ring	1	Yes
14	77-1165	Spring Stop Works	2	Yes
15	99-0060	Guard Bolt Lever	1	Yes
16	77-1040	Button Tail Stop Works	1	No
17	01-0098	Retaining Ring	1	Yes
18	99-0058	Slide Guide	2	Yes
19	99-0063	Spring Guard Bolt Lever	1	Yes
20	99-2385	Latchbolt Lever Assembly	1	Yes
21	99-2050	Lever Slide Assembly	1	Yes
22	99-0212	Pivot Pin Lever Slide	1	Yes
24	99-0061	Spring Thumbpiece Lever	1	Yes
25	99-0236	Cylinder Screw Support	1	Yes
26	99-0078	Cylinder Set Screw	1	Yes
27	99-2361	Cap Assembly	1	No

1. Specify finish

Note: Items 5 and 15 to be sold as a set only.

The warranty on SARGENT<sup>®</sup> products becomes void if the product is modified in any way, regardless of whether the modification causes or contributes to any alleged defect. If a SARGENT product is modified it may no longer meet industry certification and quality control standards applicable to the original product and is no longer a genuine SARGENT product.





Note: Items 5 and 15 to be sold as a set only.

80

The warranty on SARGENT<sup>®</sup> products becomes void if the product is modified in any way, regardless of whether the modification causes or contributes to any alleged defect. If a SARGENT product is modified it may no longer meet industry certification and quality control standards applicable to the original product and is no longer a genuine SARGENT product.

Item	Part No.	Description	Qty.	Sellable
1	99-2352	Case Assy LHRB	1	No
I	99-2351 Case Assy RHRB		1	No
2	01-0273	Roll Pin	1	Yes
3	99-0072	Guard Bolt Eyelet	1	Yes
4	99-0057	Guard Bolt Spring	1	Yes
F	99-0279	Guard Bolt Assy LHRB	1	Yes
5	99-0280	Guard Bolt Assy RHRB	1	Yes
6	99-0075	Anti-Friction Latchbolt	1	Yes
7	99-0216	Front RHRB <sup>1</sup>	1	No
7	99-0217	Front LHRB <sup>1</sup>	1	No
8	99-0098	Pivot Pin Anti-Friction Latchbolt	1	Yes
9	99-2247	Latchbolt Assembly	1	Yes
10	01-1142	Case Screw #8-32 x 1/4	5	Yes
11	99-0088	Thumb Piece Lever	2	Yes
12	99-0208	Locking Lever	1	Yes
13	01-0074	Retaining Ring	1	Yes
14	77-1165	Spring Stop Works	2	Yes
15	99-0060	Guard Bolt Lever	1	Yes
16	77-1040	Button Tail Stop Works	1	No
17	01-0098	Retaining Ring	1	Yes
18	99-0058	Slide Guide	2	Yes
19	99-0063	Spring Guard Bolt Lever	1	Yes
00	99-2387	Latchbolt Lever Assembly LHRB	1	Yes
20	99-2388	Latchbolt Lever Assembly RHRB	1	Yes
21	99-2050	Lever Slide Assembly	1	Yes
22	99-0212	Pivot Pin Lever Slide	1	Yes
24	99-0061	Spring Thumbpiece Lever	1	Yes
25	99-0236	Cylinder Screw Support	1	Yes
26	99-0078	Cylinder Set Screw	1	Yes
	99-2361	Cap Assembly LHRB	1	No
27	99-2362	Cap Assembly RHRB	1	No
28	13-2162	Cylinder Attachment	1	Yes

1. Specify finish

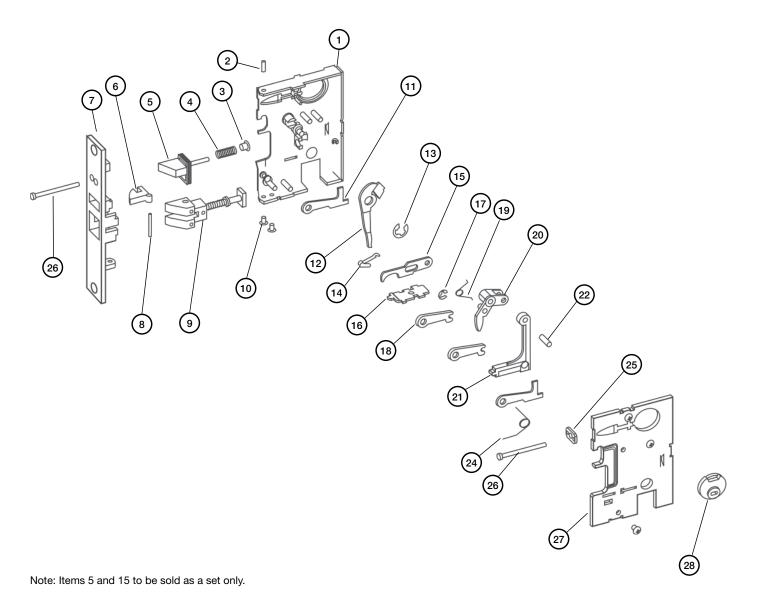
Note: Items 5 and 15 to be sold as a set only.

The warranty on SARGENT<sup>®</sup> products becomes void if the product is modified in any way, regardless of whether the modification causes or contributes to any alleged defect. If a SARGENT product is modified it may no longer meet industry certification and quality control standards applicable to the original product and is no longer a genuine SARGENT product.

Copyright ©2017-2018 Sargent Manufacturing Company, an ASSA ABLOY Group company. All rights reserved. Reproduction in whole or in part without the express written permission of Sargent Manufacturing Company is prohibited.

81





A8231:C 3/18

82

The warranty on SARGENT<sup>®</sup> products becomes void if the product is modified in any way, regardless of whether the modification causes or contributes to any alleged defect. If a SARGENT product is modified it may no longer meet industry certification and quality control standards applicable to the original product and is no longer a genuine SARGENT product.

Assembly No.	Description	Option	Sellable
68-2702	Wide Stile E Rail Assembly*		Yes
68-2703	Wide Stile F Rail Assembly*		Yes
68-2704	Wide Stile G Rail Assembly*		Yes
68-2705	Wide Stile J Rail Assembly*	(12-)	Yes
68-2724	Narrow Stile E Rail Assembly*	Fire Rated	Yes
68-2725	Narrow Stile F Rail Assembly*		Yes
68-2726	Narrow Stile G Rail Assembly*		Yes
68-2727	Narrow Stile J Rail Assembly*		Yes

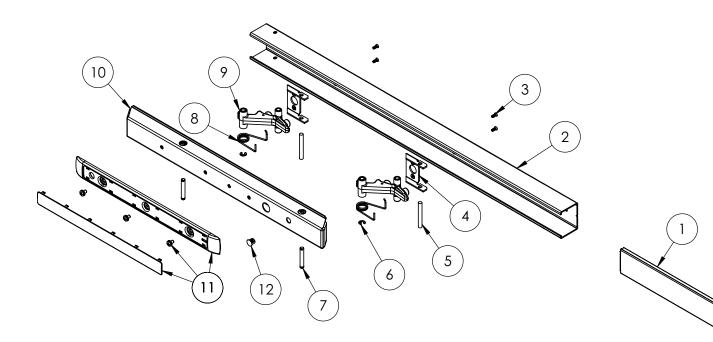
Item	Assy No.	Part No.	Description	Qty	Sellable
		68-0550	Mounting Rail Insert Wide(E)*		Yes
		68-0549	Mounting Rail Insert Wide(F)*		Yes
1		68-0554	Mounting Rail Insert Wide(J)*		Yes
1		68-0551	Mounting Rail Insert Wide(G)*	1	Yes
		68-1375	Mounting Rail Insert Narrow(E, F)*		Yes
		68-0553	Mounting Rail Insert Narrow(J)*		Yes
		68-0552	Mounting Rail Insert Narrow(G)*		Yes
		68-0950	Mounting Rail Wide(E)*		Yes
		68-0952	Mounting Rail Wide(F)*		Yes
		68-0948	Mounting Rail Wide(J)*		Yes
2		68-0949	Mounting Rail Wide(G)*	1	Yes
2		68-0958	Mounting Rail Narrow(E)*		Yes
		68-0955	Mounting Rail Narrow(F)*		Yes
	See Chart	68-0956	Mounting Rail Narrow(J)*		Yes
	Above	68-0957	Mounting Rail Narrow(G)*		Yes
3		01-1236	#6-32x 3/8" PH FL U'Cut	4	Yes
4		68-0943	Bracket	2	Yes
5		68-0945	Pivot Pin	2	Yes
6		01-0098	Retainer Ring	2	Yes
7		68-0229	Pivot Pin, Push Rail*	2	Yes
8		68-0236	Spring, Rail Arm	2	Yes
9		68-3609	Connecting Arm Assembly	2	Yes
		68-0615	Push Rail (E)*		Yes
10		68-0618	Push Rail (F)*	4	Yes
10	10	68-0616	Push Rail (J)*	1	Yes
		68-0617	Push Rail (G)*		Yes
11	]	809	TouchPad Assembly	1	Yes
12		01-4537	Standard Hole Plug	1	Yes

\*Specify Finish

83

The warranty on SARGENT<sup>®</sup> products becomes void if the product is modified in any way, regardless of whether the modification causes or contributes to any alleged defect. If a SARGENT product is modified it may no longer meet industry certification and quality control standards applicable to the original product and is no longer a genuine SARGENT product.





#### Assembly 68-2703 Shown Above

84

The warranty on SARGENT<sup>®</sup> products becomes void if the product is modified in any way, regardless of whether the modification causes or contributes to any alleged defect. If a SARGENT product is modified it may no longer meet industry certification and quality control standards applicable to the original product and is no longer a genuine SARGENT product.

Assembly No.	Description	Option	Sellable
68-5542	Wide Stile E Rail Assembly*		Yes
68-3212	Wide Stile F Rail Assembly*		Yes
68-3211	Wide Stile G Rail Assembly*		Yes
68-3213	Wide Stile J Rail Assembly*	(12-56-)	Yes
68-5578	Narrow Stile E Rail Assembly*	(56-)	Yes
68-3217	Narrow Stile F Rail Assembly*		Yes
68-3216	Narrow Stile G Rail Assembly*		Yes
68-3218	Narrow Stile J Rail Assembly*		Yes

Item	Assy No.	Part No.	Description	Qty	Sellable
		68-0550	Mounting Rail Insert Wide(E)*		Yes
		68-0549	Mounting Rail Insert Wide(F)*		Yes
		68-0554	Mounting Rail Insert Wide(J)*	]	Yes
1		68-0551	Mounting Rail Insert Wide(G)*	1	Yes
		68-1375	Mounting Rail Insert Narrow(E, F)*		Yes
		68-0553	Mounting Rail Insert Narrow(J)*	]	Yes
		68-0552	Mounting Rail Insert Narrow(G)*		Yes
		68-0950	Mounting Rail Wide(E)*		Yes
		68-0952	Mounting Rail Wide(F)*		Yes
		68-0948	Mounting Rail Wide(J)*	]	Yes
~		68-0949	Mounting Rail Wide(G)*	]	Yes
2		68-0958	Mounting Rail Narrow(E)*	1	Yes
		68-0955	Mounting Rail Narrow(F)*		Yes
		68-0956 N	Mounting Rail Narrow(J)*	1	Yes
		68-0957	Mounting Rail Narrow(G)*	1	Yes
	See Chart	M56AE	Rail Motor Kit, E		Yes
0	Above	M56AF	Rail Motor Kit, F		Yes
3		M56AJ	Rail Motor Kit, J	1	Yes
		M56AG	Rail motor Kit, G	1	Yes
4		68-0229	Pivot Pin, Push Rail*	2	Yes
5		68-0236	Spring, Rail Arm	2	Yes
6		01-0098	Retaining Ring	2	Yes
7		809	TouchPad Assembly	1	Yes
		68-0615	Standard Push Rail, E*		Yes
•		68-0618	Standard Push Rail, F*		Yes
8		68-0616	Standard Push Rail, J*	1	Yes
		68-0617	Standard Push Rail, G*	1	Yes
9		68-3609	Connecting Arm Assembly	1	Yes
10		52-1261	56- Input Harness Assembly	2	Yes
11		01-1236	#6-32x3/8" PH FL U'CUT	4	Yes
12		68-0945	Pivot Pin	1	Yes
13		68-0943	Bracket	1	Yes

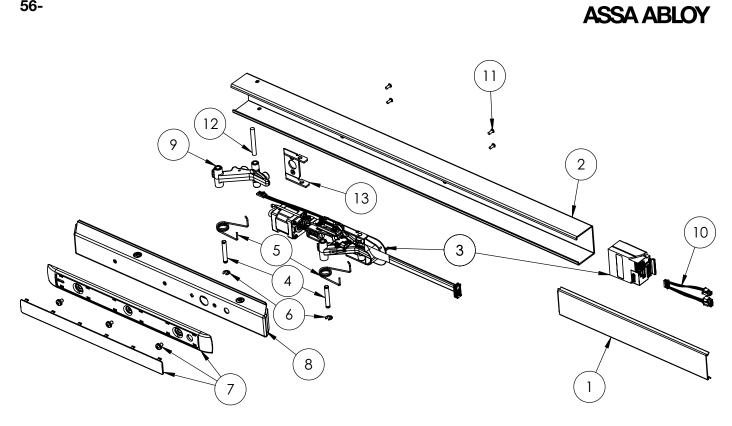
#### All Related HK- Assemblies Listed Below

Option Code	E Wide	F Wide	J Wide	G Wide	E Narrow	F Narrow	J Narrow	G Narrow	Sellable
19-56-HK-*	68-5515	68-5516	68-5517	68-5518	68-5602	68-5603	68-5604	68-5605	Yes
53-56-HK-*	68-5554*	68-5555*	68-5556*	68-5557*	68-5594*	68-5595*	68-5596*	68-5597*	Yes
53-55-56-HK-*	68-5558*	68-5559	68-5560	68-5561*	68-5598*	68-5599*	68-5600*	68-5601*	Yes
19-53-56-HK-*	68-5519*	68-5520*	68-5521*	68-5522*	68-5610*	68-5611*	68-5612*	68-5613*	Yes
19-53-55-56-HK- *	68-5538*	68-5539*	68-5540*	68-5541*	68-5614*	68-5615*	68-5616*	68-5617*	Yes

Parts 3-13 Available as Assembly No. 52-3541 for E, 52-3542 for F, 52-3543 for J, 52-3544 for G \*Specify Finish

The warranty on SARGENT<sup>®</sup> products becomes void if the product is modified in any way, regardless of whether the modification causes or contributes to any alleged defect. If a SARGENT product is modified it may no longer meet industry certification and quality control standards applicable to the original product and is no longer a genuine SARGENT product.

Copyright ©2017-2018 Sargent Manufacturing Company, an ASSA ABLOY Group company. All rights reserved. Reproduction in whole or in part without the express written permission of Sargent Manufacturing Company is prohibited. 85



Assembly 68-5578 Shown Above

A8231:C 3/18

86

The warranty on SARGENT<sup>®</sup> products becomes void if the product is modified in any way, regardless of whether the modification causes or contributes to any alleged defect. If a SARGENT product is modified it may no longer meet industry certification and quality control standards applicable to the original product and is no longer a genuine SARGENT product.

Copyright ©2017-2018 Sargent Manufacturing Company, an ASSA ABLOY Group company. All rights reserved. Reproduction in whole or in part without the express written permission of Sargent Manufacturing Company is prohibited.

**SARGENT**<sup>®</sup>



Assembly No.	Description	Option	Sellable
68-6098	Wide Stile E Rail Assembly*		Yes
68-3780	Wide Stile F Rail Assembly*		Yes
68-3781	Wide Stile G Rail Assembly*		Yes
68-3782	Wide Stile J Rail Assembly*	(50)	Yes
68-6100	Narrow Stile E Rail Assembly*	(59-)	Yes
68-3788	Narrow Stile F Rail Assembly*	-	Yes
68-3789	Narrow Stile G Rail Assembly*		Yes
68-3790	Narrow Stile J Rail Assembly*		Yes
68-6099	Wide Stile E Rail Assembly*		Yes
68-3784	Wide Stile F Rail Assembly*		Yes
68-3785	Wide Stile G Rail Assembly*		Yes
68-3786	Wide Stile J Rail Assembly*		Yes
68-6101	Narrow Stile E Rail Assembly*	(12-59-)	Yes
68-3792	Narrow Stile F Rail Assembly*		Yes
68-3793	Narrow Stile G Rail Assembly*	]	Yes
68-3794	Narrow Stile J Rail Assembly*	]	Yes

Item	Assy No.	Part No.	Description	Qty	Sellable	Item	Assy No.	Part No.	Description	Qty	Sellable
1		809	TouchPad Assembly	1	Yes			68-1045	Mounting Rail, E Narrow*		Yes
		68-1027	Push Rail, E*		No			68-1042	Mounting Rail, F		Yes
		68-1030	Push Rail, F*	1	Yes			00-1042	Narrow*		Tes
2		68-1028	Push Rail, G*	I	Yes			68-1043	Mounting Rail, J		Yes
		68-1029	Push Rail, J*		Yes			00 1040	Narrow*		100
3		68-0582	Lockdown Cam <sup>1</sup>	1	Yes			68-1044	Mounting Rail, G		Yes
4		01-4537	Standard Hole Plug	1	Yes	22		68-0950	Narrow* Mounting Rail, E	1	Yes
5		01-0098	Retaining Ring	2	Yes				Wide*		
6		68-0229	Pivot Pin, Push Rail*	2	Yes			68-1058	Mounting Rail, F Wide*		Yes
7		68-1049	Rubber Cushion	1	No			68-1059	Mounting Rail, J		Yes
8		68-1039	Support Plate	1	No				Wide*		
9		52-1701	59- Wire Guide	1	Yes			68-1060	Mounting Rail, G Wide*		Yes
10		68-0236	Spring, Rail Arm	2	Yes				Insert Assembly,		
11	See Chart	68-0945	Pivot Pin	2	Yes		See Chart	68-6090	E Wide		No
12	Above	01-0711	Flanged Nyliner	8	Yes		Above		Insert Assembly,		
13		52-4765	59- Connecting Arm	1	No			68-6091	F Wide		No
14		68-0943	Bracket	1	Yes			68-6092	J Wide		No
15		52-0935	Wire Barrier	1	Yes				Insert Assembly,		
		52-4733	59- Harness Sub- Plate Assembly		No	23		68-6093	G Wide Insert Assembly,	1	No
16		52-4734	59- Harness Sub- Plate Assembly	1	No			68-6097	E Narrow		No
17		01-0610	Wave Spring Washer <sup>1</sup>	1	Yes			68-6094	Insert Assembly, F Narrow		No
18		68-0583	Lockdown	1	Yes			68-6095	Insert Assembly, J Narrow		No
19		01-4466	Button <sup>1</sup> Machine Screw	1	No			68-6096	Insert Assembly, G Narrow		No
20		01-1236	SEMS <sup>1</sup> #6-32X3/8" PH		Yes	24		52-1292	Harness Assembly	1	Yes
21		60 6107	FL U'Cut 6**		Vaa	24		52-1293	Harness	I	Yes
21		68-6127	Connecting Arm	1	Yes			02 1200	Assembly		103

\*Specify Finish

\*\*Qty is 6 in Sizes F J G, 4 in Size E

1. Do not use on any 12- Rail Assembly

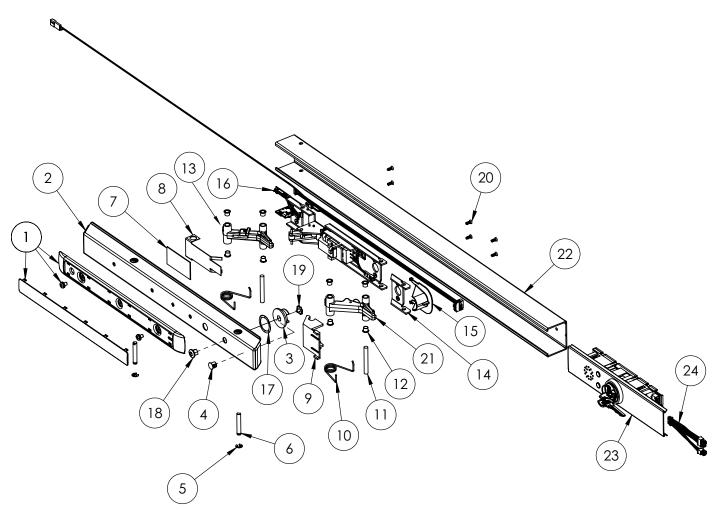
The warranty on SARGENT<sup>®</sup> products becomes void if the product is modified in any way, regardless of whether the modification causes or contributes to any alleged defect. If a SARGENT product is modified it may no longer meet industry certification and quality control standards applicable to the original product and is no longer a genuine SARGENT product.

ASSA ABLOY, the global leader in door opening solutions

Copyright ©2017-2018 Sargent Manufacturing Company, an ASSA ABLOY Group company. All rights reserved. Reproduction in whole or in part without the express written permission of Sargent Manufacturing Company is prohibited. 87

80 Series Rail Assemblies 12-59-59-





Assembly 68-3780 Shown Above

88

The warranty on SARGENT<sup>®</sup> products becomes void if the product is modified in any way, regardless of whether the modification causes or contributes to any alleged defect. If a SARGENT product is modified it may no longer meet industry certification and quality control standards applicable to the original product and is no longer a genuine SARGENT product.

# 80 Series Rail Assemblies Standard-Non-Fire Rated

## SARGENT ASSA ABLOY

Assembly No.	Description	Option	Sellable
68-2694	Wide Stile E Rail Assembly*		Yes
68-2695	Wide Stile F Rail Assembly*		Yes
68-2696	Wide Stile G Rail Assembly*		Yes
68-2697	Wide Stile J Rail Assembly*	Standard	Yes
68-2716	Narrow Stile E Rail Assembly*	Rails	Yes
68-2717	Narrow Stile F Rail Assembly*		Yes
68-2718	Narrow Stile G Rail Assembly*		Yes
68-2719	Narrow Stile J Rail Assembly*		Yes

Item	Assy No.	Part No.	Description	Qty	Sellable
		68-0550	Mounting Rail Insert Wide(E)*		Yes
		68-0549	Mounting Rail Insert Wide(F)*		Yes
		68-0554	Mounting Rail Insert Wide(J)*		Yes
1		68-0551	Mounting Rail Insert Wide(G)*	1	Yes
		68-1375	Mounting Rail Insert Narrow(E, F)*		Yes
		68-0553	Mounting Rail Insert Narrow(J)*		Yes
		68-0552	Mounting Rail Insert Narrow(G)*		Yes
2		01-1236	#6-32x3/8 PH FL U'Cut	4	Yes
		68-0950	Mounting Rail, E Wide*		Yes
		68-0952	Mounting Rail, F Wide*		Yes
		68-0948	Mounting Rail, J Wide*		Yes
		68-0949	Mounting Rail, G Wide*		Yes
3		68-0958	Mounting Rail, E Narrow*	1	Yes
		68-0955	Mounting Rail, F Narrow*		Yes
	0 <b>T</b>	68-0956	Mounting Rail, J Narrow*		Yes
	See Table Above	68-0957	Mounting Rail, G Narrow*		Yes
4	Above	68-0943	Bracket	2	Yes
5		68-3609	Connecting Arm Assembly	2	Yes
6		01-4466	Machine Screw SEMS <sup>1</sup>	1	Yes
7		68-0582	Lockdown Cam <sup>1</sup>	1	Yes
8		01-0610	Wave Spring Washer <sup>1</sup>	1	Yes
9		68-0236	Spring, Rail Arm	2	Yes
10		68-0945	Pivot Pin	2	Yes
11		01-0098	Retaining Ring	2	Yes
12		68-0229	Pivot Pin Push Rail*	2	Yes
13		68-0583	Lockdown Button <sup>1</sup>	1	Yes
14		809	Touch Pad Assembly	1	Yes
		68-0615	Push Rail, E*		Yes
10		68-0618	Push Rail, F*	4	Yes
15		68-0616	Push Rail, J*	1	Yes
		68-0617	Push Rail, G*		Yes

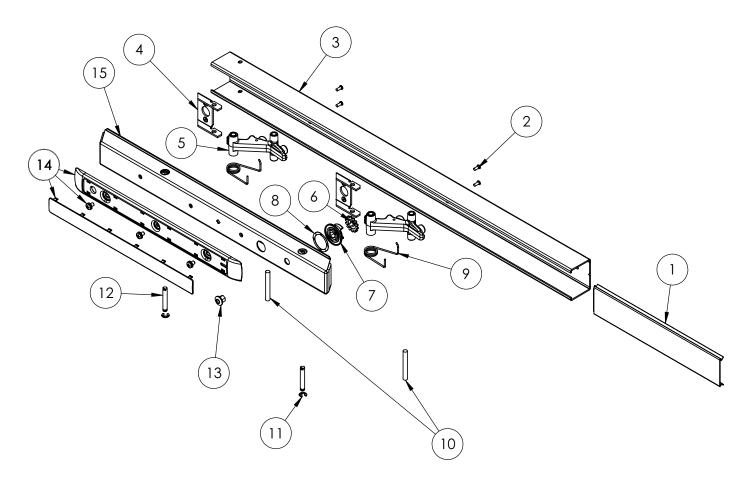
\*Specify Finish

1. Do not use on any 12- Rail Assembly

89

The warranty on SARGENT<sup>®</sup> products becomes void if the product is modified in any way, regardless of whether the modification causes or contributes to any alleged defect. If a SARGENT product is modified it may no longer meet industry certification and quality control standards applicable to the original product and is no longer a genuine SARGENT product.





Assembly 68-2695 Shown Above

90

The warranty on SARGENT<sup>®</sup> products becomes void if the product is modified in any way, regardless of whether the modification causes or contributes to any alleged defect. If a SARGENT product is modified it may no longer meet industry certification and quality control standards applicable to the original product and is no longer a genuine SARGENT product.

Assembly No.	Description	Option	Sellable
68-2698	Wide Stile E Rail Assembly*		Yes
68-2699	Wide Stile F Rail Assembly*	]	Yes
68-2700	Wide Stile G Rail Assembly*	]	Yes
68-2701	Wide Stile J Rail Assembly*	16-	Yes
68-2720	Narrow Stile E Rail Assembly*	10-	Yes
68-2721	Narrow Stile F Rail Assembly*	]	Yes
68-2722	Narrow Stile G Rail Assembly*	]	Yes
68-2723	Narrow Stile J Rail Assembly*		Yes

Item	Assy No.	Part No.	Description	Qty	Sellable
1		809	Touch Pad Assembly	1	Yes
		68-0615	Push Rail, E*		Yes
2		68-0618	Push Rail, F*		Yes
2		68-0616	Push Rail, J*	] '	Yes
		68-0617	Push Rail, G*		Yes
3		68-0943	Bracket	2	Yes
4		01-1236	CR-FHMS 6-32X3/8"	4	Yes
		68-0950	Mounting Rail, E Wide*		Yes
		68-0952	Mounting Rail, F Wide*	1	Yes
		68-0948	Mounting Rail, J Wide*	]	Yes
5		68-0949	Mounting Rail, G Wide*	] .	Yes
		68-0958	Mounting Rail, E Narrow*	] '	Yes
	See Table	68-0955	Mounting Rail, F Narrow*	]	Yes
		68-0956	Mounting Rail, J Narrow*		Yes
	Above	bove 68-0957 Mounting Rail, G Narrow*		]	Yes
		816-5	Insert Assembly, E Wide <sup>1*</sup>		Yes
		816-1	Insert Assembly, F Wide <sup>1*</sup>	]	Yes
		816-7	Insert Assembly, J Wide <sup>1*</sup>	]	Yes
6		816-4	Insert Assembly, G Wide <sup>1*</sup>	1	Yes
		816-2	Insert Assembly, E/F Narrow <sup>1*</sup>	]	Yes
		816-6	Insert Assembly, J Narrow1*	]	Yes
		816-3	Insert Assembly, G Narrow <sup>1*</sup>	1	Yes
7		68-0945	Pivot Pin	2	Yes
8		01-0098	Retaining Ring	2	Yes
9		68-0229	Pivot Pin, Push Rail*	2	Yes
10		68-0236	Spring, Rail Arm	2	Yes
11		68-3609	Connecting Arm Assembly	2	Yes
12		01-4537	Standard Hole Plug	1	Yes

\*Specify Finish

1. Do not use on any 12- Rail Assembly

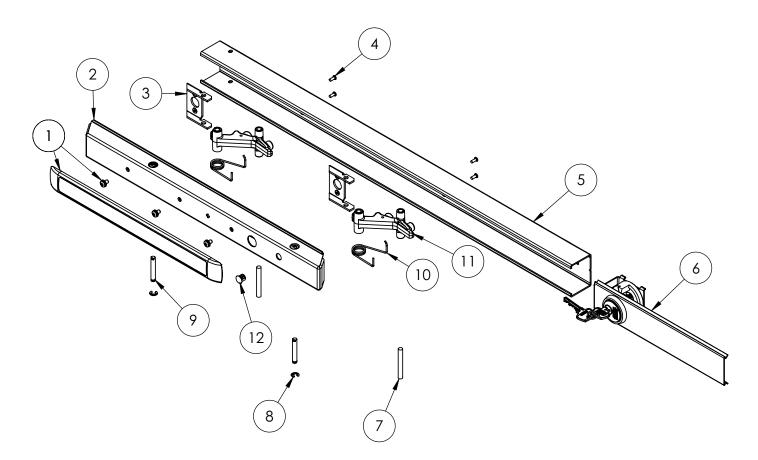
The warranty on SARGENT<sup>®</sup> products becomes void if the product is modified in any way, regardless of whether the modification causes or contributes to any alleged defect. If a SARGENT product is modified it may no longer meet industry certification and quality control standards applicable to the original product and is no longer a genuine SARGENT product.

Copyright ©2017-2018 Sargent Manufacturing Company, an ASSA ABLOY Group company. All rights reserved. Reproduction in whole or in part without the express written permission of Sargent Manufacturing Company is prohibited.

91

80 Series Rail Assemblies 16-





Assembly 68-2699 Shown Above

92

The warranty on SARGENT<sup>®</sup> products becomes void if the product is modified in any way, regardless of whether the modification causes or contributes to any alleged defect. If a SARGENT product is modified it may no longer meet industry certification and quality control standards applicable to the original product and is no longer a genuine SARGENT product.

L	SARGENT
	ASSA ABLOY

Assembly No.	Description	Option	Sellable		
68-2918	E Wide Rail Assembly*		Yes		
68-2919	F Wide Rail Assembly*		Yes		
68-2921	J Wide Rail Assembly*		Yes		
68-2920	G Wide Rail Assembly*	Wide Rail Assembly* 19-			
68-2905	E Narrow Rail Assembly*	19-	Yes		
68-2906	F Narrow Rail Assembly*	]	Yes		
68-2908	J Narrow Rail Assembly*	]	Yes		
68-2907	G Narrow Rail Assembly*		Yes		
68-2926	12- E Wide Rail Assembly*		Yes		
68-2927	12- F Wide Rail Assembly*		Yes		
68-2929	12- J Wide Rail Assembly*		Yes		
68-2928	12- G Wide Rail Assembly*	12-19-	Yes		
68-2913	12- E Narrow Rail Assembly*	12-19-	Yes		
68-2914	12- F Narrow Rail Assembly*	]	Yes		
68-2916	12- J Narrow Rail Assembly*	]	Yes		
68-2915	12- G Narrow Rail Assembly*		Yes		

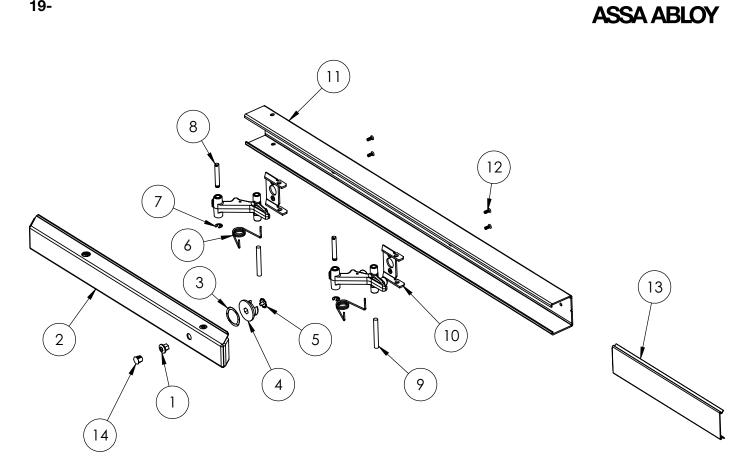
Item	Assy No.	Part No.	Description	Qty	Sellable
1		68-0583	Lockdown Button <sup>1</sup>	1	Yes
		68-0736	Push Rail, E*		Yes
2		68-0739	Push Rail, F*	1	Yes
2		68-0737	Push Rail, J*	I	Yes
		68-0738	Push Rail, G*		Yes
3	] [	01-0610	Wave Spring Washer <sup>1</sup>	1	Yes
4		68-0582	Lockdown Cam <sup>1</sup>	1	Yes
5	] (	01-4466	SEMS Machine Screw <sup>1</sup>	1	Yes
6	]	68-0236	Spring, Rail Arm	2	Yes
7	]	01-0098	Retaining Ring	2	Yes
8	See	68-0229	Pivot Pin, Push Rail	2	Yes
9	Table	68-0945	Pivot Pin, Mounting Rail	2	Yes
10	Above	68-0943	Bracket	2	Yes
		68-0950	Mounting Rail, E*		Yes
11		68-0952	Mounting Rail, F*	1	Yes
		68-0949	Mounting Rail, J*	I	Yes
		68-0948	Mounting Rail, G*		Yes
12	]	01-1236	#6-32X3/8" Machine Screw <sup>1</sup>	4	Yes
		68-0550	Mounting Rail Insert, E*		Yes
13		68-0549	Mounting Rail Insert, F*	1	Yes
13		68-0552	Mounting Rail Insert, J*	1	Yes
		68-0551	Mounting Rail Insert, G*		Yes
14		01-4537	Standard Hole Plug	1	Yes

\*Specify Finish

1. Do not use on any 12- Rail Assembly

93

The warranty on SARGENT<sup>®</sup> products becomes void if the product is modified in any way, regardless of whether the modification causes or contributes to any alleged defect. If a SARGENT product is modified it may no longer meet industry certification and quality control standards applicable to the original product and is no longer a genuine SARGENT product.



Assembly 68-2919 Shown Above

A8231:C 3/18

94

The warranty on SARGENT<sup>®</sup> products becomes void if the product is modified in any way, regardless of whether the modification causes or contributes to any alleged defect. If a SARGENT product is modified it may no longer meet industry certification and quality control standards applicable to the original product and is no longer a genuine SARGENT product.

Copyright ©2017-2018 Sargent Manufacturing Company, an ASSA ABLOY Group company. All rights reserved. Reproduction in whole or in part without the express written permission of Sargent Manufacturing Company is prohibited.

SARGENT

### 80 Series Rail Assemblies All Related AL- Assemblies

Option Code	F Wide	J Wide	G Wide	E Narrow	F Narrow	J Narrow	G Narrow	Sellable
AL-	68-4010	68-4011	68-4012	68-4025	68-4022	68-4023	68-4024	Yes
12-AL-	68-4018	68-4019	68-4020	68-4033	68-4030	68-4031	68-4032	Yes
19-AL-	68-4035	68-4036	68-4037	68-4050	68-4047	68-4048	68-4049	Yes
12-19-AL-	68-4043	68-4044	68-4045	68-4058	68-4055	68-4056	68-4057	Yes
53-AL-	68-4716	68-4717	68-4718	68-4723	68-4724	68-4725	68-4726	Yes
12-53-AL-	68-4720	68-4721	68-4722	68-4727	68-4728	68-4729	68-4730	Yes
19-53-AL-	68-4842	68-4843	68-4844	68-4849	68-4850	68-4851	68-4852	Yes
12-19-53-AL-	68-4846	68-4847	68-4848	68-4853	68-4854	68-4855	68-4856	Yes
53-55-AL-	68-4922	68-4923	68-4924	68-4929	68-4930	68-4931	68-4932	Yes
12-53-55-AL-	68-4926	68-4927	68-4928	68-4933	68-4934	68-4935	68-4936	Yes

Notes:

• Individual parts are available for sale for each of the assemblies above, contact factory for availability.

• Specify finish.

The warranty on SARGENT<sup>®</sup> products becomes void if the product is modified in any way, regardless of whether the modification causes or contributes to any alleged defect. If a SARGENT product is modified it may no longer meet industry certification and quality control standards applicable to the original product and is no longer a genuine SARGENT product.



### 80 Series Rail Assemblies All Related TL- Assemblies



Option Code	E Wide	F Wide	J Wide	G Wide	E Narrow	F Narrow	J Narrow	G Narrow	Sellable
TL-	68-5048	68-5049	68-5051	68-5050	68-5009	68-5010	68-5012	68-5011	Yes
16-TL-	68-5052	68-5053	68-5055	68-5054	68-5013	68-5014	68-5016	68-5015	Yes
12-TL-	68-5056	68-5057	68-5059	68-5058	68-5017	68-5018	68-5020	68-5019	Yes
TL- Inactive	68-5060	68-5061	68-5063	68-5062	N/A	N/A	N/A	N/A	Yes
TL- (8895 Only)	68-5164	68-5165	68-5167	68-5166	N/A	N/A	N/A	N/A	Yes
55-TL-(8895 Only)	68-5168	68-5169	68-5171	68-5170	N/A	N/A	N/A	N/A	Yes
55-56-TL-	68-5689	68-5173	68-5174	68-5172	68-5692	68-5176	68-5177	68-5175	Yes
16-55-56-TL-	68-5706	68-5707	68-5708	68-5709	68-5738	68-5739	68-5740	68-5741	Yes
55-56-HK-TL-	68-5722	68-5723	68-5724	68-5725	68-5754	68-5755	68-5756	68-5757	Yes
AL-TL-	N/A	68-5190	68-5191	68-5192	68-5199	68-5196	68-5197	68-5198	Yes
12-AL-TL-	N/A	68-5193	68-5194	68-5195	68-5203	68-5200	68-5201	68-5202	Yes
59-TL-	N/A	68-5178	68-5179	68-5180	N/A	68-5187	68-5188	68-5189	Yes
12-59-TL-	N/A	68-5181	68-5182	68-5183	N/A	68-5187	68-5188	68-5189	Yes
55-AL-TL-	N/A	68-5314	68-5315	68-5316	68-5323	68-5320	68-5321	68-5322	Yes
12-55-AL-TL-	N/A	68-5317	68-5318	68-5319	68-5327	68-5324	68-5325	68-5326	Yes
53-58-TL-	68-5252	68-5253	68-5254	68-5255	68-5264	68-5265	68-5266	68-5267	Yes
12-53-58-TL-	68-5260	68-5261	68-5262	68-5263	68-5272	68-5273	68-5274	68-5275	Yes
16-53-58-TL-	68-5256	68-5257	68-5258	68-5259	68-5268	68-5269	68-5270	68-5271	Yes
53-55-TL-	68-5228	68-5229	68-5230	68-5231	68-5240	68-5241	68-5242	68-5243	Yes
12-53-55-TL-	68-5236	68-5237	68-5238	68-5239	68-5248	68-5249	68-5250	68-5251	Yes
16-53-55-TL-	68-5232	68-5233	68-5234	68-5235	68-5244	68-5245	68-5246	68-5247	Yes
53-TL-	68-5204	68-5205	68-5206	68-5207	68-5216	68-5217	68-5218	68-5219	Yes
12-53-TL-	68-5208	68-5209	68-5210	68-5211	68-5220	68-5221	68-5222	68-5223	Yes
16-53-TL-	68-5212	68-5213	68-5214	68-5215	68-5224	68-5225	68-5226	68-5227	Yes
56-TL-	68-5691	68-5162	68-5163	68-5161	68-5688	68-5159	68-5160	68-5158	Yes
56-HK-TL-	68-5750	68-5751	68-5752	68-5753	68-5718	68-5719	68-5720	68-5721	Yes
16-56-TL-	68-5734	68-5735	68-5736	68-5737	68-5702	68-5703	68-5704	68-5705	Yes
57-TL-	N/A	68-5096	68-5098	68-5097	68-5102	68-5403	68-5105	68-5104	Yes
12-57-TL-	N/A	68-5099	68-5101	68-5100	68-5106	68-5107	68-5109	68-5108	Yes
55-57-TL-	N/A	68-5178	68-5179	68-5180	N/A	68-5181	68-5182	68-5186	Yes
12-55-57-TL-	N/A	68-5184	68-5185	68-5186	N/A	68-5187	68-5188	68-5189	Yes
55-58-TL-	68-5134	68-5135	68-5137	68-5136	68-514	68-5147	68-5149	68-5148	Yes
12-55-58-TL-	68-5142	68-5143	68-5145	68-5144	68-5154	68-5155	68-5157	68-5156	Yes
16-55-58-TL-	68-5138	68-5139	68-5141	68-5140	68-5150	68-5151	68-5153	68-5152	Yes
58-TL-	68-5110	68-5111	68-5113	68-5112	68-5122	68-5123	68-5125	68-5124	Yes
12-58-TL-	68-5118	68-5119	68-5121	68-5120	68-5130	68-5131	68-5133	68-5132	Yes
16-58-TL-	68-5114	68-5115	68-5117	68-5116	68-5126	68-5127	68-5129	68-5128	Yes

#### Notes:

· Individual parts are available for sale for each of the assemblies above, contact factory for availability.

• Specify finish.

96

The warranty on SARGENT<sup>®</sup> products becomes void if the product is modified in any way, regardless of whether the modification causes or contributes to any alleged defect. If a SARGENT product is modified it may no longer meet industry certification and quality control standards applicable to the original product and is no longer a genuine SARGENT product.

#### 80 Series Rail Assemblies All Related LP- Assemblies

### SARGENT ASSA ABLOY

Option Code	L	M	N	Sellable
LP	68-4242	68-4243	68-4244	Yes
12-LP	68-4250	68-4251	68-4252	Yes
16-LP	68-4246	68-4247	68-4248	Yes
58-LP	68-4340	68-4341	68-4342	Yes
12-58-LP	68-4344	68-4345	68-4346	Yes
19-58-LP	68-4348	68-4349	68-4350	Yes
12-19-58-LP	68-4352	68-4353	68-4354	Yes
56-TL-LP	68-5352	68-5353	68-5354	Yes
16-56-TL-LP	68-5796	68-5797	68-5798	Yes
56-HK-TL-LP	68-5808	68-5809	68-5810	Yes
55-56-TL-LP	68-5348	68-5349	68-5350	Yes
16-55-56-TL-LP	68-5799	68-5800	68-5801	Yes
55-56-HK-TL-LP	68-5811	68-5812	68-5813	Yes
58-TL-LP	68-5356	68-5357	68-5358	Yes
12-58-TL-LP	68-5360	68-5361	68-5362	Yes
55-58-TL-LP	68-5364	68-5365	68-5366	Yes
12-55-58-TL-LP	68-5368	68-5369	68-5370	Yes
19-LP	68-4292	68-4293	68-4294	Yes
12-19-LP	68-4300	68-4301	68-4302	Yes
16-19-LP	68-4296	68-4297	68-4298	Yes
55-LP	68-4305	68-4306	68-4307	Yes
12-55-LP	68-4309	68-4310	68-4311	Yes
19-55-LP	68-4313	68-4314	68-4315	Yes
12-19-55-LP	68-4317	68-4318	68-4319	Yes
55-56-LP	68-4322	68-4323	68-4324	Yes
19-55-56-LP	68-4326	68-4327	68-4328	Yes
16-55-56-LP	68-5769	68-5770	68-5771	Yes
16-19-55-56-LP	68-5775	68-5776	68-5777	Yes
55-56-HK-LP	68-5781	68-5782	68-5783	Yes
19-55-56-HK-LP	68-5787	68-5788	68-5789	Yes
56-LP	68-4331	68-4332	68-4333	Yes
19-56-LP	68-4335	68-4336	68-4337	Yes
16-56-LP	68-5766	68-5767	68-5768	Yes
16-19-56-LP	68-5772	68-5773	68-5774	Yes
56-HK-LP	68-5778	68-5779	68-5780	Yes
19-56-HK-LP	68-5784	68-5785	68-5786	Yes
55-58-LP	68-4357	68-4358	68-4359	Yes
12-55-58-LP	68-4361	68-4362	68-4363	Yes
19-55-58-LP	68-4365	68-4366	68-4367	Yes
12-19-55-58-LP	68-4369	68-4370	68-4371	Yes

Notes:

• Individual parts are available for sale for each of the assemblies above, contact factory for availability.

• Specify finish.

Copyright ©2017-2018 Sargent Manufacturing Company, an ASSA ABLOY Group company. All rights reserved. Reproduction in whole or in part without the express written permission of Sargent Manufacturing Company is prohibited. 97

### 80 Series Rail Assemblies All Related PL- Assemblies



Option Code	F Wide	J Wide	G Wide	E Narrow	F Narrow	J Narrow	G Narrow	Sellable
PL-57- (LHRB)	68-6180	68-6181	68-6182	68-6183	68-6196	68-6197	68-6198	Yes
PL-57- (RHRB)	68-6184	68-6185	68-6186	68-6187	68-6200	68-6201	68-6202	Yes
12-PL-57- (LHRB)	68-6188	68-6189	68-6190	68-6191	68-6204	68-6205	68-6206	Yes
12-PL-57- (RHRB)	68-6192	68-6193	68-6194	68-6195	68-6208	68-6209	68-6210	Yes
PL-59- (LHRB)	68-6128	68-6129	68-6130	68-6131	68-6160	68-6161	68-6162	Yes
PL-59- (RHRB)	68-6132	68-6133	68-6134	68-6835	68-6164	68-6165	68-6166	Yes
12-PL-59- (LHRB)	68-6144	68-6145	68-6146	68-6147	68-6168	68-6169	68-6170	Yes
12-PL-59- (RHRB)	68-6148	68-6149	68-6150	68-6151	68-6172	68-6173	68-6174	Yes
PL-55-57- (LHRB)	68-6216	68-6217	68-6218	68-6219	68-6232	68-6233	68-6234	Yes
PL-55-57- (RHRB)	68-6220	68-6221	68-6222	68-6223	68-6836	68-6237	68-6238	Yes
12-PL-55-57- (LHRB)	68-6224	68-6225	68-6226	68-6227	68-6240	68-6241	68-6242	Yes
12-PL-55-57- (RHRB)	68-6228	68-6229	68-6230	68-6231	68-6244	68-6245	68-6246	Yes

Notes:

• Individual parts are available for sale for each of the assemblies above, contact factory for availability.

• Specify finish.

**98** 

The warranty on SARGENT<sup>®</sup> products becomes void if the product is modified in any way, regardless of whether the modification causes or contributes to any alleged defect. If a SARGENT product is modified it may no longer meet industry certification and quality control standards applicable to the original product and is no longer a genuine SARGENT product.

#### 80 Series Rail Assemblies All Related 12- Electrical Assemblies



Option Code	E Wide	F Wide	J Wide	G Wide	E Narrow	F Narrow	J Narrow	G Narrow	Sellable
12-53-	68-4595	68-4596	68-4596	68-4597	68-4607	68-4608	68-4609	68-4610	Yes
12-53-56-	68-5544	68-4687	68-4688	68-4689	68-5580	68-4690	68-4691	68-4692	Yes
12-55-	68-2797	68-2798	68-2800	67-2799	68-2809	68-2810	68-2812	68-2811	Yes
12-53-55-	68-4623	68-4624	68-4625	68-4626	68-4635	68-4636	68-4637	68-4638	Yes
12-57-	68-6177	68-2829	68-2826	68-2825	68-2835	68-2836	68-2838	68-2837	Yes
12-55-57-	68-6213	68-4942	68-4944	68-4943	68-4949	68-4950	68-4952	68-4951	Yes
12-58-	68-3044	68-3045	68-3047	68-3046	68-3056	68-3057	68-3059	68-3058	Yes
12-53-58-	68-4647	68-4648	68-4649	68-4650	68-4659	68-4660	68-4661	68-4662	Yes
12-19-53-	68-4735	68-4736	67-4737	68-4738	68-4747	68-4748	68-4749	68-4750	Yes
12-19-55-	68-2939	68-2940	68-2942	68-2941	68-2951	68-2952	68-2954	68-2953	Yes
12-19-57	68-6179	68-2973	68-2976	68-2975	68-2985	68-2986	68-2988	68-2987	Yes
12-19-58-	68-3094	68-3095	68-3097	68-3096	68-3106	68-3107	68-3109	68-3108	Yes
12-19-53-58-	68-4786	68-4787	68-4788	68-4789	68-4798	68-4799	68-4800	68-4801	Yes
12-19-59-	68-6112	68-3801	68-3802	68-3803	68-6114	68-3809	68-3810	68-3811	Yes

#### Notes:

· Individual parts are available for sale for each of the assemblies above, contact factory for availability.

• Specify finish.

The warranty on SARGENT<sup>®</sup> products becomes void if the product is modified in any way, regardless of whether the modification causes or contributes to any alleged defect. If a SARGENT product is modified it may no longer meet industry certification and quality control standards applicable to the original product and is no longer a genuine SARGENT product.



### 80 Series Rail Assemblies All Related 16- Electrical Assemblies



Option Code	E Wide	F Wide	J Wide	G Wide	E Narrow	F Narrow	J Narrow	G Narrow	Sellable
16-53-	68-4599	68-4600	68-4601	68-4602	68-4611	68-4612	68-4613	68-4614	Yes
16-55-	68-2793	68-2794	68-2796	68-2795	68-2805	68-2806	68-2808	68-2807	Yes
16-53-55-	68-4619	68-4620	68-4621	68-4622	68-4631	68-4632	68-4633	68-4634	Yes
16-56-	68-5562	68-5563	68-5564	68-5565	68-5618	68-5619	68-5620	68-5621	Yes
16-53-56-	68-5570	68-5571	68-5572	68-5773	68-5626	68-5627	68-5628	68-5629	Yes
16-53-55-56-	68-5574	68-5575	68-5576	68-5577	68-5630	68-5631	68-5632	68-5633	Yes
16-58-	68-3040	68-3041	68-3043	68-3042	68-3052	68-3053	68-3055	68-3054	Yes
16-53-58-	68-4643	68-4644	68-4645	68-4646	68-4655	68-4656	68-4657	68-4658	Yes
16-53-55-58-	68-4667	68-4668	68-4669	68-4670	68-4675	68-4676	68-4677	68-4678	Yes
16-19-53-	68-4739	68-4740	68-4741	68-4742	68-4751	68-4752	68-4753	68-4754	Yes
16-19-55-	68-2935	68-2936	68-2938	68-2937	68-2947	68-2948	68-2950	68-2949	Yes
16-19-56-	68-5650	68-5651	68-5652	68-5653	68-5634	68-5635	68-5636	68-5637	Yes
16-19-53-56-	68-5513	68-5535	68-5536	68-5537	68-5642	68-5643	68-5644	68-5645	Yes
16-19-53-55-56-	68-5531	68-5532	68-5533	68-5534	68-5646	68-5647	68-5648	68-5649	Yes
16-19-58-	68-3090	68-3091	68-3093	68-3092	68-3102	68-3103	68-3105	68-3104	Yes
16-19-53-58-	68-4782	68-4783	68-4784	68-4785	68-4794	68-4795	68-4796	68-4797	Yes

\*For all associated parts in assemblies above, contact factory for availability

The warranty on SARGENT<sup>®</sup> products becomes void if the product is modified in any way, regardless of whether the modification causes or contributes to any alleged defect. If a SARGENT product is modified it may no longer meet industry certification and quality control standards applicable to the original product and is no longer a genuine SARGENT product.

### 80 Series Rail Assemblies All Related 19- Electrical Assemblies



Option Code	E Wide	F Wide	J Wide	G Wide	E Narrow	F Narrow	J Narrow	G Narrow	Sellable
19-53-	68-4731	68-4732	68-4733	68-4734	68-4743	68-4744	68-4745	68-4746	Yes
19-55-	68-2931	68-2932	68-2934	68-2933	68-2943	68-2944	68-2946	68-2945	Yes
19-56-	68-5511	68-3225	68-3226	68-3224	68-5582	68-3230	68-3231	68-3229	Yes
19-57-	68-6178	68-2965	68-2968	68-2967	68-2977	68-2978	68-2980	68-2979	Yes
19-58-	68-3086	68-3087	68-3089	68-3088	68-3098	68-3099	68-3101	68-3100	Yes
19-59-	68-6111	68-3797	68-3798	68-3799	68-6113	68-3805	68-3806	68-3807	Yes
19-53-56-	68-5512	68-4826	68-4827	68-4828	68-5584	68-4829	68-4830	68-4831	Yes
19-53-55-56-	68-5527	68-4953	68-4954	68-4955	68-5585	68-4956	68-4957	68-4958	Yes
19-53-58-	68-4778	68-4779	68-4780	68-4781	68-4790	68-4791	68-4792	68-4793	Yes

\*For all associated parts in assemblies above, contact factory for availability

101

The warranty on SARGENT<sup>®</sup> products becomes void if the product is modified in any way, regardless of whether the modification causes or contributes to any alleged defect. If a SARGENT product is modified it may no longer meet industry certification and quality control standards applicable to the original product and is no longer a genuine SARGENT product.

### 80 Series Rail Assemblies All Related 19- Electrical Assemblies



Option Code	E Wide	F Wide	J Wide	G Wide	E Narrow	F Narrow	J Narrow	G Narrow	Sellable
53-	68-4591	68-4592	68-4593	68-4594	68-4603	68-4604	68-4605	68-4606	Yes
55-	68-2789	68-2790	68-2792	68-2791	68-2801	68-2802	68-2804	68-2803	Yes
53-55-	68-4615	68-4616	68-4617	68-4618	68-4627	68-4628	68-4629	68-4630	Yes
53-56-	68-5544	68-4687	68-4688	68-4689	68-5580	68-4690	68-4691	68-4692	Yes
53-55-56-	68-5545	68-4693	68-4694	68-4695	68-5581	68-4696	68-4697	68-4698	Yes
57-	68-6176	68-2815	68-2818	68-2817	68-2827	68-2828	68-2830	68-2829	Yes
55-57-	68-6212	68-4938	68-4940	68-4939	68-4945	68-4946	68-4948	68-4947	Yes
58-	68-3036	68-3037	68-3039	68-3038	68-3048	68-3049	68-3051	68-3050	Yes
53-58-	68-4639	68-4640	68-4641	68-4642	68-4651	68-4652	68-4653	68-4654	Yes
53-55-58-	68-4663	68-4664	68-4665	68-4666	68-4675	68-4676	68-4677	68-4678	Yes

· For all associated parts in assemblies above, contact factory for availability

Specify finish

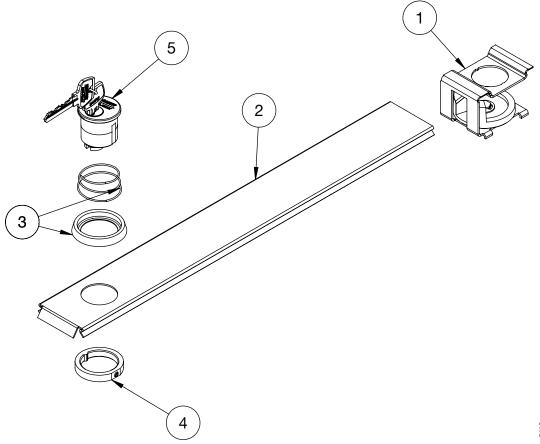
The warranty on SARGENT<sup>®</sup> products becomes void if the product is modified in any way, regardless of whether the modification causes or contributes to any alleged defect. If a SARGENT product is modified it may no longer meet industry certification and quality control standards applicable to the original product and is no longer a genuine SARGENT product.

# SARGENT<sup>®</sup> ASSA ABLOY

Item	Part No.	Description	Qty	Sellable
1	97-3230	16- Cylinder Dogging Assembly	1	Yes
	68-0767	F Wide Rail Insert <sup>2</sup>		Yes
	68-0768	E Wide Rail Insert <sup>2</sup>	]	Yes
2	68-0769	G Wide Rail Insert <sup>2</sup>	]	Yes
2	68-0770	G Narrow J Wide Rail Insert <sup>2</sup>		Yes
	68-1376	E and F Narrow Rail Insert <sup>2</sup>	]	Yes
	68-1465	J Narrow Rail Insert <sup>2</sup>		Yes
3	13-2131	Cylinder Ring Assembly <sup>2</sup>	1	Yes
4	68-6040	Retaining Collar Assembly	1	Yes
5	N/A	Cylinder and Key Assembly <sup>1</sup>	1	Yes
N/A	01-0288	Allen Wrench	1	Yes

1. For Cylinder, Specify "Mortise" Cylinder, Finish and Keying Requirements

2. Specify Finish



103

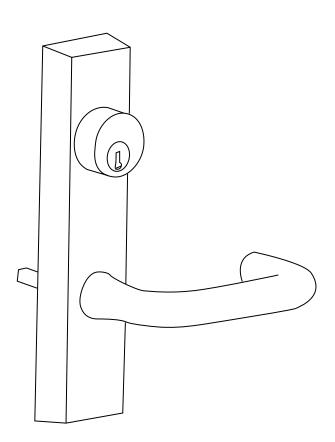
The warranty on SARGENT<sup>®</sup> products becomes void if the product is modified in any way, regardless of whether the modification causes or contributes to any alleged defect. If a SARGENT product is modified it may no longer meet industry certification and quality control standards applicable to the original product and is no longer a genuine SARGENT product.

SARGENT
ASSA ABLOY

Function			Exit Devices		
	8300	AD8400 MD8400	8500	AD8600 MD8600 WD8600	SP8600 <sup>2</sup> PP8600 <sup>2</sup> PR8600 <sup>2</sup>
04	704	—	704	—	—
04	744 <sup>1</sup>	—	744 <sup>1</sup>	—	—
00	—	706-4	—	706-4	706-6
06	_	746-4 <sup>1</sup>	_	746-4 <sup>1</sup>	746-6 <sup>1</sup>
10	710	710-4	710	710-4	710-6
10	740 <sup>1</sup>	740-4 <sup>1</sup>	740 <sup>1</sup>	740-4 <sup>1</sup>	740-6 <sup>1</sup>
10	713	713-4	713-8	713-4	713-6
13	743 <sup>1</sup>	743-4 <sup>1</sup>	743-8 <sup>1</sup>	743-4 <sup>1</sup>	743-6 <sup>1</sup>
15	715	715-4	715-8	715-4	715-6
16	—	—	_	—	—
73	—	773-4	773-8	773-4	773-6
74	—	774-4	774-8	774-4	774-6
75	775				
76	776	_	_	_	_
77		_	_	_	_
78	—	_	_	_	_

1. 740, 743, 744 & 746 are freewheeling levers

2. Designates discontinued products



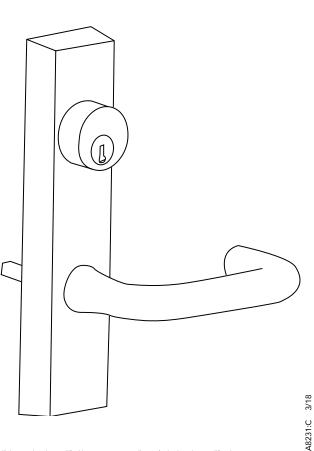
A8231:C 3/18

The warranty on SARGENT® products becomes void if the product is modified in any way, regardless of whether the modification causes or contributes to any alleged defect. If a SARGENT product is modified it may no longer meet industry certification and quality control standards applicable to the original product and is no longer a genuine SARGENT product.

Function				Exit Devices			
	LS8600 LP8600 LR8600	8700 FM8700 HC48700 HC8700	NB8700	SP8700 <sup>2</sup> PP8700 <sup>2</sup> PR8700 <sup>2</sup>	8800	8888 HC8800	8900
04	—	—	—	—	704	704	704
04	—	—	—	—	744 <sup>1</sup>	744 <sup>1</sup>	744 <sup>1</sup>
06	706-6	706	706-8	706-8	706-8	706-8	—
06	746-6 <sup>1</sup>	746 <sup>1</sup>	746-8	746-8 <sup>1</sup>	746-8 <sup>1</sup>	746-8 <sup>1</sup>	—
10	710-6	710	710	710	710	710	710
10	740-6 <sup>1</sup>	740 <sup>1</sup>	740	740 <sup>1</sup>	740 <sup>1</sup>	740 <sup>1</sup>	740 <sup>1</sup>
10	713-6	713	—	713-8	713-8	713-8	713
13	743-6 <sup>1</sup>	743 <sup>1</sup>	743-8 <sup>1</sup>	743-8 <sup>1</sup>	743-8 <sup>1</sup>	743-8 <sup>1</sup>	743 <sup>1</sup>
15	715-6	715	715-8	715-8	715-8	715-8	715
16	—	—	—	—	716	—	716
73	773-6	773	773-8	773-8	_	—	_
74	774-6	774	774-8	774-8		—	_
75					775-8	775-8	775
76					776-8	776-8	776
77	_	_	_	_	777-8	777-8	777
78	—	—	_	—	778-8	778-8	778

1. 740, 743, 744 & 746 are freewheeling levers

2. Designates discontinued products



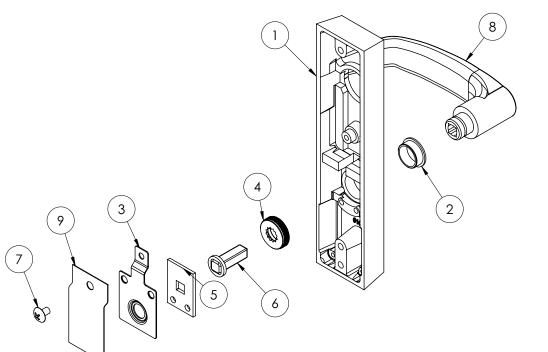
The warranty on SARGENT<sup>®</sup> products becomes void if the product is modified in any way, regardless of whether the modification causes or contributes to any alleged defect. If a SARGENT product is modified it may no longer meet industry certification and quality control standards applicable to the original product and is no longer a genuine SARGENT product.

ASSA ABLOY, the global leader in door opening solutions Reprodu

Item	Part No.	Description	Qty	Sellable
1	97-0427	ET Case (704)	1	No
1	97-0429	ET Case (710)	1	No
2	97-0477	Bushing Insert	1	Yes
3	68-1393	Retaining Plate	1	Yes
4	97-0760	Cap Nut	1	Yes
5	97-0522	Hub Plate (704/710)	1	Yes
6	97-0573	Spindle (704/710)	1	Yes
7	01-1183	Cr-Thms #10-32 X 5/16"	1	Yes
8	—	Lever Handle <sup>1,2</sup>	1	Yes
9	A6407	Information Tag	1	No
••••	01-4451	Thru Bolt #1/4-20 X 2 3/8" (1 3/4" Door)	2	Yes
Not Shown	01-4372	Thru Bolt #1/4-20 X 2 5/8" (2" Door)	2	Yes
GHOWIT	01-4373	Thru Bolt #1/4-20 X 2 7/8" (2 1/4" Door)	2	Yes

1. Specify finish

2. Specify lever design by hand



A8231:C 3/18

The warranty on SARGENT<sup>®</sup> products becomes void if the product is modified in any way, regardless of whether the modification causes or contributes to any alleged defect. If a SARGENT product is modified it may no longer meet industry certification and quality control standards applicable to the original product and is no longer a genuine SARGENT product.

Item	Part No.	Description	Qty	Sellable
1	97-0428	ET Case	1	No
2	97-0477	Bushing Insert	1	Yes
3	68-1393	Retaining Plate	1	Yes
4	97-0760	Cap Nut	1	Yes
5	01-1183	Cr-Thms #10-32 X 5/16"	1	Yes
6	_	Lever Handle <sup>1,3</sup>	1	Yes
Nu	_	Cylinder Assembly <sup>1,2</sup>	1	Yes
Not Shown	97-0350	Collar <sup>1</sup>	1	Yes
Shown	13-0180	Cylinder Nut	1	Yes
7	97-0355	Locking Slide (706) (607-2)	1	Yes
/	97-0356	Locking Slide (713) (607-1)	1	Yes
8	01-4507	1/8" X 1/2" Double Ended Groove Pin	2	No
9	97-0528	Hub Plate (Std)	1	Yes
10	97-0557	Fusible Link	1	Yes
11	97-0571	Locking Slide Spring	1	Yes
12	01-1182	Cr-Chms #10-32 X 19/64"	1	Yes
13	97-0425	Hub Spring (Std)	1	Yes
14	97-0558	Slide Support	1	No
15	97-0563	Spring Support	1	No
16	97-0564	Return Spring	1	No
	97-0549	Spindle (1 3/4" Door) (730-1)	1	Yes
17	97-0550	Spindle (2" Door) (730-2)	1	Yes
	97-0551	Spindle (2 1/4" Door) (730-3)	1	Yes
Nut	01-4451	Thru Bolt #1/4-20 X 2 3/8" (1 3/4" Door)	2	Yes
Not Shown	01-4372	Thru Bolt #1/4-20 X 2 5/8" (2" Door)	2	Yes
SHOWIT	01-4373	Thru Bolt #1/4-20 X 2 7/8" ( 2 1/4" Door)	2	Yes

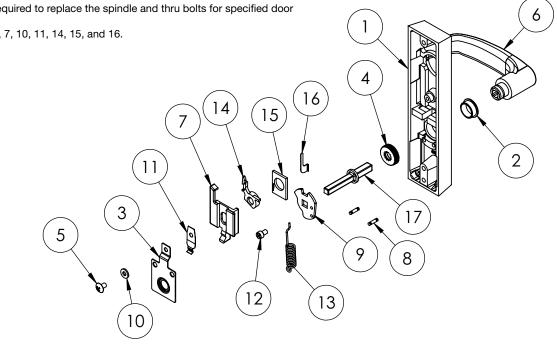
1. Specify finish

2. Specify #41 cylinder by keying requirements

3. Specify lever design by hand

Note: 730 kit includes items required to replace the spindle and thru bolts for specified door thickness

Note: 607 kit includes items 5, 7, 10, 11, 14, 15, and 16.



The warranty on SARGENT® products becomes void if the product is modified in any way, regardless of whether the modification causes or contributes to any alleged defect. If a SARGENT product is modified it may no longer meet industry certification and quality control standards applicable to the original product and is no longer a genuine SARGENT product.

Copyright ©2017-2018 Sargent Manufacturing Company, an ASSA ABLOY Group company. All rights reserved. Reproduction in whole or in part without the express written permission of Sargent Manufacturing Company is prohibited.

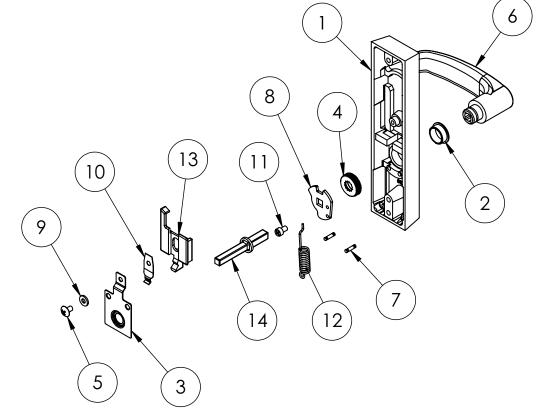
107

Item	Part No.	Description	Qty	Sellable
1	97-0429	ET Case	1	No
2	97-0477	Bushing Insert	1	Yes
3	68-1393	Retaining Plate	1	Yes
4	97-0760	Cap Nut	1	Yes
5	01-1183	Cr-Thms #10-32 X 5/16"	1	Yes
6	—	Lever Handle <sup>1,2</sup>	1	Yes
7	01-4507	1/8 X 1/2 Double Ended Groove Pin	2	No
8	97-0528	Hub Plate (Std)	1	Yes
9	97-0557	Fusible Link	1	Yes
10	97-0571	Locking Slide Spring	1	Yes
11	01-1182	Cr-Chms #10-32 X 19/64"	1	Yes
12	97-0425	Hub Spring (Std)	1	Yes
13	97-0356	Locking Slide (713)	1	Yes
	730-1	Spindle Retrofit Kit (1 3/4" Door)	1	Yes
14	730-2	Spindle Retrofit Kit (2" Door)	1	Yes
	730-3	Spindle Retrofit Kit (2 1/4" Door)	1	Yes
	01-4451	Thru Bolt #1/4-20 X 2 3/8" (1 3/4" Door)	2	Yes
Not Shown	01-4372	Thru Bolt #1/4-20 X 2 5/8" (2" Door)	2	Yes
Shown	01-4373	Thru Bolt #1/4-20 X 2 7/8" (2 1/4" Door)	2	Yes

1. Specify finish

2. Specify lever design by hand

Note: 730 kit includes items required to replace the spindle and thru bolts for specified door thickness



The warranty on SARGENT<sup>®</sup> products becomes void if the product is modified in any way, regardless of whether the modification causes or contributes to any alleged defect. If a SARGENT product is modified it may no longer meet industry certification and quality control standards applicable to the original product and is no longer a genuine SARGENT product.

Item	Part No.	Description	Qty	Sellable
1	97-0427	ET Case	1	No
2	97-0477	Bushing Insert	1	Yes
3	68-1393	Retaining Plate	1	Yes
4	97-0760	Cap Nut	1	Yes
5	01-1183	Cr-Thms #10-32 X 5/16"	1	Yes
6	-	Lever Handle <sup>1,3</sup>	1	Yes
7	01-4507	1/8" X 1/2' Double Ended Groove Pin	2	No
8	97-0528	Hub Plate (Std)	1	Yes
9	97-0557	Fusible Link	1	Yes
10	97-0571	Locking Slide Spring	1	Yes
11	01-1182	Cr-Chms #10-32 X 19/64"	1	Yes
12	97-0425	Hub Spring (Std)	1	Yes
	_	Cylinder <sup>1,2,2a</sup>	1	Yes
	97-0350	Cylinder Collar <sup>1</sup>	1	Yes
Not	13-0180	Cylinder Nut	1	Yes
Shown	13-0086	Backplate (8816 Only)	1	Yes
	13-0074	Connecting Screw (8816 Only)	2	Yes
	13-0075	Connecting Screw (8816 Only) (2 1/2" Door And Over)	2	Yes
13	97-0439	Locking Slide (716)	1	Yes
	97-0549	Spindle (1 3/4" Door) (730-1)	1	Yes
14	97-0550	Spindle (2" Door) (730-2)	1	Yes
	97-0551	Spindle (2 1/4" Door) (730-3)	1	Yes
	01-4451	Thru Bolt #1/4-20 X 2 3/8" (1 3/4" Door)	1	Yes
Not Shown	01-4372	Thru Bolt #1/4-20 X 2 5/8" (2" Door)	1	Yes
Shown	01-4373	Thru Bolt #1/4-20 X 2 7/8" (2 1/4" Door)	1	Yes

1. Specify finish

- 2. Specify cylinder size
- 2a. By keying Requirements
- 2b. #34 Cylinder for 8816
  - #46 Mortise cylinder for 8916 & 9916
- 3. Specify lever design by hand

Note: 730 kit includes items required to replace the spindle and thru bolts for specified door thickness

3

9

3

5

13

10

The warranty on SARGENT<sup>®</sup> products becomes void if the product is modified in any way, regardless of whether the modification causes or contributes to any alleged defect. If a SARGENT product is modified it may no longer meet industry certification and quality control standards applicable to the original product and is no longer a genuine SARGENT product.

8

12

11

14

0

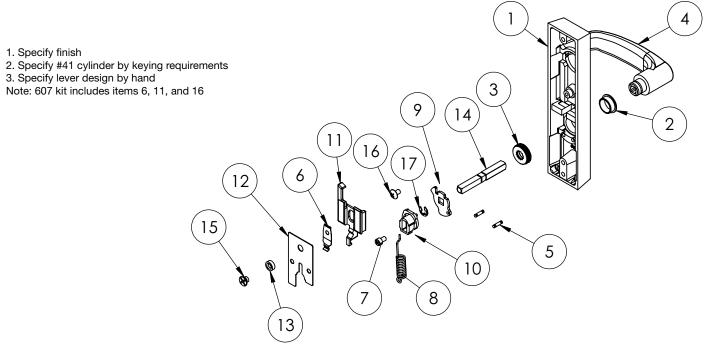
ASSA ABLOY, the global leader in door opening solutions

Copyright ©2017-2018 Sargent Manufacturing Company, an ASSA ABLOY Group company. All rights reserved. Reproduction in whole or in part without the express written permission of Sargent Manufacturing Company is prohibited.

109

6

Item	Part No.	Description	Qty	Sellable
1	97-0428	ET Case	1	No
2	97-0477	Bushing Insert	1	Yes
3	97-0760	Cap Nut	1	Yes
4	—	Lever Handle <sup>1,3</sup>	1	Yes
5	01-4507	1/8" X 1/2" Double Ended Groove Pin	2	No
6	97-0347	Locking Slide Spring	1	Yes
7	01-1182	Cr-Chms #10-32 X 19/64"	1	Yes
	_	Cylinder <sup>1,2</sup>	1	Yes
Not	97-0350	Collar <sup>1</sup>	1	Yes
Shown	13-0180	Cylinder Nut	1	Yes
	97-0571	Locking Slide Spring		Yes
8	97-0425	Hub Spring (Std)	1	Yes
9	97-0478	Lower Hub Plate	1	Yes
10	97-0479	Spindle Lock	1	Yes
11	97-0475	Locking Slide (743)	1	Yes
12	97-0581	Retaining Plate	1	Yes
13	97-0582	Spacer	1	Yes
	97-3092	Spindle Assembly (1 3/4" Door)	1	Yes
14	97-3093	Spindle Assembly (2" Door)	1	Yes
	97-3094	Spindle Assembly (2 1/4" Door)	1	Yes
15	01-1479	Cr-Fhms #10-32 X 1/2"	1	Yes
16	01-1183	Ct-Thms #10-32 X 5/16"	1	Yes
17	97-0527	E Clip 0.312 Shaft	1	Yes
	01-4451	Thru Bolt #1/4-20 X 2 3/8" (1 3/4" Door)	2	Yes
Not Shown	01-4372	Thru Bolt #1/4-20 X 2 5/8" (2" Door)	2	Yes
Shown	01-4373	Thru Bolt #1/4-20 X 2 7/8" (2 1/4" Door)	2	Yes



1

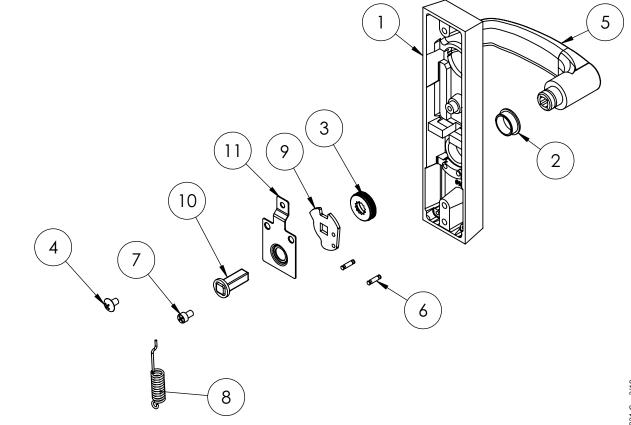
The warranty on SARGENT<sup>®</sup> products becomes void if the product is modified in any way, regardless of whether the modification causes or contributes to any alleged defect. If a SARGENT product is modified it may no longer meet industry certification and quality control standards applicable to the original product and is no longer a genuine SARGENT product.

Item	Part No.	Description	Qty	Sellable
4	97-0429	ET Case (740)	1	No
I	97-0427	ET Case (744)	1	No
2	97-0477	Bushing Insert	1	Yes
3	97-0760	Cap Nut	1	Yes
4	01-1183	Cr-Thms #10-32 X 5/16"	1	Yes
5	—	Lever Handle <sup>1,2</sup>	1	Yes
6	01-4507	1/8 X 1/2 Double Ended Groove Pin	2	Yes
7	01-1182	Cr-Chms #10-32 X 19/64"	1	Yes
8	97-0425	Hub Spring (Std)	1	Yes
9	97-0528	Hub Plate	1	Yes
10	97-0573	Spindle	1	Yes
11	68-1393	Retaining Plate	1	Yes
	_	Rim Cylinder (744 Only) <sup>1,2</sup>	1	Yes
Not	13-0086	Backplate (744 Only)	1	Yes
Shown	13-0074	Connecting Screw (744 Only)	2	Yes
	13-0075	Connecting Screw (744 Only) (2 1/2" Door And Over)	2	Yes
	01-4451	Thru Bolt #1/4-20 X 2 3/8" (1 3/4" Door)	2	Yes
Not Shown	01-4372	Thru Bolt #1/4-20 X 2 5/8" (2" Door)	2	Yes
SHOWIT	01-4373	Thru Bolt #1/4-20 X 2 7/8" (2 1/4" Door)	2	Yes

1. Specify finish

2. Specify #34 cylinder (#46 cylinder for 8300 or 8900) by keying requirements

3. Specify lever design by hand



The warranty on SARGENT<sup>®</sup> products becomes void if the product is modified in any way, regardless of whether the modification causes or contributes to any alleged defect. If a SARGENT product is modified it may no longer meet industry certification and quality control standards applicable to the original product and is no longer a genuine SARGENT product.

Copyright ©2017-2018 Sargent Manufacturing Company, an ASSA ABLOY Group company. All rights reserved. Reproduction in whole or in part without the express written permission of Sargent Manufacturing Company is prohibited.

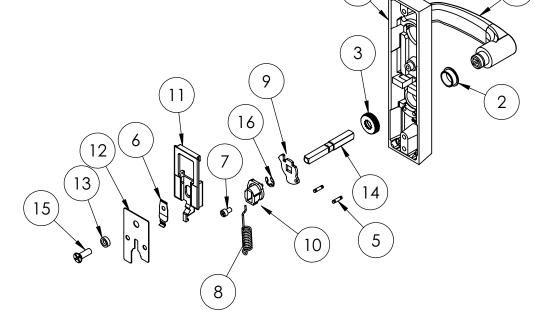
Item	Part No.	Description	Qty	Sellable
1	97-0428	ET Case	1	No
2	97-0477	Bushing Insert	1	Yes
3	97-0760	Cap Nut	1	Yes
4	—	Lever Handle <sup>1,3</sup>	1	Yes
5	01-4507	1/8 X 1/2 Double Ended Groove Pin	2	No
6	97-0347	Locking Slide Spring	1	Yes
7	01-1182	Cr-Chms #10-32 X 19/64"	1	Yes
	—	Cylinder <sup>1,2</sup>	1	Yes
Not	97-0350	Collar <sup>1</sup>	1	Yes
Shown	13-0180	Cylinder Nut	1	Yes
	97-0571	Locking Slide Spring W/ Bl Dyk	1	Yes
8	97-0425	Hub Spring (Std)	1	Yes
9	97-0478	Lower Hub Plate	1	Yes
10	97-0479	Spindle Lock	1	Yes
11	97-0476	Locking Slide (746 Function)	1	Yes
12	97-0581	Retaining Plate	1	Yes
13	97-0582	Spacer	1	Yes
	97-3092	Spindle Assembly (1 3/4" Door)	1	Yes
14	97-3093	Spindle Assembly (2" Door)	1	Yes
	97-3094	Spindle Assembly (2 1/4" Door)	1	Yes
15	01-1183	Cr-Fhms #10-32 X 5/16"	1	Yes
16	97-0527	E Clip 0.312 Shaft	1	Yes
	01-4451	Thru Bolt #1/4-20 X 2 3/8" (1 3/4" Door)	2	Yes
Not Shown	01-4372	Thru Bolt #1/4-20 X 2 5/8" (2" Door)	2	Yes
SHOWIT	01-4373	Thru Bolt #1/4-20 X 2 7/8" (2 1/4" Door)	2	Yes

1. Specify finish

2. Specify #41 cylinder by keying requirements

3. Specify lever design by hand

Note: 607 kit includes items 6, 11, and 15



٦

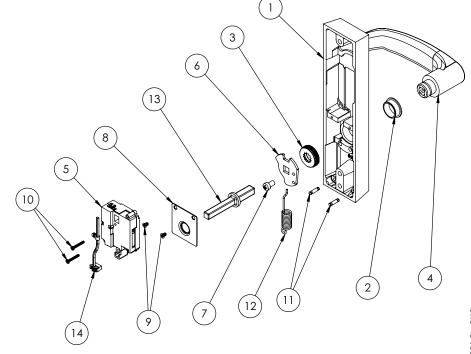
The warranty on SARGENT<sup>®</sup> products becomes void if the product is modified in any way, regardless of whether the modification causes or contributes to any alleged defect. If a SARGENT product is modified it may no longer meet industry certification and quality control standards applicable to the original product and is no longer a genuine SARGENT product.

12 Copyright ©2017-2018 Sargent Manufacturing Company, an ASSA ABLOY Group company. All rights reserved. Reproduction in whole or in part without the express written permission of Sargent Manufacturing Company is prohibited.

Item	Part No.	Description	Qty	Sellable
1	97-0853	Electric ET Case W/O Cylinder Prep <sup>1</sup>	1	No
2	97-0477	Bushing Insert	1	Yes
3	97-0760	Cap Nut	1	Yes
4	—	Lever Handle <sup>1,2</sup>	1	Yes
5	68-7546	Motor Actuator Assemby	1	Yes
6	97-0528	Hub Plate (STD)	1	Yes
7	01-1182	Cr-Chms #10-32 X 19/64"	1	Yes
8	97-0852	Retainer Plate, Electrical Function	1	Yes
9	01-4410	#4-40 X 1/4" Ph Flat Head Machine Screw	2	Yes
10	01-4383	#2-56 X 5/8" Ph Pan Head Machine Screw	2	Yes
11	01-4507	1/8 x 1/2 Double Ended Groove Pin	2	No
12	97-0425	Hub Spring (STD)	1	Yes
	97-0549	Spindle (1-3/4" Door)	1	Yes
13	97-0550	Spindle (2" Door)	1	
	97-0551	Spindle (2-1/4" Door)	1	
	52-5660	Ecoflex Et Harness F.Safe/F.Secure	1	Yes
	52-5659	Ecoflex ET Harness H1, H2, M1	1	Yes
	52-5654	Ecoflex ET Harness KP, G1.5,	1	Yes
14	52-5657	Ecoflex ET Harness P1, P2, IN120, IN220	1	Yes
14	52-5655	Ecoflex ET Harness S Series	1	Yes
	52-5656	Ecoflex ET Harness PG	1	Yes
	52-5658	Ecoflex ET Harness N2	1	Yes
	52-5652	Ecoflex ET Harness IN100	1	Yes
	01-4451	Thru Bolt #1/4-20 X 2 3/8" (1 3/4" Door)	2	Yes
Not Shown	01-4372	Thru Bolt #1/4-20 X 2 5/8" (2" Door)	2	Yes
Shown	01-4373	Thru Bolt #1/4-20 X 2 7/8" (2 1/4" Door)	2	Yes

1. Specify finish

2. Specify lever design by hand



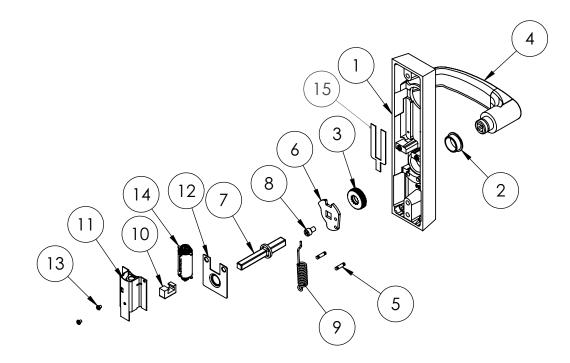
The warranty on SARGENT<sup>®</sup> products becomes void if the product is modified in any way, regardless of whether the modification causes or contributes to any alleged defect. If a SARGENT product is modified it may no longer meet industry certification and quality control standards applicable to the original product and is no longer a genuine SARGENT product.

Copyright ©2017-2018 Sargent Manufacturing Company, an ASSA ABLOY Group company. All rights reserved. Reproduction in whole or in part without the express written permission of Sargent Manufacturing Company is prohibited.

S	SARGENT
A	ASSA ABLOY

Item	Part No.	Description	Qty	Sellable
1	97-0574	ET Case	1	No
2	97-0477	Bushing Insert	1	Yes
3	97-0760	Cap Nut	1	Yes
4	_	Lever Handle <sup>1,2</sup>	1	Yes
5	01-4507	1/8" X 1/2" Double Ended Groove Pin	2	No
6	97-0528	Hub Plate	1	Yes
	97-0549	Spindle (1 3/4" Door)	1	
7	97-0550	Spindle (2" Door)	1	Yes
	97-0551	Spindle (2 1/4" Door)	1	
8	01-1182	Cr-Chms #10-32 X 19/64"	1	Yes
9	97-0425	Hub Spring (Std)	1	Yes
10	97-0329	Locking Tail	1	Yes
11	97-3932	Solenoid Cover Assembly (Fail Secure)	1	Yes
12	68-1402	Retainer Plate, Electrical Function	1	Yes
13	01-3563	Machine Screw #5-40 X 1/4"	2	Yes
14	52-3287	24V Pull Solenoid & Bridge Assy, Exit Trim	1	Yes
14	52-3289	24V Push Solenoid & Bridge Assy, Exit Trim	1	Yes
15	97-0799	Fork	1	Yes
	01-4451	Thru Bolt #1/4-20 X 2 3/8" (1 3/4" Door)	2	
Not Shown	01-4372	Thru Bolt #1/4-20 X 2 5/8" (2" Door)	2	Yes
SHOWIT	01-4373	Thru Bolt #1/4-20 X 2 7/8" (2 1/4" Door)	2	

2. Specify lever design by hand



٦

The warranty on SARGENT<sup>®</sup> products becomes void if the product is modified in any way, regardless of whether the modification causes or contributes to any alleged defect. If a SARGENT product is modified it may no longer meet industry certification and quality control standards applicable to the original product and is no longer a genuine SARGENT product.

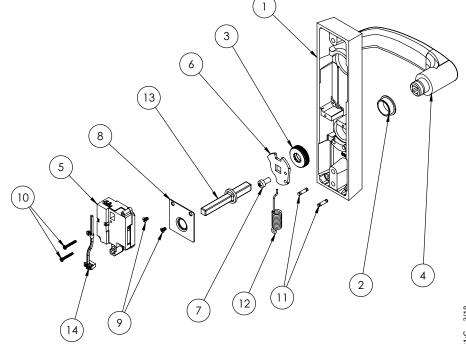
# SARGENT<sup>®</sup> ASSA ABLOY

Item	Part No.	Description	Qty	Sellable
1	97-0851	Electric ET Case W/ Cylinder Prep <sup>1</sup>	1	No
2	97-0477	Bushing Insert	1	Yes
3	97-0760	Cap Nut	1	Yes
4	—	Lever Handle <sup>1,2</sup>	1	Yes
5	68-7546	Motor Actuator Assemby	1	Yes
6	97-0528	Hub Plate (STD)	1	Yes
7	01-1182	Cr-Chms #10-32 X 19/64"	1	Yes
8	97-0852	Retainer Plate, Electrical Function	1	Yes
9	01-4410	#4-40 X 1/4" Ph Flat Head Machine Screw	2	Yes
10	01-4383	#2-56 X 5/8" Ph Pan Head Machine Screw	2	Yes
11	01-4507	1/8 x 1/2 Double Ended Groove Pin	2	No
12	97-0425	Hub Spring (STD)	1	Yes
	97-0549	Spindle (1-3/4" Door)	1	
13	97-0550	Spindle (2" Door)	1	Yes
	97-0551	Spindle (2-1/4" Door)	1	
	52-5660	Ecoflex Et Harness F.Safe/F.Secure	1	Yes
	52-5659	Ecoflex ET Harness H1, H2, M1	1	Yes
	52-5654	Ecoflex ET Harness KP, G1.5,	1	Yes
14	52-5657	Ecoflex ET Harness P1, P2, IN120, IN220	1	Yes
14	52-5655	Ecoflex ET Harness S Series	1	Yes
	52-5656	Ecoflex ET Harness PG	1	Yes
	52-5658	Ecoflex ET Harness N2	1	Yes
	52-5652	Ecoflex ET Harness IN100	1	Yes
	01-4451	Thru Bolt #1/4-20 X 2 3/8" (1 3/4" Door)	2	Yes
Not Shown	01-4372	Thru Bolt #1/4-20 X 2 5/8" (2" Door)	2	Yes
SHOWI	01-4373	Thru Bolt #1/4-20 X 2 7/8" (2 1/4" Door)	2	Yes

1. Specify finish

2. Specify lever design by hand

3. Specify #46 cylinder by keying requirements



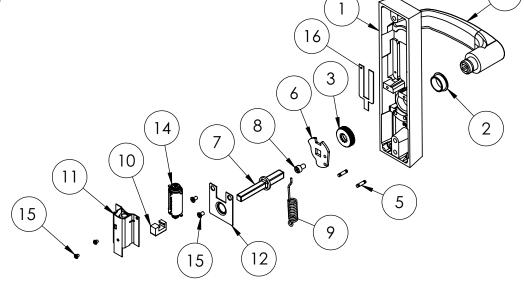
The warranty on SARGENT<sup>®</sup> products becomes void if the product is modified in any way, regardless of whether the modification causes or contributes to any alleged defect. If a SARGENT product is modified it may no longer meet industry certification and quality control standards applicable to the original product and is no longer a genuine SARGENT product.

Copyright ©2017-2018 Sargent Manufacturing Company, an ASSA ABLOY Group company. All rights reserved. Reproduction in whole or in part without the express written permission of Sargent Manufacturing Company is prohibited.

Item	Part No.	Description	Qty	Sellable
1	97-0574	ET Case	1	No
2	97-0477	Bushing Insert	1	Yes
3	97-0760	Cap Nut	1	Yes
4	—	Lever Handle <sup>1,2</sup>	1	Yes
5	01-4507	1/8 X 1/2 Double Ended Groove Pin	2	No
6	97-0528	Hub Plate	1	Yes
	97-0549	Spindle (1 3/4" Door)	1	Yes
7	97-0550	Spindle (2" Door)	1	Yes
	97-0551	Spindle (2 1/4" Door)	1	Yes
	—	Cylinder <sup>1,3</sup>	1	Yes
Not	13-0086	Backplate	1	Yes
Shown	13-0074	Connecting Screw	2	Yes
	13-0075	Connecting Screw (2 1/2" Door And Over)	2	Yes
8	01-1182	CR-CHMS #10-32 X .297	1	Yes
9	97-0425	Hub Spring (Std)	1	Yes
10	97-0329	Locking Tail	1	Yes
11	97-3932	Solenoid Cover	1	Yes
12	68-1402	Retainer Plate, Electrical Function	1	Yes
13	01-1154	#6-32 X 1/4" PH Flat Undercut Ms	2	Yes
	52-3287	24V Pull Solenoid & Bridge Assy, Exit Trim	1	Yes
14	52-3289	24V Push Solenoid & Bridge Assy, Exit Trim	1	Yes
14	52-3288	12V Pull Solenoid & Bridge Assy, Exit Trim	1	Yes
	52-3290	12V Push Solenoid & Bridge Assy, Exit Trim	1	Yes
15	01-4560	#3-48 X 1/8" Pan CR-Ohms	2	Yes
16	97-0799	Fork	1	Yes
	01-4451	Thru Bolt #1/4-20 X 2 3/8" (1 3/4" Door)	2	Yes
Not Shown	01-4372	Thru Bolt #1/4-20 X 2 5/8" (2" Door)	2	Yes
	01-4373	Thru Bolt #1/4-20 X 2 7/8" (2 1/4" Door)	2	Yes

2. Specify lever design by hand

3. Specify #46 cylinder by keying requirements



A8231:C 3/18

1

The warranty on SARGENT<sup>®</sup> products becomes void if the product is modified in any way, regardless of whether the modification causes or contributes to any alleged defect. If a SARGENT product is modified it may no longer meet industry certification and quality control standards applicable to the original product and is no longer a genuine SARGENT product.

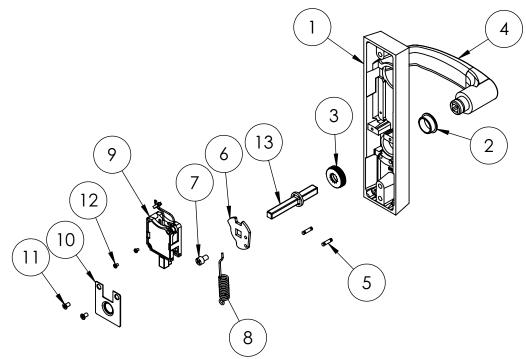
**16** Copyright ©2017-2018 Sargent Manufacturing Company, an ASSA ABLOY Group company. All rights reserved. Reproduction in whole or in part without the express written permission of Sargent Manufacturing Company is prohibited.

Item	Part No.	Description	Qty	Sellable
1	97-0574	Electric ET Case W/ Cylinder Prep	1	No
2	97-0477	Bushing Insert	1	Yes
3	97-0760	Cap Nut	1	Yes
4	—	Lever Handle <sup>1,3</sup>	1	Yes
5	01-4507	1/8 X 1/2 Double Ended Groove Pin	2	No
Not Shown	_	Cylinder <sup>1,2</sup>	1	Yes
6	97-0528	Hub Plate (Std)	1	Yes
7	01-1182	Cr-Chms #10-32 X 19/64"	1	Yes
8	97-0425	Hub Spring (Std)	1	Yes
9	52-2556	Motor & Housing Assembly	1	Yes
10	68-1402	Retainer Plate, Electrical Function	1	Yes
11	01-1154	#6-32 X 1/4" Ph Flat Head Machine Screw	2	Yes
12	01-4540	#3-48 X 5/8" Ph Pan Head Machine Screw	2	Yes
	97-0549	Spindle (1 3/4" Door)	1	Yes
13	97-0550	Spindle (2" Door)	1	Yes
	97-0551	Spindle (2 1/4" Door)	1	Yes
	01-4451	Thru Bolt #1/4-20 X 2 3/8" (1 3/4" Door)	2	Yes
Not Shown	01-4372	Thru Bolt #1/4-20 X 2 5/8" (2" Door)	2	Yes
Shown	01-4373	Thru Bolt #1/4-20 X 2 7/8" (2 1/4" Door)	2	Yes

1. Specify finish

2. Specify #46 cylinder by keying requirements

3. Specify lever design by hand



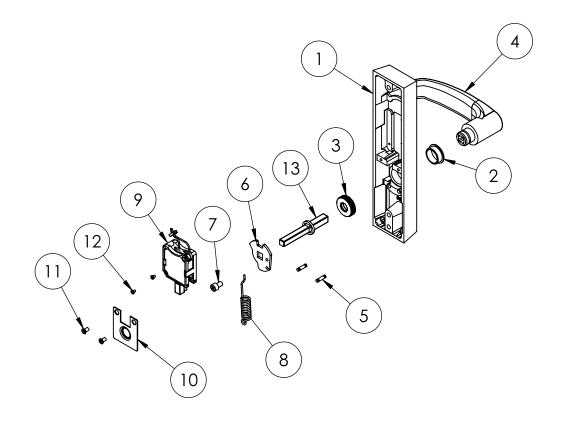
The warranty on SARGENT<sup>®</sup> products becomes void if the product is modified in any way, regardless of whether the modification causes or contributes to any alleged defect. If a SARGENT product is modified it may no longer meet industry certification and quality control standards applicable to the original product and is no longer a genuine SARGENT product.

Copyright ©2017-2018 Sargent Manufacturing Company, an ASSA ABLOY Group company. All rights reserved. Reproduction in whole or in part without the express written permission of Sargent Manufacturing Company is prohibited.



Item	Part No.	Description	Qty	Sellable
1	97-0575	Electric ET Case W/O Cylinder Prep <sup>1</sup>	1	No
2	97-0477	Bushing Insert	1	Yes
3	97-0760	Cap Nut	1	Yes
4	—	Lever Handle <sup>1,2</sup>	1	Yes
5	01-4507	1/8" X 1/2" Double Ended Groove Pin	2	No
6	97-0528	Hub Plate (Std)	1	Yes
7	01-1182	Cr-Chms #10-32 X 19/64"	1	Yes
8	97-0425	Hub Spring (Std)	1	Yes
9	52-2556	Motor & Housing Assembly	1	Yes
10	68-1402	Retainer Plate, Electrical Function	1	Yes
11	01-1154	#6-32 X 1/4" Ph Flat Head Machine Screw	2	Yes
12	01-4540	#3-48 X 5/8" Ph Pan Head Machine Screw	2	Yes
	97-0549	Spindle (1 3/4" Door)	1	Yes
13	97-0550	Spindle (2" Door)	1	Yes
	97-0551	Spindle (2 1/4" Door)	1	Yes
	01-4451	Thru Bolt #1/4-20 X 2 3/8" (1 3/4" Door)	2	Yes
Not Shown	01-4372	Thru Bolt #1/4-20 X 2 5/8" (2" Door)	2	Yes
	01-4373	Thru Bolt #1/4-20 X 2 7/8" (2 1/4" Door)	2	Yes

2. Specify lever design by hand



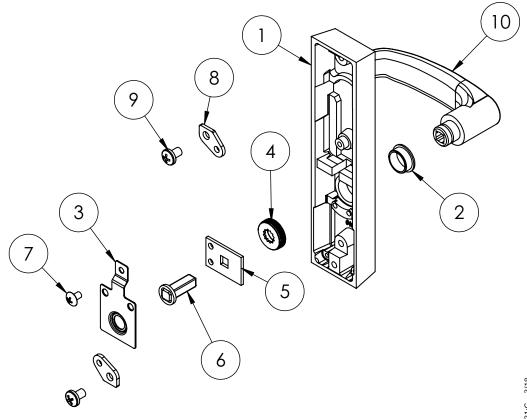
1

The warranty on SARGENT<sup>®</sup> products becomes void if the product is modified in any way, regardless of whether the modification causes or contributes to any alleged defect. If a SARGENT product is modified it may no longer meet industry certification and quality control standards applicable to the original product and is no longer a genuine SARGENT product.

Item	Part No.	Description	Qty	Sellable
1	97-0435	ET Case, Off-Set Mounting <sup>1</sup>	1	No
2	97-0477	Bushing Insert	1	Yes
3	68-1393	Retaining Plate	1	Yes
4	97-0760	Cap Nut	1	Yes
5	97-0522	Hub Plate (704/710)	1	Yes
6	97-0573	Spindle (704/710)	1	Yes
7	01-1183	Cr-Thms #10-32 X 5/16"	1	Yes
8	68-0853	Bracket	2	Yes
9	01-1478	Cr Pan Hd Mach Screw #1/4-20 X 3/8"	2	Yes
10	_	Lever Handle <sup>1,2</sup>	1	Yes
	01-4451	Thru Bolt #1/4-20 X 2 3/8" (1 3/4" Door)	2	Yes
Not Shown	01-4372	Thru Bolt #1/4-20 X 2 5/8" (2" Door)	2	Yes
SHOWH	01-4373	Thru Bolt #1/4-20 X 3 7/8" (2 1/4" Door)	2	Yes

1. Specify finish

2. Specify lever design by hand



The warranty on SARGENT<sup>®</sup> products becomes void if the product is modified in any way, regardless of whether the modification causes or contributes to any alleged defect. If a SARGENT product is modified it may no longer meet industry certification and quality control standards applicable to the original product and is no longer a genuine SARGENT product.

Copyright ©2017-2018 Sargent Manufacturing Company, an ASSA ABLOY Group company. All rights reserved. Reproduction in whole or in part without the express written permission of Sargent Manufacturing Company is prohibited.

Item	Part No.	Description	Qty	Sellable
1	97-0436	ET Case, Off-Set Mounting	1	No
2	97-0477	Bushing Insert	1	Yes
3	68-1393	Retaining Plate	1	Yes
4	97-0760	Cap Nut	1	Yes
5	01-1027	Ph Fl U'cut Ms #10-24 X 3/8"	1	Yes
6	01-1183	Cr-Thms #10-32 X 5/16"	1	Yes
7	—	Lever Handle <sup>1,3</sup>	1	Yes
Net	—	Cylinder Assembly <sup>1,2</sup>	1	Yes
Not Shown	97-0350	Collar <sup>1</sup>	1	Yes
SHOWI	13-0180	Cylinder Nut	1	Yes
8	01-4507	1/8" X 1/2" Double Ended Groove Pin	2	No
9	97-0528	Hub Plate (Std)	1	Yes
10	97-0557	Fusible Link	1	Yes
11	97-0571	Locking Slide Spring	1	Yes
12	01-1182	Cr-Chms #10-32 X 19/64"	1	Yes
13	97-0425	Hub Spring (Std)	1	Yes
14	97-0355	Locking Slide (706)	1	Yes
	97-0356	Locking Slide (713)	1	Yes
15	97-0558	Slide Support	1	No
16	97-0563	Spring Support	1	No
17	97-0564	Return Spring	1	No
18	68-0852	Cam 700-4	1	Yes
19	68-0853	Bracket	2	Yes
20	01-1478	Cr Pan Hd Mach Screw #1/4-20 X 3/8"	2	Yes
	97-0549	Spindle (1 3/4" Door) (730-4)	1	Yes
21	97-0550	Spindle (2" Door) (730-5)	1	Yes
	97-0551	Spindle (2 1/4" Door) (730-6)	1	Yes
Net	01-4451	Thru Bolt #1/4-20 X 2 3/8" (1 3/4" Door)	2	Yes
Not Shown	01-4372	Thru Bolt #1/4-20 X 2 5/8" (2" Door)	2	Yes
	01-4373	Thru Bolt #1/4-20 X 2 7/8" (2 1/4" Door)	2	Yes

1. Specify finish

2. Specify #41 cylinder by keying requirements

3. Specify lever design by hand

Note: 730 kit includes items required to replace the spindle and

thru bolts for specified door thickness

Note: 607 kit includes items 6, 10, 11, 14, 15, 16, and 17

The warranty on SARGENT<sup>®</sup> products becomes void if the product is modified in any way, regardless of whether the modification causes or contributes to any alleged defect. If a SARGENT product is modified it may no longer meet industry certification and quality control standards applicable to the original product and is no longer a genuine SARGENT product.

10

(1

6

5

120 Copyright ©2017-2018 Sargent Manufacturing Company, an ASSA ABLOY Group company. All rights reserved. Reproduction in whole or in part without the express written permission of Sargent Manufacturing Company is prohibited. 1

4

۲

21

8

19

Y

෩

0

9

13

17

12

20

16

0

ÓÒ

() )

P

14

11

18

3

15

Ø

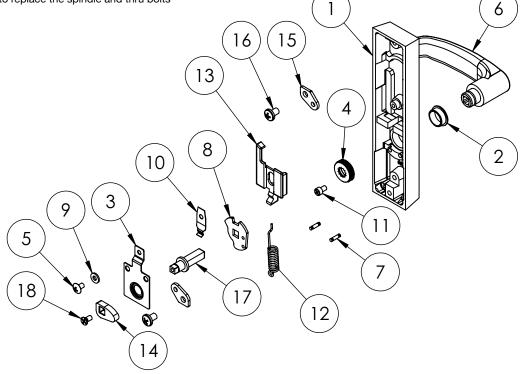
7

Item	Part No.	Description	Qty	Sellable
1	97-0435	ET Case, Off-Set Mounting	1	No
2	97-0477	Bushing Insert	1	Yes
3	68-1393	Retaining Plate	1	Yes
4	97-0760	Cap Nut	1	Yes
5	01-1183	Cr-Thms #10-32 X 5/16"	1	Yes
6	—	Lever Handle <sup>1,2</sup>	1	Yes
7	01-4507	1/8 X 1/2 Double Ended Groove Pin	2	No
8	97-0528	Hub Plate (Std)	1	Yes
9	97-0557	Fusible Link	1	Yes
10	97-0571	Locking Slide Spring	1	Yes
11	01-1182	Cr-Chms #10-32 X 19/64"	1	Yes
12	97-0425	Hub Spring (Std)	1	Yes
13	97-0356	Locking Slide (713)	1	Yes
14	68-0852	Cam 700-4	1	Yes
15	68-0853	Bracket	2	Yes
16	01-1478	Cr Pan Hd Mach Screw #1/4-20 X 3/8"	2	Yes
	730-4	Spindle Retrofit Kit (1 3/4" Door)	1	Yes
17	730-5	Spindle Retrofit Kit (2" Door)	1	Yes
	730-6	Spindle Retrofit Kit (2 1/4" Door)	1	Yes
18	01-1027	Cr-Fhms #10-24 X 3/8"	1	Yes
	01-4451	Thru Bolt #1/4-20 X 2 3/8" (1 3/4" Door)	2	Yes
Not Shown	01-4372	Thru Bolt #1/4-20 X 2 5/8" (2" Door)	2	Yes
SHOWI	01-4373	Thru Bolt #1/4-30 X 2 7/8" (2 1/4" Door)	2	Yes

#### 1. Specify finish

2. Specify lever design by hand

Note: 730 kit includes items required to replace the spindle and thru bolts for specified door thickness



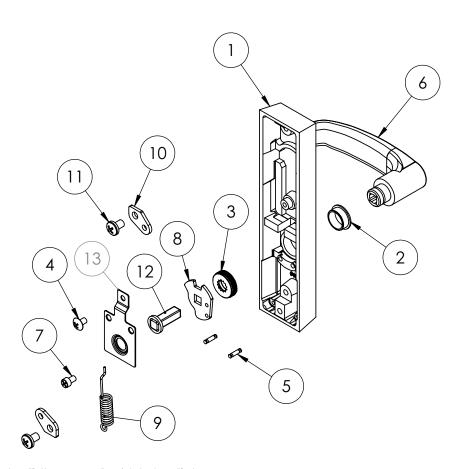
121

The warranty on SARGENT<sup>®</sup> products becomes void if the product is modified in any way, regardless of whether the modification causes or contributes to any alleged defect. If a SARGENT product is modified it may no longer meet industry certification and quality control standards applicable to the original product and is no longer a genuine SARGENT product.

SARGENT	∎ ≥
ASSA ABLOY	,

Item	Part No.	Description	Qty	Sellable
1	97-0435	ET Case, Off-Set Mounting <sup>1</sup>	1	No
2	97-0477	Bushing Insert	1	Yes
3	97-0760	Cap Nut	1	Yes
4	01-1183	Cr-Thms #10-32 X 5/16"	1	Yes
5	01-4507	1/8 X 1/2 Double Ended Groove Pin	2	No
6	—	Lever Handle <sup>1,2</sup>	1	Yes
7	01-1182	Cr-Chms #10-32 X 19/64"	1	Yes
8	97-0528	Hub Plate	1	Yes
9	97-0425	Hub Spring (Std)	1	Yes
10	68-0853	Bracket	2	Yes
11	01-1478	Cr Pan Hd Mach Screw #1/4-20 X 3/8"	2	Yes
12	97-0573	Spindle	1	Yes
13	68-1393	Retaining Plate	1	Yes
Net	01-4451	Thru Bolt #1/4-20 X 2 3/8" (1 3/4" Door)	2	Yes
Not Shown	01-4372	Thru Bolt #1/4-20 X 2 5/8" (2" Door)	2	Yes
GHOWH	01-4373	Thru Bolt #1/4-20 X 2 7/8" (2 1/4" Door)	2	Yes

2. Specify lever design by hand



A8231:C 3/18

The warranty on SARGENT<sup>®</sup> products becomes void if the product is modified in any way, regardless of whether the modification causes or contributes to any alleged defect. If a SARGENT product is modified it may no longer meet industry certification and quality control standards applicable to the original product and is no longer a genuine SARGENT product.

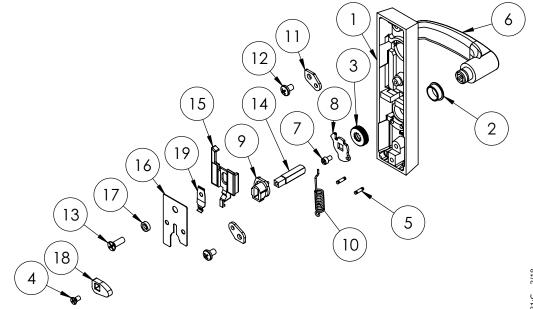
Item	Part No.	Description	Qty	Sellable
1	97-0436	ET Case, Off-Set Mounting	1	No
2	97-0477	Bushing Insert	1	Yes
3	97-0760	Cap Nut	1	Yes
4	01-1027	Cr-Fhms #10-24 X 3/8"	1	Yes
5	01-4507	1/8 X 1/2 Double Ended Groove Pin	2	No
6	_	Lever Handle <sup>1,3</sup>	1	Yes
7	01-1182	Cr-Chms #10-32 X 19/64"	1	Yes
	_	Cylinder <sup>1,2</sup>	1	Yes
Not Shown	97-0350	Collar <sup>1</sup>	1	Yes
Shown	13-0180	Cylinder Nut	1	Yes
8	97-0478	Lower Hub Plate	1	Yes
9	97-0479	Spindle Lock	1	Yes
10	97-0425	Hub Spring (Std)	1	Yes
11	68-0853	Bracket	2	Yes
12	01-1478	Cr Pan Hd Ms #1/4-20 X 3/8"	2	Yes
13	01-1183	Cr-Fhms #10-32 X 5/16"	1	Yes
	97-3098	Spindle Assembly (1 3/4" Door)	1	Yes
14	97-3099	Spindle Assembly (2" Door)	1	Yes
	97-3100	Spindle Assembly (2 1/4" Door)	1	Yes
15	97-0475	Locking Slide (743)	1	Yes
16	97-0581	Retaining Plate	1	Yes
17	97-0582	Spacer	1	Yes
18	68-0852	Cam 700-4	1	Yes
19	97-0347	Locking Slide Spring	1	Yes
	01-4451	Thru Bolt #1/4-20 X 2 3/8" (1 3/4" Door)	2	Yes
Not Shown	01-4372	Thru Bolt #1/4-20 X 2 5/8" (2" Door)	2	Yes
SHOWIT	01-4373	Thru Bolt #1/4-20 X 2 7/8" (2 1/4" Door)	2	Yes

1. Specify finish

2. Specify #41 cylinder by keying requirements

3. Specify lever design by hand

Note: 607 kit includes items 13, 15, 17 and 19



123

The warranty on SARGENT® products becomes void if the product is modified in any way, regardless of whether the modification causes or contributes to any alleged defect. If a SARGENT product is modified it may no longer meet industry certification and quality control standards applicable to the original product and is no longer a genuine SARGENT product.

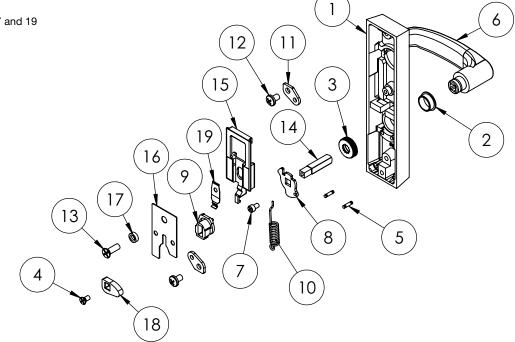
Item	Part No.	Description	Qty	Sellable
1	97-0436	ET Case, Off-Set Mounting	1	No
2	97-0477	Bushing Insert	1	Yes
3	97-0760	Сар	1	Yes
4	01-1027	Cr-Fhms #10-24 X 3/8"	1	Yes
5	01-4507	1/8 X 1/2 Double Ended Groove Pin	2	No
6	_	Lever Handle <sup>1,3</sup>	1	Yes
7	01-1182	Cr-Chms #10-32 X 19/64"	1	Yes
8	97-0478	Lower Hub Plate	1	Yes
	_	Cylinder <sup>1,2</sup>	1	Yes
Not Shown	97-0350	Collar <sup>1</sup>	1	Yes
SHOWH	13-0180	Cylinder Nut	1	Yes
9	97-0479	Spindle Lock	1	Yes
10	97-0425	Hub Spring (Std)	1	Yes
11	68-0853	Bracket	2	Yes
12	01-1478	Cr Pan Hd Ms #1/4-20 X 3/8"	2	Yes
13	01-1183	Cr-Fhms #10-32 X 3/8"	1	Yes
	97-3092	Spindle Assembly (1 3/4" Door)	1	Yes
14	97-3093	Spindle Assembly (2" Door)	1	Yes
	97-3094	Spindle Assembly (2 1/4" Door)	1	Yes
15	97-0476	Locking Slide (746)	1	Yes
16	97-0581	Retaining Plate	1	Yes
17	97-0582	Spacer	1	Yes
18	68-0852	Cam 700-4	1	Yes
19	97-0347	Locking Slide Spring	1	Yes
	01-4451	Thru Bolt #1/4-20 X 2 3/8" (1 3/4" Door)	2	Yes
Not Shown	01-4372	Thru Bolt #1/4-20 X 2 5/8" (2" Door)	2	Yes
GHOWIT	01-4373	Thru Bolt #1/4-20 X 2 7/8" (2 1/4" Door)	2	Yes

1. Specify finish

2. Specify #41 cylinder by keying requirements

3. Specify lever design by hand

Note: 607 kit includes items 13, 15, 17 and 19



The warranty on SARGENT<sup>®</sup> products becomes void if the product is modified in any way, regardless of whether the modification causes or contributes to any alleged defect. If a SARGENT product is modified it may no longer meet industry certification and quality control standards applicable to the original product and is no longer a genuine SARGENT product.

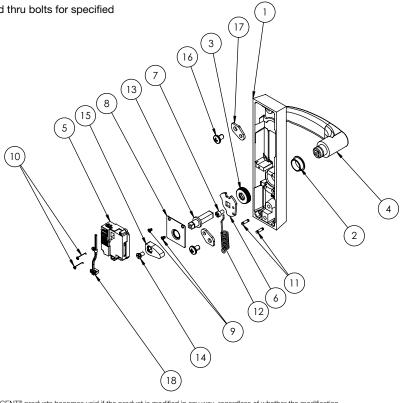


Item	Part No.	Description	Qty	Sellable
1	97-0856	Electric ET Case W/O Cylinder Prep <sup>2</sup>	1	No
2	97-0477	Bushing Insert	1	Yes
3	97-0760	Cap Nut	1	Yes
4	_	Lever Handle <sup>1,2</sup>	1	Yes
5	68-7546	Motor Actuator Assemby	1	Yes
6	97-0528	Hub Plate (STD)	1	Yes
7	01-1182	Cr-Chms #10-32 X 19/64"	1	Yes
8	97-0852	Retainer Plate, Electrical Function	1	Yes
9	01-4410	#4-40 X 1/4" Ph Flat Head Machine Screw	2	Yes
10	01-4383	#2-56 X 5/8" Ph Pan Head Machine Screw	2	Yes
11	01-4507	1/8 x 1/2 Double Ended Groove Pin	2	No
12	97-0425	Hub Spring (STD)	1	Yes
	730-4	Spindle Retrofit Kit (1 3/4" Door)	1	Yes
13	730-5	Spindle Retrofit Kit (2" Door)	1	Yes
	730-6	Spindle Retrofit Kit (2 1/4" Door)	1	Yes
14	01-1027	CR-FHMS 10-24x0.375	1	Yes
15	97-0603	Cam	1	Yes
16	01-1183	Cr Pan Hd Ms #1/4-20 X 3/8"	1	Yes
17	68-0853	Bracket	1	Yes
10	52-5660	Ecoflex Et Harness F.Safe/F.Secure	1	Yes
18	52-5659	Ecoflex ET Harness H1, H2, M1	1	Yes
NL	01-4451	Thru Bolt #1/4-20 X 2 3/8" (1 3/4" Door)	2	Yes
Not Shown	01-4372	Thru Bolt #1/4-20 X 2 5/8" (2" Door)	2	Yes
Shown	01-4373	Thru Bolt #1/4-20 X 2 7/8" (2 1/4" Door)	2	Yes

1. Specify finish

2. Specify lever design by hand

Note: 730 kit includes items required to replace the spindle and thru bolts for specified door thickness.



The warranty on SARGENT<sup>®</sup> products becomes void if the product is modified in any way, regardless of whether the modification causes or contributes to any alleged defect. If a SARGENT product is modified it may no longer meet industry certification and quality control standards applicable to the original product and is no longer a genuine SARGENT product.

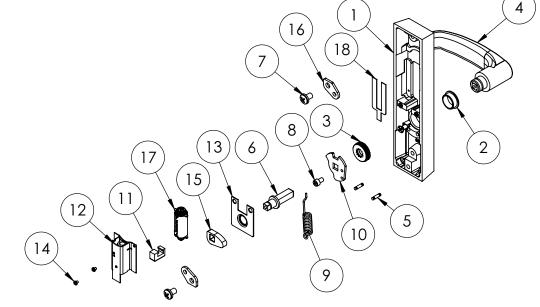
Copyright ©2017-2018 Sargent Manufacturing Company, an ASSA ABLOY Group company. All rights reserved. Reproduction in whole or in part without the express written permission of Sargent Manufacturing Company is prohibited.

Item	Part No.	Description	Qty	Sellable
1	97-0437	ET Case, Off-Set Mounting	1	No
2	97-0477	Bushing Insert	1	Yes
3	97-0760	Cap Nut	1	Yes
4	—	Lever Handle <sup>1,2</sup>	1	Yes
5	01-4507	1/8" X 1/2" Double Ended Groove Pin	2	No
	730-4	Spindle Retrofit Kit (1 3/4" Door)	1	Yes
6	730-5	Spindle Retrofit Kit (2" Door)	1	Yes
	730-6	Spindle Retrofit Kit (2 1/4" Door)	1	Yes
7	01-1478	Cr Pan Hd Mach Screw #1/4 X 3/8"	2	Yes
8	01-1182	Cr-Chms #10-32 X 19/64"	1	Yes
9	97-0425	Hub Spring (Std)	1	Yes
10	97-0528	Hub Plate	1	Yes
11	97-0329	Locking Tail	1	Yes
12	97-3932	Solenoid Cover Assembly (Fail Secure)	1	Yes
13	68-1402	Retainer Plate, Electrical Function	1	Yes
14	01-3563	Machine Screw #5-40 X 1/4"	2	Yes
15	68-0852	Cam 700-4	1	Yes
16	68-0853	Bracket	2	Yes
	52-3287	24V Pull Solenoid & Bridge Assy, Exit Trim	1	Yes
17	52-3289	24V Push Solenoid & Bridge Assy, Exit Trim	1	Yes
	52-3290	12V Push Solenoid & Bridge Assy, Exit Trim	1	Yes
18	97-0799	Fork	1	Yes
	01-4451	Thru Bolt #1/4-20 X 2 3/8" (1 3/4" Door)	2	Yes
Not Shown	01-4372	Thru Bolt #1/4-20 X 2 5/8" (2" Door)	2	Yes
SHOWI	01-4373	Thru Bolt #1/4-20 X 2 7/8" (2 1/4" Door)	2	Yes

1. Specify finish

2. Specify lever design by hand

Note: 730 kit includes items required to replace the spindle and thru bolts for specified door thickness

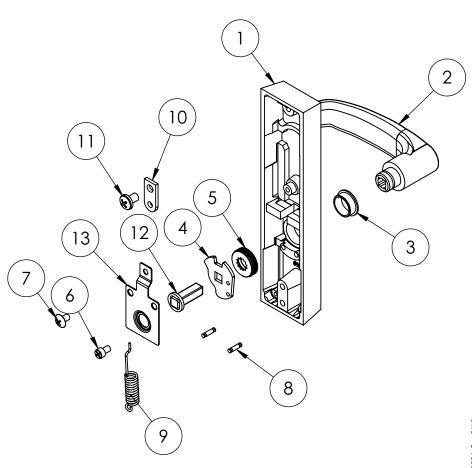


The warranty on SARGENT<sup>®</sup> products becomes void if the product is modified in any way, regardless of whether the modification causes or contributes to any alleged defect. If a SARGENT product is modified it may no longer meet industry certification and quality control standards applicable to the original product and is no longer a genuine SARGENT product.

Item	Part No.	Description	Qty	Sellable
1	97-0523	ET Case, Drop Mounting	1	No
2	—	Lever Handle <sup>1</sup>	1	Yes
3	97-0477	Bushing Insert	1	Yes
4	97-0528	Hub Plate	1	Yes
5	97-0760	Cap Nut	1	Yes
6	01-1182	Cr-Thms #10-32 X 19/64"	1	Yes
7	01-1183	Cr-Thms #10-32 X 5/16"	1	Yes
8	01-4507	1/8" X 1/2" Double Ended Groove Pin	2	No
9	97-0425	Hub Spring (Std)	1	Yes
10	68-1254	Extension Bracket	1	Yes
11	01-1478	Cr Pan Hd Mach Screw #1/4-20 X 3/8"	1	Yes
12	97-0573	Spindle	1	Yes
13	68-1393	Retaining Plate	1	Yes
Not Shown	01-4451	Thru Bolt #1/4-20 X 2 3/8" (1 3/4" Door)	2	Yes

1. Specify finish

2. Specify lever design by hand



The warranty on SARGENT<sup>®</sup> products becomes void if the product is modified in any way, regardless of whether the modification causes or contributes to any alleged defect. If a SARGENT product is modified it may no longer meet industry certification and quality control standards applicable to the original product and is no longer a genuine SARGENT product. 127

Item	Part No.	Description	Qty	Sellable
1	97-0524	ET Case, Drop Mounting	1	No
2	—	Lever Handle <sup>1,3</sup>	1	Yes
3	97-0477	Bushing Insert	1	Yes
4	97-0478	Lower Hub Plate	1	Yes
5	97-0760	Cap Nut	1	Yes
6	01-1182	Cr-Thms #10-32 X 19/64"	1	Yes
7	01-1183	Cr-Fhms #10-32 X 5/16"	1	Yes
8	01-4507	1/8 X 1/2 Double Ended Groove Pin	2	No
	_	Cylinder <sup>1,2</sup>	1	Yes
Not Shown	97-0350	Collar <sup>1</sup>	1	Yes
SHOWIT	13-0380	Cylinder Nut	1	Yes
9	97-0425	Hub Spring (Std)	1	Yes
10	68-1254	Extension Bracket	1	Yes
11	01-1478	Cr Pan Hd Ms #1/4-20 X 3/8"	1	Yes
12	97-0347	Locking Slide Spring	1	Yes
13	97-0479	Spindle Lock	1	Yes
14	97-0475	Locking Slide (743)	1	Yes
15	97-0581	Retaining Plate	1	Yes
16	97-0582	Spacer	1	Yes
17	97-3092	Spindle Assembly	1	Yes
18	97-0527	E Clip 0.312 Shaft	1	Yes
Not Shown	01-4451	Thru Bolt #1/4-20 X 2 3/8" (1 3/4" Door)	2	Yes

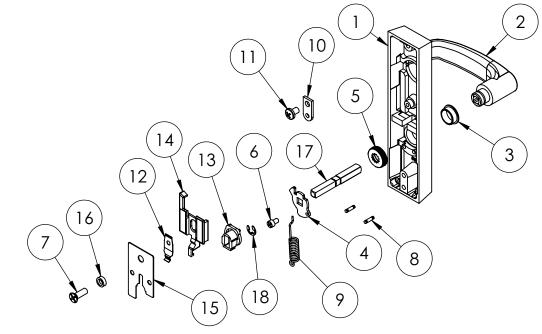
1. Specify finish

2. Specify #41 cylinder by keying requirements

3. Specify lever design by hand

Note: 700-6 ET control is only available for 1-3/4" doors

Note: 607 kit contains items 7, 12, 14 and 16



128

The warranty on SARGENT<sup>®</sup> products becomes void if the product is modified in any way, regardless of whether the modification causes or contributes to any alleged defect. If a SARGENT product is modified it may no longer meet industry certification and quality control standards applicable to the original product and is no longer a genuine SARGENT product.

Item	Part No.	Description	Qty	Sellable
1	97-0524	ET Case, Drop Mounting	1	No
2	—	Lever Handle <sup>1,3</sup>	1	Yes
3	97-0477	Bushing Insert	1	Yes
4	97-0478	Lower Hub Plate	1	Yes
5	97-0760	Cap Nut	1	Yes
•• ·	—	Cylinder <sup>1,2</sup>	1	Yes
Not Shown	97-0350	Collar <sup>1</sup>	1	Yes
SHOWIT	13-0180	Cylinder Nut	1	Yes
6	01-1182	Cr-Thms #10-32 X 19/64"	1	Yes
7	01-1183	Cr-Fhms #10-32 X 3/8"	1	Yes
8	01-4507	1/8" X 1/2" Double Ended Groove Pin	2	No
9	97-0425	Hub Spring (Std)	1	Yes
10	68-1254	Extension Bracket	1	Yes
11	01-1478	Cr Pan Hd Ms #1/4-20 X 3/8"	1	Yes
12	97-0347	Locking Slide Spring	1	Yes
13	97-0479	Spindle Lock	1	Yes
14	97-0526	Locking Slide (746-6)	1	No
15	97-0581	Retaining Plate	1	Yes
16	97-0582	Spacer	1	Yes
17	97-3092	Spindle Assembly	1	Yes
18	97-0527	E Clip 0.312 Shaft	1	Yes
	01-4451	Thru Bolt #1/4-20 X 2 3/8" (1 3/4" Door)	2	Yes
Not Shown	01-4372	Thru Bolt #1/4-20 X 2 5/8" (2" Door)	2	Yes
SHOWN	01-4373	Thru Bolt #1/4-20 X 2 7/8" (2 1/4" Door)	2	Yes

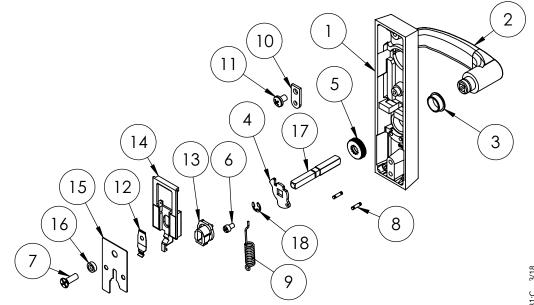
1. Specify finish

2. Specify #41 cylinder by keying requirements

3. Specify lever design by hand

Note: 700-6 ET control is only available for 1-3/4" doors

Note: 607 kit includes items 7, 12, 14 and 16



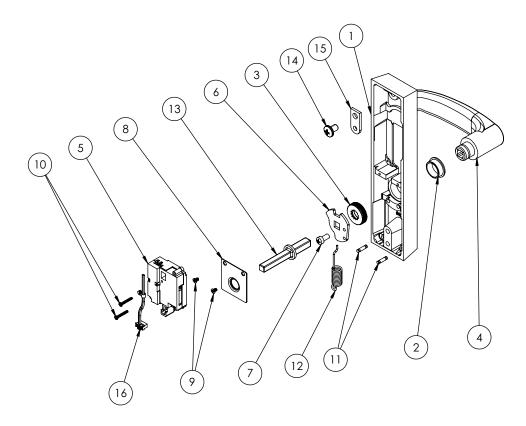
The warranty on SARGENT<sup>®</sup> products becomes void if the product is modified in any way, regardless of whether the modification causes or contributes to any alleged defect. If a SARGENT product is modified it may no longer meet industry certification and quality control standards applicable to the original product and is no longer a genuine SARGENT product.

Copyright ©2017-2018 Sargent Manufacturing Company, an ASSA ABLOY Group company. All rights reserved. Reproduction in whole or in part without the express written permission of Sargent Manufacturing Company is prohibited.



Item	Part No.	Description	Qty	Sellable
1	97-0858	Electric ET Case W/O Cylinder Prep <sup>1</sup>	1	No
2	97-0477	Bushing Insert	1	Yes
3	97-0760	Cap Nut	1	Yes
4	-	Lever Handle <sup>1,2</sup>	1	Yes
5	68-7546	Motor Actuator Assemby	1	Yes
6	97-0528	Hub Plate (STD)	1	Yes
7	01-1182	Cr-Chms #10-32 X 19/64"	1	Yes
8	97-0852	Retainer Plate, Electrical Function	1	Yes
9	01-4410	#4-40 X 1/4" Ph Flat Head Machine Screw	2	Yes
10	01-4383	#2-56 X 5/8" Ph Pan Head Machine Screw	2	Yes
11	01-4507	1/8 x 1/2 Double Ended Groove Pin	2	No
12	97-0425	Hub Spring (STD)	1	Yes
13	97-0549	Spindle (Lockable 700 AND 700-6)	1	Yes
14	01-1478	Cr Pan Hd Mach Screw #1/4-20 X 3/8"	1	Yes
15	68-1254	Extension Bracket	1	Yes
16	52-5660	Ecoflex Et Harness F.Safe/F.Secure	1	Yes
	01-4451	Thru Bolt #1/4-20 X 2 3/8" (1 3/4" Door)	2	Yes
Not Shown	01-4372	Thru Bolt #1/4-20 X 2 5/8" (2" Door)	2	Yes
SHOWH	01-4373	Thru Bolt #1/4-20 X 2 7/8" (2 1/4" Door)	2	Yes

2. Specify lever design by hand



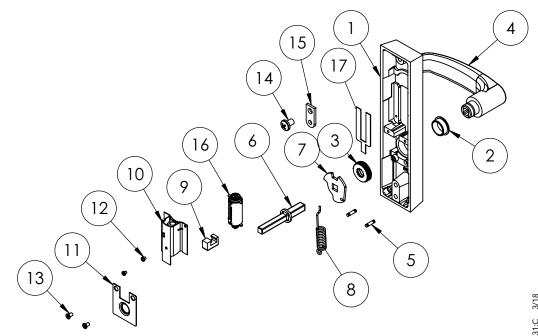
The warranty on SARGENT<sup>®</sup> products becomes void if the product is modified in any way, regardless of whether the modification causes or contributes to any alleged defect. If a SARGENT product is modified it may no longer meet industry certification and quality control standards applicable to the original product and is no longer a genuine SARGENT product.

Item	Part No.	Description	Qty	Sellable
1	97-0525	ET Case, Drop Mounting	1	No
2	97-0477	Bushing Insert	1	Yes
3	97-0760	Cap Nut	1	Yes
4	—	Lever Handle <sup>1,2</sup>	1	Yes
5	01-4507	1/8" X 1/2" Double Ended Groove Pin	2	No
6	97-0549	Spindle (Lockable 700 And 700-6)	1	Yes
7	97-0480	Locking Piece For -6 And -8	1	Yes
8	97-0425	Hub Spring (Std)	1	Yes
9	97-0329	Locking Tail	1	Yes
10	97-3932	Solenoid Cover Assembly	1	Yes
11	68-1402	Retainer Plate, Electrical Function	1	Yes
12	01-3563	Machine Screw #5-40 X 1/4"	2	Yes
13	01-1154	CR-FHMS #6-32 X 1/4"	2	Yes
14	01-1478	CR Pan Hd Mach Screw #1/4-20 X 3/8"	1	Yes
15	68-1254	Extension Bracket	1	Yes
	52-3287	24V Pull Solenoid & Bridge Assy, Exit Trim	1	Yes
16	52-3288	12V Pull Solenoid & Bridge Assy, Exit Trim	1	Yes
10	52-3289	24V Push Solenoid & Bridge Assy, Exit Trim	1	Yes
	52-3290	12V Push Solenoid & Bridge Assy, Exit Trim	1	Yes
17	97-0799	Fork	1	Yes
	01-4451	Thru Bolt #1/4-20 X 2 3/8" (1 3/4" Door)	2	Yes
Not Shown	01-4372	Thru Bolt #1/4-20 X 2 5/8" (2" Door)	2	Yes
GHOWH	01-4373	Thru Bolt #1/4-20 X 2 7/8" (2 1/4" Door)	2	Yes

1. Specify finish

2. Specify lever design by hand

Note: 700-6 ET control is only available for 1 3/4" doors



The warranty on SARGENT® products becomes void if the product is modified in any way, regardless of whether the modification causes or contributes to any alleged defect. If a SARGENT product is modified it may no longer meet industry certification and quality control standards applicable to the original product and is no longer a genuine SARGENT product.

Copyright @2017-2018 Sargent Manufacturing Company, an ASSA ABLOY Group company. All rights reserved. Reproduction in whole or in part without the express written permission of Sargent Manufacturing Company is prohibited.

Item	Part No.	Description	Qty	Sellable
1	97-0429	ET Case	1	No
2	97-0477	Bushing Insert	1	Yes
3	68-1393	Retaining Plate	1	Yes
4	97-0760	Cap Nut	1	Yes
5	01-1183	Cr-Thms #10-32 X 5/16"	1	Yes
6	—	Lever Handle <sup>1,3</sup>	1	Yes
7	01-4507	1/8" X 1/2" Double Ended Groove Pin	2	No
8	97-0480	Locking Piece For -6 And -8	1	Yes
9	97-0557	Fusible Link	1	Yes
10	97-0571	Locking Slide Spring	1	Yes
11	01-1182	Cr-Chms #10-32 X 19/64"	1	Yes
12	97-0425	Hub Spring (Std)	1	Yes
13	97-0355	Locking Slide (706)	1	Yes
	97-0356	Locking Slide (713)	1	Yes
14	97-0541	Spindle (Cross)	1	Yes
15	97-0563	Spring Support	1	No
16	97-0564	Return Spring	1	No
17	97-0558	Slide Support	1	No
Nu	01-4451	Thru Bolt #1/4-20 X 2 3/8" (1 3/4" Door)	2	Yes
Not Shown	01-4372	Thru Bolt #1/4-20 X 2 5/8" (2" Door)	2	Yes
GHOWH	01-4373	Thru Bolt #1/4-20 X 2 7/8" (2 1/4" Door)	2	Yes

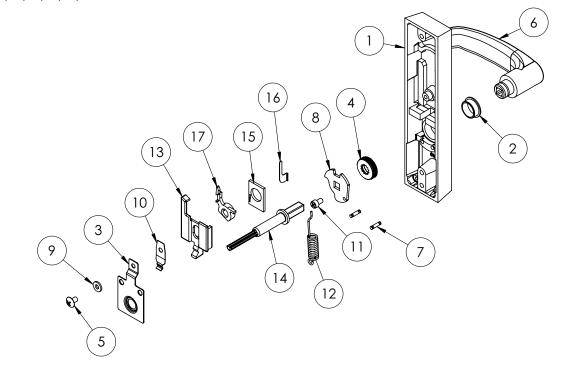
1. Specify finish

2. Specify #41 cylinder by keying requirements

3. Specify lever design by hand

Note: 730 kit includes items required to replace the spindle and thru bolts for specified door thickness

Note: 607 kit includes items 5, 9, 10, 13, 15, 16, and 17



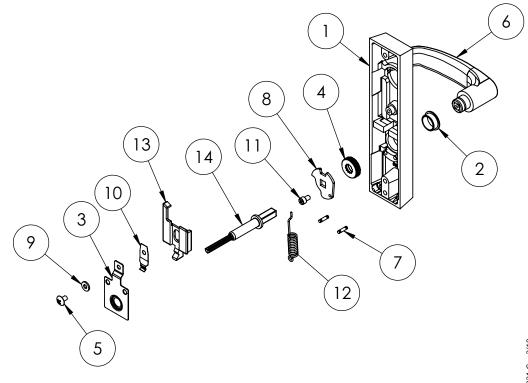
The warranty on SARGENT<sup>®</sup> products becomes void if the product is modified in any way, regardless of whether the modification causes or contributes to any alleged defect. If a SARGENT product is modified it may no longer meet industry certification and quality control standards applicable to the original product and is no longer a genuine SARGENT product.

Item	Part No.	Description	Qty	Sellable
1	97-0429	ET Case	1	No
2	97-0477	Bushing Insert	1	Yes
3	68-1393	Retaining Plate	1	Yes
4	97-0760	Cap Nut	1	Yes
5	01-1183	Cr-Thms #10-32 X 5/16"	1	Yes
6	—	Lever Handle <sup>1,2</sup>	1	Yes
7	01-4507	1/8" X 1/2" Double Ended Groove Pin	2	No
8	97-0480	Locking Piece For -6 And -8	1	Yes
9	97-0557	Fusible Link	1	Yes
10	97-0571	Locking Slide Spring	1	Yes
11	01-1182	Cr-Chms #10-32 X 19/64"	1	Yes
12	97-0425	Hub Spring (Std)	1	Yes
13	97-0356	Locking Slide (713)	1	Yes
	730-7	Spindle Retrofit Kit (1 3/4" Door)	1	Yes
14	730-8	Spindle Retrofit Kit (2" Door)	1	Yes
	730-9	Spindle Retrofit Kit (2 1/4" Door)	1	Yes
	01-4451	Thru Bolt #1/4-20 X 2 3/8" (1 3/4" Door)	2	Yes
Not Shown	01-4372	Thru Bolt #1/4-20 X 2 5/8" (2" Door)	2	Yes
Shown	01-4373	Thru Bolt #1/4-20 X 2 7/8" ( 2 1/4" Door)	2	Yes

1. Specify finish

2. Specify lever design by hand

Note: 730 kit includes items required to replace the spindle and thru bolts for specified door thickness



The warranty on SARGENT<sup>®</sup> products becomes void if the product is modified in any way, regardless of whether the modification causes or contributes to any alleged defect. If a SARGENT product is modified it may no longer meet industry certification and quality control standards applicable to the original product and is no longer a genuine SARGENT product.

133

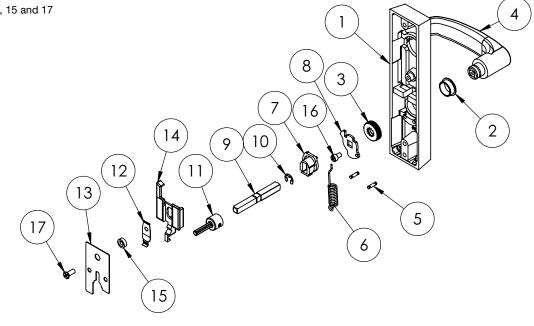
Item	Part No.	Description	Qty	Sellable
1	97-0428	ET Case	1	No
2	97-0477	Bushing Insert	1	Yes
3	97-0760	Cap Nut	1	Yes
4	—	Lever Handle <sup>1,3</sup>	1	Yes
5	01-4507	1/8" X 1/2" Double Ended Groove Pin	2	No
6	97-0425	Hub Spring (Std)	1	Yes
7	97-0479	Spindle Lock	1	Yes
	—	Cylinder <sup>1,2</sup>	1	Yes
Not Shown	97-0350	Collar <sup>1</sup>	1	Yes
SHOWIT	13-0180	Cylinder Nut	1	Yes
8	97-0478	Lower Hub Plate	1	Yes
	97-3092	Spindle Assembly (1 3/4" Door)	1	Yes
9	97-3093	Spindle Assembly (2" Door)	1	Yes
	97-3094	Spindle Assembly (2 1/4" Door)	1	Yes
10	97-0527	E Clip 0.312 Shaft	1	Yes
11	68-3671	Spindle Adapter	1	Yes
12	97-0347	Locking Slide Spring	1	Yes
13	97-0581	Retaining Plate	1	Yes
14	97-0475	Locking Slide (743)	1	Yes
15	97-0582	Spacer	1	Yes
16	01-1182	Cr-Chms #10-32 X 19/64"	1	Yes
17	01-1183	Cr-Fhms #10-32 X 5/16"	1	Yes
	01-4451	Thru Bolt #1/4-20 X 2 3/8" (1 3/4" Door)	2	Yes
Not Shown	01-4372	Thru Bolt #1/4-20 X 2 5/8" (2" Door)	2	Yes
SHOWI	01-4373	Thru Bolt #1/4-20 X 2 7/8" (2 1/4" Door)	2	Yes

1. Specify finish

2. Specify #41 cylinder by keying requirements

3. Specify lever design by hand

Note: 607 kit includes items 12, 14, 15 and 17



34

The warranty on SARGENT<sup>®</sup> products becomes void if the product is modified in any way, regardless of whether the modification causes or contributes to any alleged defect. If a SARGENT product is modified it may no longer meet industry certification and quality control standards applicable to the original product and is no longer a genuine SARGENT product.

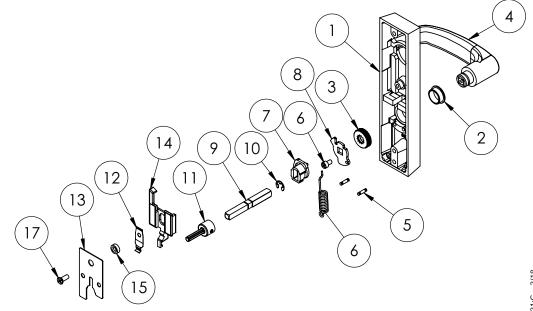
Item	Part No.	Description	Qty	Sellable
1	97-0428	ET Case	1	No
2	97-0477	Bushing Insert	1	Yes
3	97-0760	Cap Nut	1	Yes
4	_	Lever Handle <sup>1,3</sup>	1	Yes
5	01-4507	1/8" X 1/2" Double Ended Groove Pin	2	No
6	97-0425	Hub Spring (Std)	1	Yes
7	97-0479	Spindle Lock	1	Yes
8	97-0478	Lower Hub Plate	1	Yes
<b>.</b>	—	Cylinder <sup>1,2</sup>	1	Yes
Not Shown	97-0350	Collar <sup>1</sup>	1	Yes
Shown	13-0180	Cylinder Nut	1	Yes
	97-3092	Spindle Assembly (1 3/4" Door)	1	Yes
9	97-3093	Spindle Assembly (2" Door)	1	Yes
	97-3094	Spindle Assembly (2 1/4" Door)	1	Yes
10	97-0527	E Clip 0.312 Shaft	1	Yes
11	68-3671	Spindle Adapter	1	Yes
12	97-0347	Locking Slide Spring	1	Yes
13	97-0581	Retaining Plate	1	Yes
14	97-0476	Locking Slide (746 Function)	1	Yes
15	97-0582	Spacer	1	Yes
16	01-1182	Cr-Chms #10-32 X 19/64"	1	Yes
17	01-1183	Cr-Fhms #10-32 X 3/8"	1	Yes
	01-4451	Thru Bolt #1/4-20 X 2 3/8" (1 3/4" Door)	2	Yes
Not Shown	01-4372	Thru Bolt #1/4-20 X 2 5/8" (2" Door)	2	Yes
SHOWI	01-4373	Thru Bolt #1/4-20 X 2 7/8" (2 1/4" Door)	2	Yes

1. Specify finish

2. Specify #41 cylinder by keying requirements

3. Specify lever design by hand

Note: 607 kit includes items 12, 14, 15 and 17



135

The warranty on SARGENT® products becomes void if the product is modified in any way, regardless of whether the modification causes or contributes to any alleged defect. If a SARGENT product is modified it may no longer meet industry certification and quality control standards applicable to the original product and is no longer a genuine SARGENT product.

Item	Part No.	Description	Qty	Sellable
1	97-0853	Electric ET Case W/O Cylinder Prep <sup>1</sup>	1	No
2	97-0477	Bushing Insert	1	Yes
3	97-0760	Cap Nut	1	Yes
4		Lever Handle <sup>1,2</sup>	1	Yes
5	68-7546	Motor Actuator Assemby	1	Yes
	730-7	Spindle Retrofit Kit (1 3/4" Door)	1	Yes
Not Shown	730-8	Spindle Retrofit Kit (2" Door)	1	Yes
SHOWIT	730-9	Spindle Retrofit Kit (2 1/4" Door)	1	Yes
6	97-0480	Hub Plate (700-8)	1	Yes
7	01-1182	Cr-Chms #10-32 X 19/64"	1	Yes
8	97-0852	Retainer Plate, Electrical Function	1	Yes
9	01-4410	#4-40 X 1/4" Ph Flat Head Machine Screw	2	Yes
10	01-4383	#2-56 X 5/8" Ph Pan Head Machine Screw	2	Yes
11	01-4507	1/8 x 1/2 Double Ended Groove Pin	2	No
12	97-0425	Hub Spring (STD)	1	Yes
13	97-0541	Spindle (Lockable 700-8)	1	Yes
	52-5660	Ecoflex Et Harness F.Safe/F.Secure	1	Yes
	52-5659	Ecoflex ET Harness H1, H2, M1	1	Yes
	52-5654	Ecoflex ET Harness KP, G1.5,	1	Yes
14	52-5657	Ecoflex ET Harness P1, P2, IN120, IN220	1	Yes
14	52-5655	Ecoflex ET Harness S Series	1	Yes
	52-5656	Ecoflex ET Harness PG	1	Yes
	52-5658	Ecoflex ET Harness N2	1	Yes
	52-5652	Ecoflex ET Harness IN100	1	Yes
	01-4451	Thru Bolt #1/4-20 X 2 3/8" (1 3/4" Door)	2	Yes
Not Shown	01-4372	Thru Bolt #1/4-20 X 2 5/8" (2" Door)	2	Yes
SHOWIT	01-4373	Thru Bolt #1/4-20 X 2 7/8" (2 1/4" Door)	2	Yes

1. Specify finish

2. Specify lever design by hand

Note: 730 kit includes items required to replace the spindle and thru bolts for specified door thickness

The warranty on SARGENT<sup>®</sup> products becomes void if the product is modified in any way, regardless of whether the modification causes or contributes to any alleged defect. If a SARGENT product is modified it may no longer meet industry certification and quality control standards applicable to the original product and is no longer a genuine SARGENT product.

14

**136** Copyright ©2017-2018 Sargent Manufacturing Company, an ASSA ABLOY Group company. All rights reserved. Reproduction in whole or in part without the express written permission of Sargent Manufacturing Company is prohibited. 2

6)

4

1

11

A V

12

3

6

0

9

7

13

8

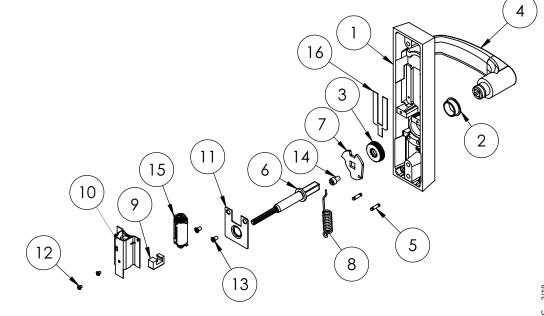
5

Item	Part No.	Description	Qty	Sellable
1	97-0575	ET Case	1	No
2	97-0477	Bushing Insert	1	Yes
3	97-0760	Сар	1	Yes
4	—	Lever Handle <sup>1,2</sup>	1	Yes
5	01-4507	1/8" X 1/2" Double Ended Groove Pin	2	No
	730-7	Spindle Retrofit Kit (1 3/4" Door)	1	Yes
Not Shown	730-8	Spindle Retrofit Kit (2" Door)	1	Yes
Shown	730-9	Spindle Retrofit Kit (2 1/4" Door)	1	Yes
6	97-0541	Spindle	1	Yes
7	97-0480	Lower Hub Plate	1	Yes
8	97-0425	Hub Spring (Std)	1	Yes
9	97-0329	Locking Tail	1	Yes
10	97-3932	Solenoid Cover Assembly	1	Yes
11	68-1402	Retainer Plate, Electrical Function	1	Yes
12	01-3563	Machine Screw #5-40 X 1/4"	2	Yes
13	01-1154	Cr-Fhms #6-32 X 1/4"	2	Yes
14	01-1182	Cr-Chms #10-32 X 19/64"	1	Yes
	52-3287	24V Pull Solenoid & Bridge Assy, Exit Trim	1	Yes
15	52-3288	12V Pull Solenoid & Bridge Assy, Exit Trim	1	Yes
15	52-3289	24V Push Solenoid & Bridge Assy, Exit Trim	1	Yes
	52-3290	12V Push Solenoid & Bridge Assy, Exit Trim	1	Yes
16	97-0799	Fork	1	Yes
	01-4451	Thru Bolt #1/4-20 X 2 3/8" (1 3/4" Door)	2	Yes
Not Shown	01-4372	Thru Bolt #1/4-20 X 2 5/8" (2" Door)	2	Yes
Showh	01-4373	Thru Bolt #1/4-20 X 2 7/8" (2 1/4" Door)	2	Yes

1. Specify finish

2. Specify lever design by hand

Note: 730 kit includes items required to replace the spindle and thru bolts for specified door thickness



The warranty on SARGENT<sup>®</sup> products becomes void if the product is modified in any way, regardless of whether the modification causes or contributes to any alleged defect. If a SARGENT product is modified it may no longer meet industry certification and quality control standards applicable to the original product and is no longer a genuine SARGENT product.

Copyright @2017-2018 Sargent Manufacturing Company, an ASSA ABLOY Group company. All rights reserved. Reproduction in whole or in part without the express written permission of Sargent Manufacturing Company is prohibited.

Item	Part No.	Description	Qty	Sellable
1	97-0851	Electric ET Case W/ Cylinder Prep1	1	No
2	97-0477	Bushing Insert	1	Yes
3	97-0760	Cap Nut	1	Yes
4	_	Lever Handle <sup>1,2</sup>	1	Yes
5	68-7546	Motor Actuator Assemby	1	Yes
	730-7	Spindle Retrofit Kit (1 3/4" Door)	1	Yes
Not Shown	730-8	Spindle Retrofit Kit (2" Door)	1	Yes
Shown	730-9	Spindle Retrofit Kit (2 1/4" Door)	1	Yes
6	97-0480	Hub Plate (700-8)	1	Yes
7	01-1182	Cr-Chms #10-32 X 19/64"	1	Yes
8	97-0852	Retainer Plate, Electrical Function	1	Yes
9	01-4410	#4-40 X 1/4" Ph Flat Head Machine Screw	2	Yes
10	01-4383	#2-56 X 5/8" Ph Pan Head Machine Screw	2	Yes
11	01-4507	1/8 x 1/2 Double Ended Groove Pin	2	No
12	97-0425	Hub Spring (STD)	1	Yes
13	97-0541	Spindle (Loockable 700-8)	1	Yes
	52-5660	Ecoflex Et Harness F.Safe/F.Secure	1	Yes
	52-5659	Ecoflex ET Harness H1, H2, M1	1	Yes
	52-5654	Ecoflex ET Harness KP, G1.5,	1	Yes
14	52-5657	Ecoflex ET Harness P1, P2, IN120, IN220	1	Yes
14	52-5655	Ecoflex ET Harness S Series	1	Yes
	52-5656	Ecoflex ET Harness PG	1	Yes
	52-5658	Ecoflex ET Harness N2	1	Yes
	52-5652	Ecoflex ET Harness IN100	1	Yes
	01-4451	Thru Bolt #1/4-20 X 2 3/8" (1 3/4" Door)	2	Yes
Not Shown	01-4372	Thru Bolt #1/4-20 X 2 5/8" (2" Door)	2	Yes
SHOWIT	01-4373	Thru Bolt #1/4-20 X 2 7/8" (2 1/4" Door)	2	Yes

1. Specify finish

2. Specify lever design by hand



The warranty on SARGENT<sup>®</sup> products becomes void if the product is modified in any way, regardless of whether the modification causes or contributes to any alleged defect. If a SARGENT product is modified it may no longer meet industry certification and quality control standards applicable to the original product and is no longer a genuine SARGENT product.

10

**138** Copyright ©2017-2018 Sargent Manufacturing Company, an ASSA ABLOY Group company. All rights reserved. Reproduction in whole or in part without the express written permission of Sargent Manufacturing Company is prohibited. 2

6)

4

1

P

12

7

11

3

6

13

0

9

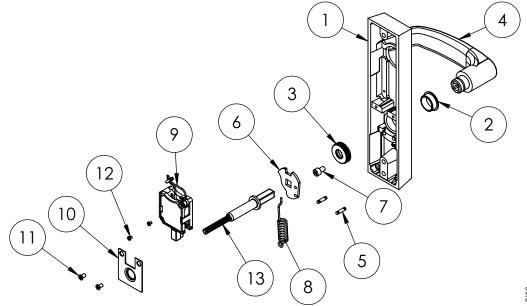
8

5

Item	Part No.	Description	Qty	Sellable
1	97-0574	Electric ET Case W/ Cylinder Prep	1	No
2	97-0477	Bushing Insert	1	Yes
3	97-0760	Cap Nut	1	Yes
4	—	Lever Handle <sup>1,2</sup>	1	Yes
5	01-4507	1/8" X 1/2" Double Ended Groove Pin	2	No
6	97-0480	Hub Plate (700-8)	1	Yes
7	01-1182	CR-CHMS #10-32 X 19/64"	1	Yes
8	97-0425	Hub Spring (Std)	1	Yes
9	52-2556	Motor & Housing Assembly	1	Yes
10	68-1402	Retainer Plate, Electrical Function	1	Yes
11	01-1154	#6-32 X 1/4" Ph Flat Head Machine Screw	2	Yes
12	01-4540	#3-48 X 5/8" Ph Pan Head Machine Screw	2	Yes
13	97-0541	Spindle (Lockable 700-8)	1	Yes
NL	01-4451	Thru Bolt #1/4-20 X 2 3/8" (1 3/4" Door)	2	Yes
Not Shown	01-4372	Thru Bolt #1/4-20 X 2 5/8" (2" Door)	2	Yes
GHOWH	01-4373	Thru Bolt #1/4-20 X 2 7/8" (2 1/4" Door)	2	Yes

1. Specify finish

2. Specify lever design by hand



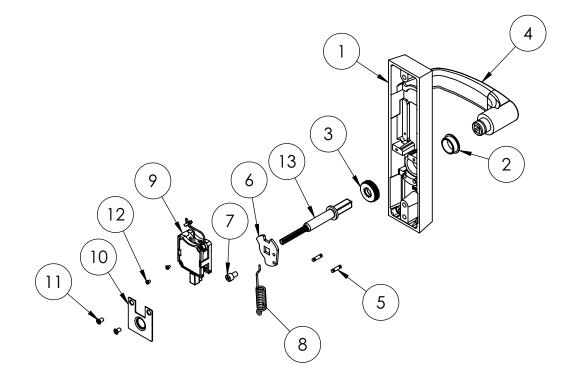
The warranty on SARGENT<sup>®</sup> products becomes void if the product is modified in any way, regardless of whether the modification causes or contributes to any alleged defect. If a SARGENT product is modified it may no longer meet industry certification and quality control standards applicable to the original product and is no longer a genuine SARGENT product.

Copyright ©2017-2018 Sargent Manufacturing Company, an ASSA ABLOY Group company. All rights reserved. Reproduction in whole or in part without the express written permission of Sargent Manufacturing Company is prohibited.



Item	Part No.	Description	Qty	Sellable
1	97-0575	Electric ET Case W/O Cylinder Prep <sup>1</sup>	1	No
2	97-0477	Bushing Insert	1	Yes
3	97-0760	Cap Nut	1	Yes
4	—	Lever Handle <sup>1,2</sup>	1	Yes
5	01-4507	1/8" X 1/2" Double Ended Groove Pin	2	No
6	97-0480	Hub Plate (700-8)	1	Yes
7	01-1182	Cr-Chms #10-32 X 19/64"	1	Yes
8	97-0425	Hub Spring (Std)	1	Yes
9	52-2556	Motor & Housing Assembly	1	Yes
10	68-1402	Retainer Plate, Electrical Function	1	Yes
11	01-1154	#6-32 X 1/4" Ph Flat Head Machine Screw	2	Yes
12	01-4540	#3-48 X 5/8" Ph Pan Head Machine Screw	2	Yes
13	97-0541	Spindle (Lockable 700-8)	1	Yes
Nu	01-4451	Thru Bolt #1/4-20 X 2 3/8" (1 3/4" Door)	2	Yes
Not Shown	01-4372	Thru Bolt #1/4-20 X 2 5/8" (2" Door)	2	Yes
GHOWH	01-4373	Thru Bolt #1/4-20 X 2 7/8" (2 1/4" Door)	2	Yes

2. Specify lever design by hand



40

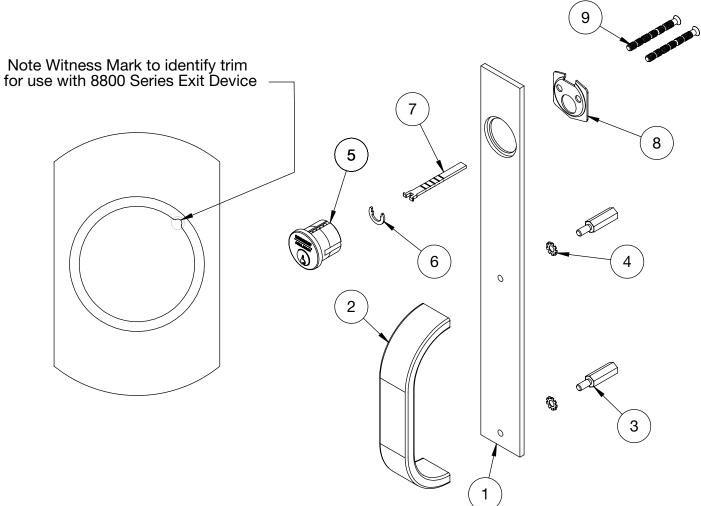
The warranty on SARGENT<sup>®</sup> products becomes void if the product is modified in any way, regardless of whether the modification causes or contributes to any alleged defect. If a SARGENT product is modified it may no longer meet industry certification and quality control standards applicable to the original product and is no longer a genuine SARGENT product.

# SARGENT<sup>®</sup> ASSA ABLOY

Item	Part No.	Description	Qty	Sellable
1	97-0560	Plate <sup>1</sup>	1	Yes
2	21-0165	Grip <sup>1</sup>	1	Yes
3	97-0119	Thru Bolt Stud	2	Yes
4	01-0227	External Shakeproof Washer	2	Yes
5	N/A	Cylinder, Rim <sup>1,2</sup>	1	Yes
6	13-0080	Barrel Retainer	1	Yes
7	13-0085	Locking Tail	1	Yes
8	13-0086	Backplate, Rim	1	Yes
9	13-0074	Connecting Screw	2	Yes
9	13-0075	Connecting Screw, 2 1/2" Door and Over		Yes
N/A	97-2955	Screw Pack	1	Yes

1. Specify finish

2. Specify cylinder size by keying requirements (cylinder comes with item 6 and item 7) Note: Use for 8800 made before 2/5/2001

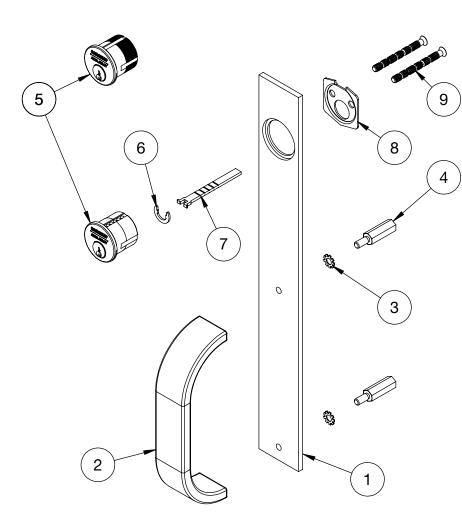


Copyright ©2017-2018 Sargent Manufacturing Company, an ASSA ABLOY Group company. All rights reserved. Reproduction in whole or in part without the express written permission of Sargent Manufacturing Company is prohibited.



Item	Part No.	Description	Qty	Sellable
1	97-0313	Plate <sup>1</sup>	1	Yes
2	21-0165	Grip <sup>1</sup>	1	Yes
3	01-0227	Lock Washer	2	Yes
4	97-0119	Thru Bolt Stud	2	Yes
5	N/A	Cylinder <sup>1,2</sup>	1	Yes
6	13-0080	Barrel Retainer	1	Yes
7	13-0085	Locking Tail	1	Yes
8	13-0086	Backplate, Rim	1	Yes
9	13-0074	Connecting Screw	2	Yes
	13-0075	Connecting Screw, 2 1/2" Door and Over		Yes
N/A	97-2955	Screw Pack, 1 3/4"	1	Yes
	97-2956	Screw Pack, 2 1/4"		Yes

2. Specify cylinder size by keying requirements (cylinder comes with item 6 and item 7) Note: Use for 8800 made before 2/5/2001

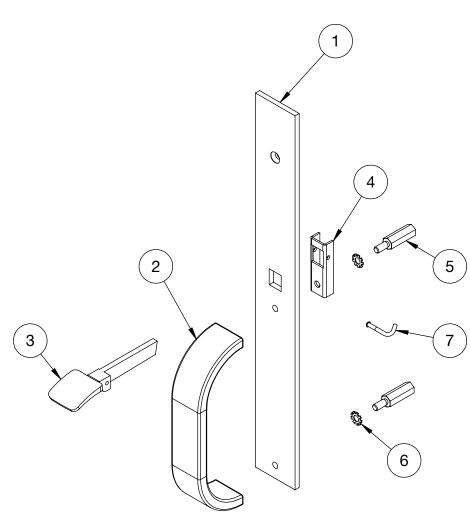


The warranty on SARGENT<sup>®</sup> products becomes void if the product is modified in any way, regardless of whether the modification causes or contributes to any alleged defect. If a SARGENT product is modified it may no longer meet industry certification and quality control standards applicable to the original product and is no longer a genuine SARGENT product.

Item	Part No.	Description	Qty	Sellable
1	97-0312	Plate <sup>1</sup>	1	Yes
2	21-0165	Grip <sup>1</sup>	1	Yes
3	97-0182	Thumb Piece, LHR <sup>1,2</sup>	1	Yes
	97-0189	Thumb Piece, RHR <sup>1,2</sup>		Yes
4	97-0131	Thumb Piece Back Plate	1	Yes
5	97-0119	Thru Bolt Stud	2	Yes
6	01-0227	Lock Washer	2	Yes
7	97-0156	Oval Head Rivet	1	Yes
N/A	97-2955	Screw Pack, 1 3/4"	1	Yes
	97-2956	Screw Pack, 2 1/4"		Yes

1. Specify Finish

2. Specify Door Thickness and Device Line



The warranty on SARGENT<sup>®</sup> products becomes void if the product is modified in any way, regardless of whether the modification causes or contributes to any alleged defect. If a SARGENT product is modified it may no longer meet industry certification and quality control standards applicable to the original product and is no longer a genuine SARGENT product.

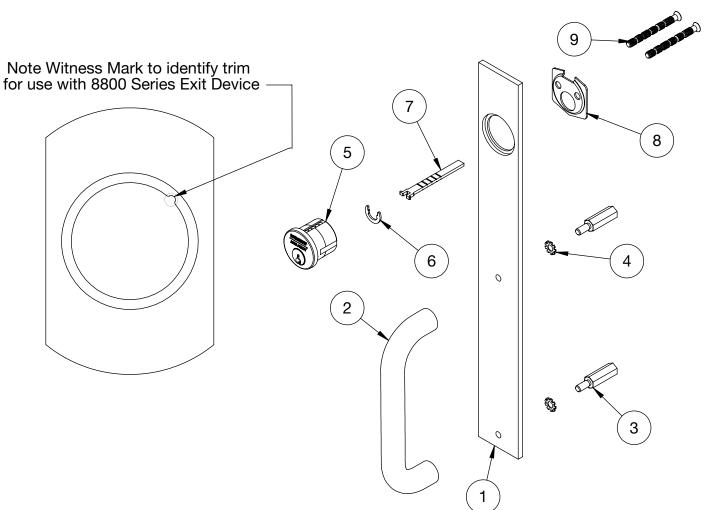
ASSA ABLOY, the global leader in door opening solutions

Copyright ©2017-2018 Sargent Manufacturing Company, an ASSA ABLOY Group company. All rights reserved. Reproduction in whole or in part without the express written permission of Sargent Manufacturing Company is prohibited.

SARGENT					
ASSA ABLOY					

Item	Part No.	Description	Qty	Sellable
1	97-0560	Plate <sup>1</sup>	1	Yes
2	97-0367	Grip <sup>1</sup>	1	Yes
3	97-0119	Thru Bolt Stud	2	Yes
4	01-0227	External Shakeproof Washer	2	Yes
5	N/A	Cylinder, Rim <sup>1,2</sup>	1	Yes
6	13-0080	Barrel Retainer	1	Yes
7	13-0085	Locking Tail	1	Yes
8	13-0086	Backplate, Rim	1	Yes
9	13-0074	Connecting Screw	2	Yes
	13-0075	Connecting Screw, 2 1/2" Door and Over		Yes
N/A	97-2955	Screw Pack	1	Yes

 Specify cylinder size by keying requirements (cylinder comes with item 6 and item 7) Specify #34 cylinder for 8800 made After 2/5/2001



The warranty on SARGENT<sup>®</sup> products becomes void if the product is modified in any way, regardless of whether the modification causes or contributes to any alleged defect. If a SARGENT product is modified it may no longer meet industry certification and quality control standards applicable to the original product and is no longer a genuine SARGENT product.

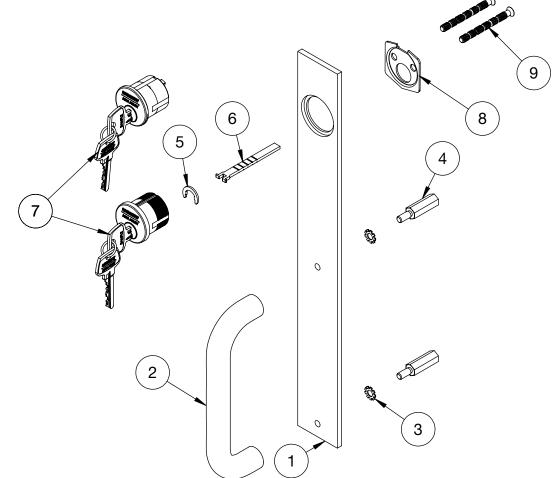
Item	Part No.	Description	Qty	Sellable
1	97-0313	Plate <sup>1</sup>	1	Yes
2	97-0367	Grip <sup>1</sup>	1	Yes
3	01-0227	Lock Washer	2	Yes
4	97-0119	Thru Bolt Stud	2	Yes
5	13-0080	Barrel Retainer	2	Yes
6	13-0084	Locking Tail	1	Yes
7	N/A	Cylinder <sup>1,2</sup>	1	Yes
8	13-0086	Backplate	1	Yes
0	13-0074	Connecting Screw	2	Yes
9	13-0075	Connecting Screw, 2 1/2" Door and Over	2	Yes
N/A	97-2955	Screw Pack, 1 3/4"	4	Yes
	97-2956	Screw Pack, 2 1/4"		Yes

1. Specify finish

2. Specify cylinder size by keying requirements

Specify #34 cylinder for 8700 and 8800 (cylinder comes with item 5 and item 6) Specify #41 cylinder (1 3/4") or #43 Cylinder (2 1/4") for 8300 or 8900

Note: Use for 8800 made before 2/5/2001



The warranty on SARGENT® products becomes void if the product is modified in any way, regardless of whether the modification causes or contributes to any alleged defect. If a SARGENT product is modified it may no longer meet industry certification and quality control standards applicable to the original product and is no longer a genuine SARGENT product.

ASSA ABLOY, the global leader in door opening solutions

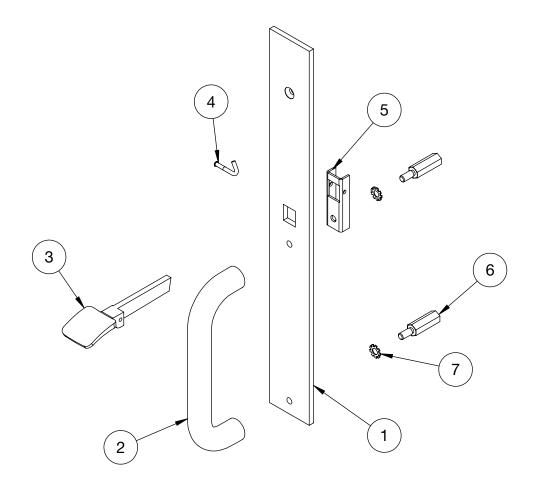
Copyright ©2017-2018 Sargent Manufacturing Company, an ASSA ABLOY Group company. All rights reserved. Reproduction in whole or in part without the express written permission of Sargent Manufacturing Company is prohibited.



Item	Part No.	Description	Qty	Sellable
1	97-0312	Plate <sup>1</sup>	1	Yes
2	97-0367	Grip <sup>1</sup>	1	Yes
	97-0182	Thumb Piece,LHR <sup>1,2</sup>	1	Yes
3	97-0189	Thumb Piece, RHR <sup>1,2</sup>	1	Yes
4	97-0156	Oval Head Rivet	1	Yes
5	97-0131	Thumb Piece Back Plate	1	Yes
6	97-0119	Thru Bolt Stud	2	Yes
7	01-0227	Lock Washer	2	Yes
	97-2955	Screw Pack, 1 3/4"	4	Yes
N/A	97-2956	Screw Pack, 2 1/4"		Yes

1. Specify Finish

2. Specify Door Thickness and Device Line

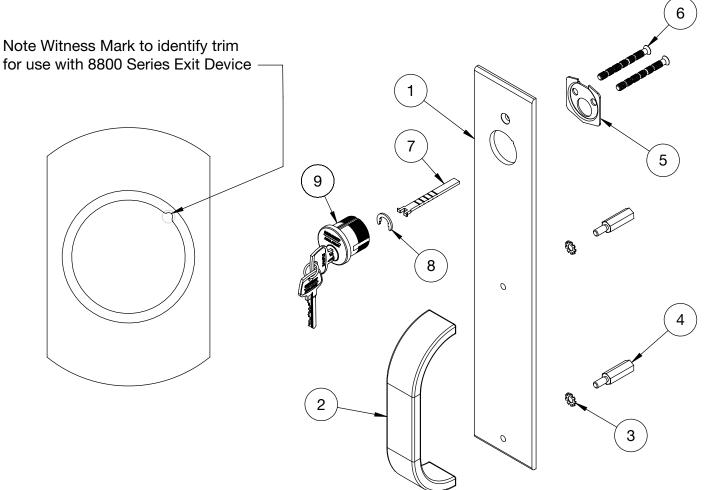


The warranty on SARGENT<sup>®</sup> products becomes void if the product is modified in any way, regardless of whether the modification causes or contributes to any alleged defect. If a SARGENT product is modified it may no longer meet industry certification and quality control standards applicable to the original product and is no longer a genuine SARGENT product.

Item	Part No.	Description	Qty	Sellable
1	97-0561	Plate <sup>1</sup>	1	Yes
2	21-0165	Grip <sup>1</sup>	1	Yes
3	01-0227	Lock Washer	2	Yes
4	97-0119	Thru Bolt Stud	2	Yes
5	13-0086	Backplate	1	Yes
6	13-0074	Connecting Screw	2	Yes
7	13-0085	Connecting Bar	1	Yes
8	13-0080	Retaining Ring	1	Yes
9	N/A	Cylinder <sup>1,2</sup>	1	Yes
N/A	97-2955	Screw Pack	1	Yes

1. Specify finish

2. Specify cylinder size by keying requirements (cylinder comes with item 7 and item 8) Note: Use for 8800 made before 2/5/2001



147

The warranty on SARGENT<sup>®</sup> products becomes void if the product is modified in any way, regardless of whether the modification causes or contributes to any alleged defect. If a SARGENT product is modified it may no longer meet industry certification and quality control standards applicable to the original product and is no longer a genuine SARGENT product.

Ļ	SARGENT
	ASSA ABLOY

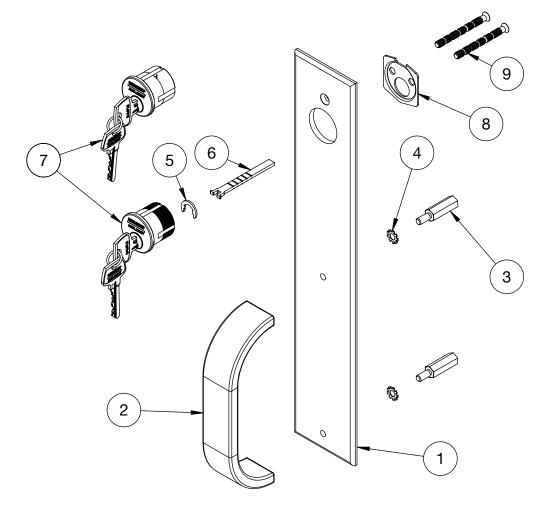
Item	Part No.	Description	Qty	Sellable
1	98-0049	Plate <sup>1</sup>	1	Yes
2	21-0165	Grip <sup>1</sup>	1	Yes
3	97-0119	Thru Bolt Stud	2	Yes
4	01-0227	Lock Washer	2	Yes
5	13-0080	Barrel Retainer	2	Yes
6	13-0084	Locking Tail	1	Yes
7	N/A	Cylinder <sup>1,2</sup>	1	Yes
8	13-0086	Backplate	1	Yes
9	13-0074	Connecting Screw	2	Yes
9	13-0075	Connecting Screw, 2 1/2" Door and Over		Yes
	97-2955	Screw Pack, 1 3/4"	1	Yes
N/A	97-2956	Screw Pack, 2 1/4"		Yes

1. Specify finish

2. Specify cylinder size by keying requirements (cylinder comes with item 5 and item 6) Specify #34 cylinder for 8700 and 8800

Specify #41 cylinder (1 3/4") or

#43 cylinder (2 1/4") for 8300 or 8900



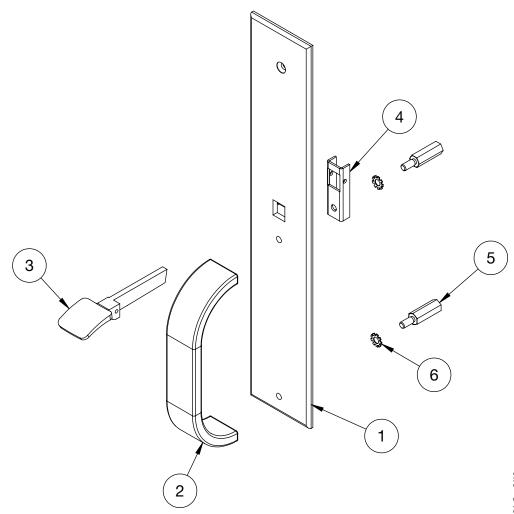
1

The warranty on SARGENT<sup>®</sup> products becomes void if the product is modified in any way, regardless of whether the modification causes or contributes to any alleged defect. If a SARGENT product is modified it may no longer meet industry certification and quality control standards applicable to the original product and is no longer a genuine SARGENT product.

Item	Part No.	Description	Qty	Sellable
1	97-0286	Plate <sup>1</sup>	1	Yes
2	21-0165	Grip <sup>1</sup>	1	Yes
	97-0182	Thumb Piece, LHR <sup>1,2</sup>	1	Yes
3	97-0189	Thumb Piece, RHR <sup>1,2</sup>	1	Yes
4	97-0131	Thumb Piece Backplate	1	Yes
5	97-0119	Thru Bolt Stud	2	Yes
6	01-0227	Lock Washer	2	Yes
N/A	97-2955	Screw Pack, 1 3/4"	1	Yes
	97-2956	Screw Pack, 2 1/4"	I	Yes

1. Specify Finish

2. Specify Door Thickness and Device Line



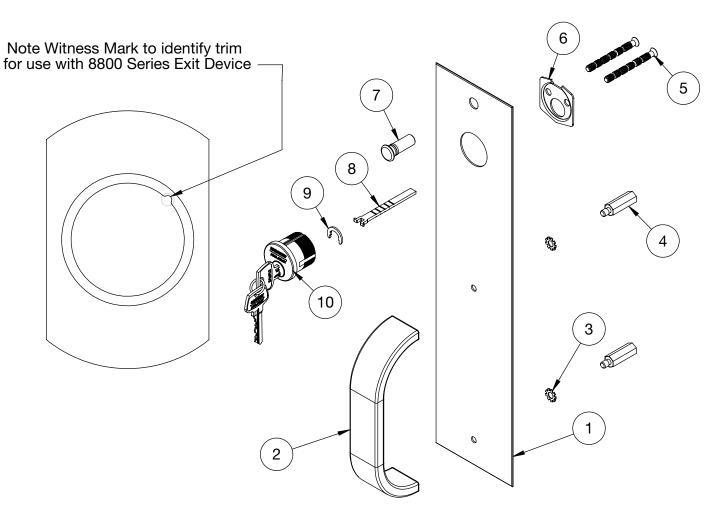
149

The warranty on SARGENT<sup>®</sup> products becomes void if the product is modified in any way, regardless of whether the modification causes or contributes to any alleged defect. If a SARGENT product is modified it may no longer meet industry certification and quality control standards applicable to the original product and is no longer a genuine SARGENT product.

Item	Part No.	Description	Qty	Sellable
1	97-0562	Plate <sup>1</sup>	1	Yes
2	21-0165	Grip <sup>1</sup>	1	Yes
3	01-0227	Lock Washer	2	Yes
4	98-0071	Thru Bolt Stud	2	Yes
5	13-0074	Connecting Screw	2	Yes
6	13-0086	Backplate	1	Yes
7	97-0060	Grommet Nut <sup>1</sup>	1	Yes
8	13-0085	Connecting Bar	1	Yes
9	13-0080	Retainer	1	Yes
10	N/A	Cylinder <sup>1,2</sup>	1	Yes
N/A	97-2955	Screw Pack	1	Yes

1. Specify finish

 Specify cylinder size by keying requirements (cylinder comes with item 8 and item 9) Specify #34 cylinder 8800 made after 2/5/2001



150

The warranty on SARGENT<sup>®</sup> products becomes void if the product is modified in any way, regardless of whether the modification causes or contributes to any alleged defect. If a SARGENT product is modified it may no longer meet industry certification and quality control standards applicable to the original product and is no longer a genuine SARGENT product.

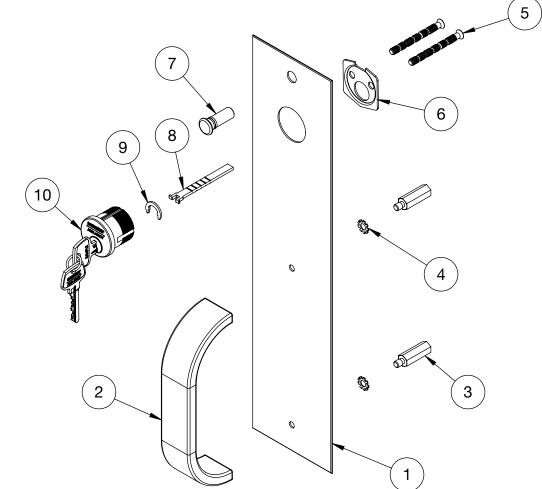
Item	Part No.	Description	Qty	Sellable
1	97-3180	Plate <sup>1</sup>	1	Yes
2	21-0165	Grip <sup>1</sup>	1	Yes
3	98-0071	Thru Bolt Stud	2	Yes
4	01-0227	Lock Washer	2	Yes
5	13-0074	Connecting Screw	2	Yes
6	13-0086	Backplate	1	Yes
7	97-0060	Grommet Nut <sup>1</sup>	1	Yes
8	13-0085	Connecting Bar	1	Yes
9	13-0080	Retainer	1	Yes
10	N/A	Cylinder <sup>1,2</sup>	1	Yes
	97-2955	Screw Pack, 1 3/4"	4	Yes
N/A	97-2956	Screw Pack, 2 1/4"		Yes

1. Specify finish

2. Specify cylinder size by keying requirements

Specify #34 cylinder for 8700 and 8800 (cylinder comes with item 8 and item 9) Specify #41 cylinder (1 3/4") or #43 cylinder (2 1/4") for 8300 or 8900

Note: Use for 8800 made before 2/5/2001



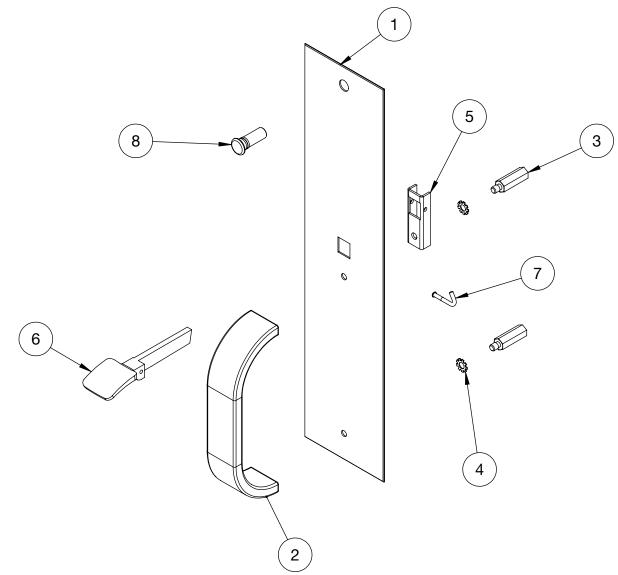
The warranty on SARGENT<sup>®</sup> products becomes void if the product is modified in any way, regardless of whether the modification causes or contributes to any alleged defect. If a SARGENT product is modified it may no longer meet industry certification and quality control standards applicable to the original product and is no longer a genuine SARGENT product.

Copyright ©2017-2018 Sargent Manufacturing Company, an ASSA ABLOY Group company. All rights reserved. Reproduction in whole or in part without the express written permission of Sargent Manufacturing Company is prohibited.

Item	Part No.	Description	Qty	Sellable
1	97-0291	Plate <sup>1</sup>	1	Yes
2	21-0165	Grip <sup>1</sup>	1	Yes
3	98-0071	Thru Bolt Stud	2	Yes
4	01-0227	Lock Washer	2	Yes
5	97-0131	Thumb Piece Back Plate	1	Yes
6	97-0182	Thumb Piece, LHR <sup>1,2</sup>	1	Yes
0	97-0189	Thumb Piece, RHR <sup>1,2</sup>	2	Yes
7	97-0156	Oval Head Rivet	1	Yes
8	97-0060	Grommet Nut <sup>1</sup>	1	Yes
N/A	97-2955	Screw Pack, 1 3/4"	4	Yes
	97-2956	Screw Pack, 2 1/4"		Yes

1. Specify Finish

2. Specify Door Thickness and Device Line

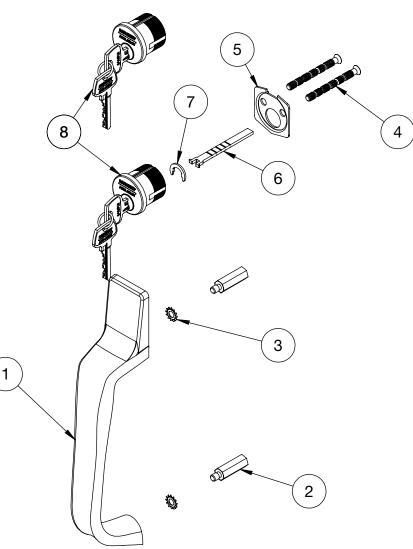


The warranty on SARGENT<sup>®</sup> products becomes void if the product is modified in any way, regardless of whether the modification causes or contributes to any alleged defect. If a SARGENT product is modified it may no longer meet industry certification and quality control standards applicable to the original product and is no longer a genuine SARGENT product.

Item	Part No.	Description	Qty	Sellable
1	97-0064	Grip <sup>1</sup>	1	Yes
2	98-0071	Thru Bolt Stud	2	Yes
3	01-0227	Lock Washer	2	Yes
4	13-0074	Connecting Screw	2	Yes
5	13-0086	Backplate	1	Yes
6	13-0085	Connecting Bar	1	Yes
7	13-0080	Retainer	1	Yes
8	N/A	Cylinder <sup>1,2</sup>	1	Yes
	97-2953	Screw Pack, 1 3/4"	1	Yes
N/A	97-2954	Screw Pack, 2 1/4"		Yes

1. Specify finish

 Specify cylinder size by keying requirements Specify #34 cylinder for 8700 and 8800 (cylinder comes with item 6 and item 7) Specify #41 cylinder (1 3/4") or #43 cylinder (2 1/4") for 8300 or 8900



A8231:C 3/18

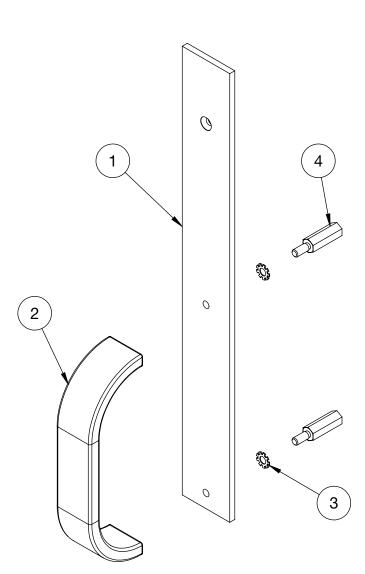
The warranty on SARGENT<sup>®</sup> products becomes void if the product is modified in any way, regardless of whether the modification causes or contributes to any alleged defect. If a SARGENT product is modified it may no longer meet industry certification and quality control standards applicable to the original product and is no longer a genuine SARGENT product.

ASSA ABLOY, the global leader in door opening solutions

SARGENT
ASSA ABLOY

Item	Part No.	Description	Qty	Sellable
1	97-0309	Plate <sup>1</sup>	1	Yes
2	21-0165	Grip <sup>1</sup>	1	Yes
3	01-0227	Lock Washer	2	Yes
4	97-0119	Thru Bolt Stud	2	Yes
	97-2955	Screw Pack, 1 3/4"	-	Yes
N/A	97-2956	Screw Pack, 2 1/4"	I	Yes

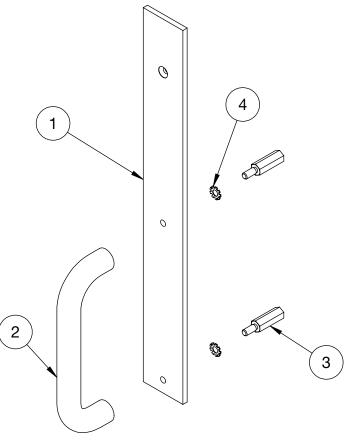
1. Specify Finish



The warranty on SARGENT<sup>®</sup> products becomes void if the product is modified in any way, regardless of whether the modification causes or contributes to any alleged defect. If a SARGENT product is modified it may no longer meet industry certification and quality control standards applicable to the original product and is no longer a genuine SARGENT product.

Item	Part No.	Description		Sellable
1	97-0309	Plate <sup>1</sup>		Yes
2	97-0367	Grip <sup>1</sup>	1	Yes
3	97-0119	Thru Bolt Stud		Yes
4	01-0227	Lock Washer		Yes
N/A	97-2955	Screw Pack, 1 3/4"	-	Yes
IN/A	97-2956	Screw Pack, 2 1/4"		Yes

1. Specify Finish



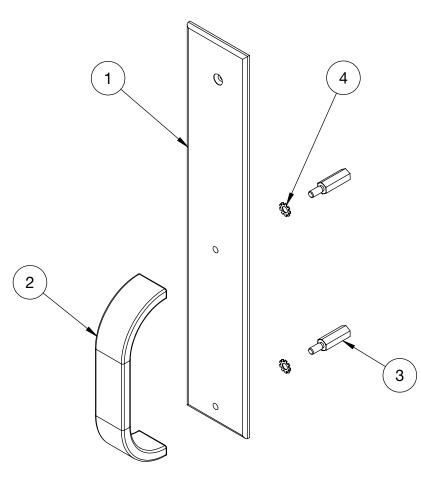
155

The warranty on SARGENT<sup>®</sup> products becomes void if the product is modified in any way, regardless of whether the modification causes or contributes to any alleged defect. If a SARGENT product is modified it may no longer meet industry certification and quality control standards applicable to the original product and is no longer a genuine SARGENT product.

ASSA ABLOY, the global leader in door opening solutions

Item	Part No.	Description		Sellable
1	97-0114	Plate <sup>1</sup>		Yes
2	21-0165	Grip <sup>1</sup>	1	Yes
3	97-0119	Thru Bolt Stud	2	Yes
4	01-0227	Lock Washer		Yes
N/A	97-2955	Screw Pack, 1 3/4"	ack, 1 3/4"	
N/A	97-2956	Screw Pack, 2 1/4"		Yes

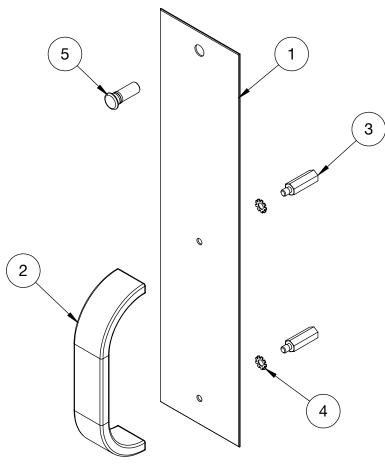
1. Specify Finish



The warranty on SARGENT<sup>®</sup> products becomes void if the product is modified in any way, regardless of whether the modification causes or contributes to any alleged defect. If a SARGENT product is modified it may no longer meet industry certification and quality control standards applicable to the original product and is no longer a genuine SARGENT product.

Item	Part No.	Description		Sellable
1	98-0126	Plate <sup>1</sup>		Yes
2	21-0165	Grip <sup>1</sup>	1	Yes
3	98-0071	Thru Bolt Stud	2	Yes
4	01-0227	Lock Washer		Yes
5	97-0060	Grommet Nut <sup>1</sup>		Yes
N/A	97-2955	Screw Pack, 1 3/4"	- 1	Yes
N/A	97-2956	Screw Pack, 2 1/4"		Yes

1. Specify Finish



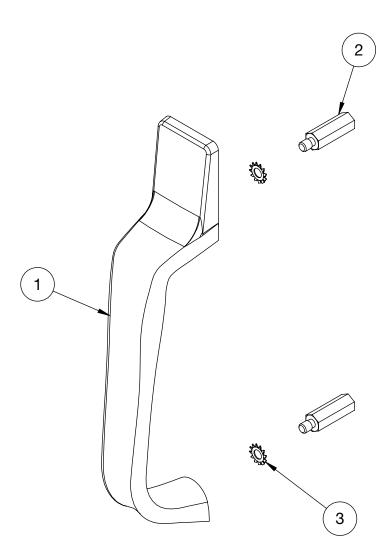
The warranty on SARGENT<sup>®</sup> products becomes void if the product is modified in any way, regardless of whether the modification causes or contributes to any alleged defect. If a SARGENT product is modified it may no longer meet industry certification and quality control standards applicable to the original product and is no longer a genuine SARGENT product.

Copyright ©2017-2018 Sargent Manufacturing Company, an ASSA ABLOY Group company. All rights reserved. Reproduction in whole or in part without the express written permission of Sargent Manufacturing Company is prohibited.



Item	Part No.	Description		Sellable
1	97-0064	Grip <sup>1</sup>	1	Yes
2	98-0071	Thru Bolt Stud	2	Yes
3	01-0227	Lock Washer	2	Yes
N1/A	97-2953	Screw Pack, 1 3/4"	-	Yes
N/A	97-2954	Screw Pack, 2 1/4"	I	Yes

1. Specify Finish



The warranty on SARGENT<sup>®</sup> products becomes void if the product is modified in any way, regardless of whether the modification causes or contributes to any alleged defect. If a SARGENT product is modified it may no longer meet industry certification and quality control standards applicable to the original product and is no longer a genuine SARGENT product.

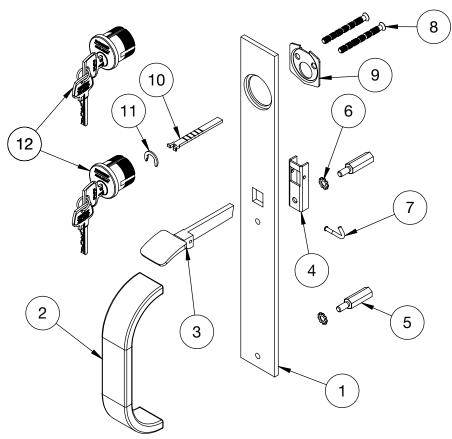
# SARGENT

Item	Part No.	Description	Qty	Sellable
1	97-0311	Plate <sup>1</sup>	1	Yes
2	21-0165	Grip <sup>1</sup>	1	Yes
3	97-0182	Thumb Piece, LHR <sup>1,3</sup>	- 1	Yes
3	97-0189	Thumb Piece, RHR <sup>1,3</sup>		Yes
4	97-0131	Thumb Piece Back Plate	1	Yes
5	97-0119	Thru Bolt Stud	2	Yes
6	01-0227	Lock Washer		Yes
7	97-0156	Oval Head Rivet		Yes
8	13-0074	Connecting Screw	2	Yes
o	13-0075	Connecting Screw, 2 1/2" Door Thickness and Over	2	Yes
9	13-0086	Back Plate	1	Yes
10	13-0085	Locking Tail	1	Yes
11	13-0080	Retainer	1	Yes
12	N/A	Cylinder <sup>1,2</sup>		Yes
N/A	97-2955	Screw Pack, 1 3/4"	1	Yes
IN/A	97-2956	Screw Pack, 2 1/4"		Yes

1. Specify finish

 Specify cylinder size by keying requirements Specify #34 cylinder for 8700 and 8800 (cylinder comes with item 10 and item 11) Specify #41 cylinder (1 3/4") or #43 Cylinder (2 1/4") for 8300 or 8900

3. Specify door thickness and device line



A8231:C 3/18

159

The warranty on SARGENT<sup>®</sup> products becomes void if the product is modified in any way, regardless of whether the modification causes or contributes to any alleged defect. If a SARGENT product is modified it may no longer meet industry certification and quality control standards applicable to the original product and is no longer a genuine SARGENT product.

SARGEN	8
ASSA ABLO	Y

Item	Part No.	Description	Qty	Sellable
1	97-0311	Plate <sup>1</sup>	1	Yes
2	21-0165	Grip <sup>1</sup>	1	Yes
	97-0182	Thumb Piece, LHR <sup>1,3</sup>	4	Yes
3	97-0189	Thumb Piece, RHR <sup>1,3</sup>		Yes
4	01-0227	Lock Washer		Yes
5	97-0131	Thru Bolt Stud		Yes
6	97-0156	Oval Head Rivet		Yes
7	97-0131	Thumb Piece Back Plate		Yes
8	13-0086	Back Plate	1	Yes
9	13-0074	Connecting Screw	2	Yes
10	13-0085	Connecting Bar	1	Yes
11	13-0080	Retainer	1	Yes
12	N/A	Cylinder <sup>1,2</sup>		Yes
	97-2955	Screw Pack, 1 3/4"	1	Yes
N/A	97-2956	Screw Pack, 2 1/4"		Yes

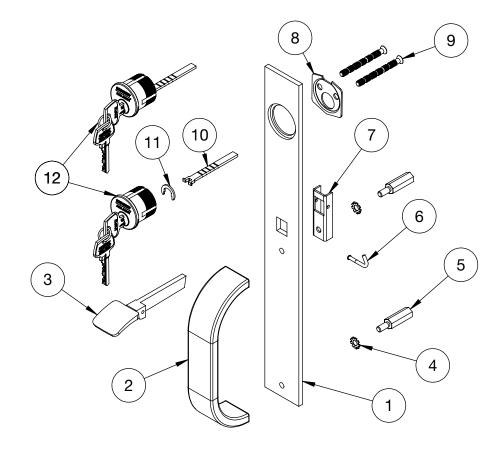
1. Specify finish

2. Specify cylinder size by keying requirements

Specify #34 cylinder for 8700 and 8800 (cylinder comes with item 10 and item 11) Specify #41 cylinder (1 3/4") or

#43 cylinder (2 1/4") for 8300 or 8900

3. Specify door thickness and device line



A8231:C 3/18

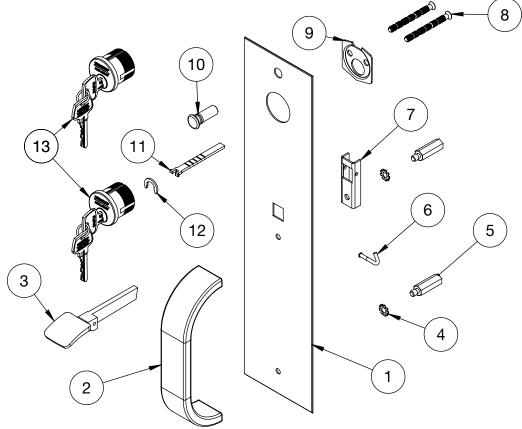
The warranty on SARGENT<sup>®</sup> products becomes void if the product is modified in any way, regardless of whether the modification causes or contributes to any alleged defect. If a SARGENT product is modified it may no longer meet industry certification and quality control standards applicable to the original product and is no longer a genuine SARGENT product.

Item	Part No.	Description	Qty	Sellable
1	98-0119	Plate <sup>1</sup>	1	Yes
2	21-0165	Grip <sup>1</sup>	1	Yes
0	97-0182	Thumb Piece, LHR <sup>1,3</sup>	- 1	Yes
3	97-0189	Thumb Piece, RHR <sup>1,3</sup>		Yes
4	01-0227	Lock Washer	2	Yes
5	97-0071	Thru Bolt Stud	2	Yes
6	97-0156	Oval Head Rivet	1	Yes
7	97-0131	Thumb Piece Backplate	1	Yes
8	13-0074	Connecting Screw	2	Yes
9	13-0086	Backplate	1	Yes
10	97-0060	Grommet Nut	1	Yes
11	13-0085	Connecting Bar	1	Yes
12	13-0080	Retainer	1	Yes
13	N/A	Cylinder <sup>1,2</sup>		Yes
N/A	97-2955	Screw Pack, 1 3/4"	- 1	Yes
IN/A	97-2956	Screw Pack, 2 1/4"		Yes

1. Specify finish

 Specify cylinder size by keying requirements Specify #34 cylinder for 8700 and 8800 (cylinder comes with item 11 and item 12) Specify #41 cylinder (1 3/4") or #43 cylinder (2 1/4") for 8300 or 8900

3. Specify door thickness and device line



161

The warranty on SARGENT<sup>®</sup> products becomes void if the product is modified in any way, regardless of whether the modification causes or contributes to any alleged defect. If a SARGENT product is modified it may no longer meet industry certification and quality control standards applicable to the original product and is no longer a genuine SARGENT product.

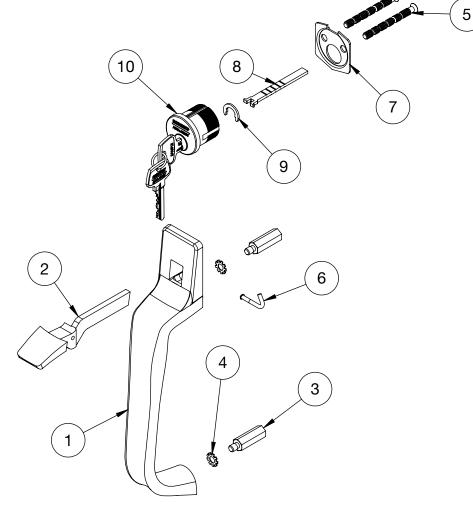
ASSA ABLOY, the global leader in door opening solutions

Item	Part No.	Description	Qty	Sellable
1	97-0058	Grip <sup>1</sup>	1	Yes
0	97-0203	Thumbpiece, LHR <sup>1,3</sup>		Yes
2	97-0214	Thumbpiece, RHR <sup>1,3</sup>		Yes
3	98-0071	Thru Bolt Stud	2	Yes
4	01-0227	Lock Washer	2	Yes
5	13-0074	Connecting Screw	2	Yes
6	97-0156	Oval Head Rivet 1		Yes
7	13-0086	Cylinder Back Plate	1	Yes
8	13-0085	Connecting Bar	1	Yes
9	13-0080	Retainer	1	Yes
10	N/A	Cylinder <sup>1,2</sup> 1		Yes
N1/A	97-2953	Screw Pack, 1 3/4"		Yes
N/A	97-2954	Screw Pack, 2 1/4"		Yes

1. Specify finish

 Specify cylinder size by keying requirements Specify #34 cylinder for 8700 and 8800 (cylinder comes with item 8 and item 9) Specify #41 cylinder (1 3/4") or #43 cylinder (2 1/4") for 8300 or 8900

3. Specify door thickness and device line



The warranty on SARGENT<sup>®</sup> products becomes void if the product is modified in any way, regardless of whether the modification causes or contributes to any alleged defect. If a SARGENT product is modified it may no longer meet industry certification and quality control standards applicable to the original product and is no longer a genuine SARGENT product.

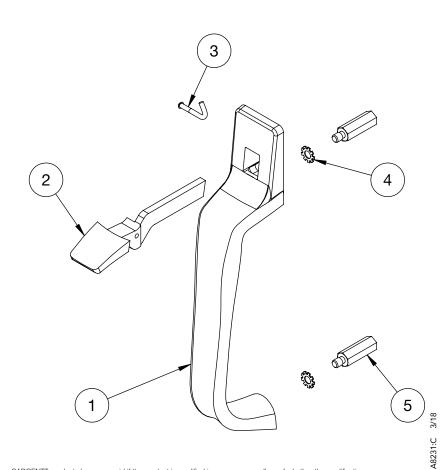
**162** Copyright ©2017-2018 Sargent Manufacturing Company, an ASSA ABLOY Group company. All rights reserved. Reproduction in whole or in part without the express written permission of Sargent Manufacturing Company is prohibited. SARGENT

ASSA ABLOY

Item	Part No.	Description		Sellable
1	97-0058	Grip <sup>1</sup>	1	Yes
2	97-0203	Thumb Piece, LHR <sup>1,2</sup>	- 1	Yes
2	97-0214	Thumb Piece, RHR <sup>1,2</sup>		Yes
3	97-0156	Oval Head Rivet	1	Yes
4	01-0227	Lock Washer		Yes
5	98-0071	Thru Bolt Stud	2	Yes
	97-2953	Screw Pack, 1 3/4"	4	Yes
N/A	97-2954	Screw Pack, 2 1/4"		Yes

1. Specify Finish

2. Specify Door Thickness and Device Line



The warranty on SARGENT<sup>®</sup> products becomes void if the product is modified in any way, regardless of whether the modification causes or contributes to any alleged defect. If a SARGENT product is modified it may no longer meet industry certification and quality control standards applicable to the original product and is no longer a genuine SARGENT product.

Copyright ©2017-2018 Sargent Manufacturing Company, an ASSA ABLOY Group company. All rights reserved. Reproduction in whole or in part without the express written permission of Sargent Manufacturing Company is prohibited.

Item	Part No.	Description	Qty	Sellable
1	97-0122	Plate <sup>1</sup>	1	Yes
2	21-0165	Grip <sup>1</sup>	1	Yes
0	97-0182	Thumb Piece, LHR <sup>1,3</sup>	4	Yes
3	97-0189	Thumb Piece, RHR <sup>1,3</sup>	- 1	Yes
4	01-0227	Lock Washer	2	Yes
5	97-0119	Thru Bolt Stud 2		Yes
6	97-0156	Oval Head Rivet	1	Yes
7	97-0131	Thumb Piece Backplate	1	Yes
8	13-0074	Connecting Screw	2	Yes
9	13-0086	Backplate	1	Yes
10	13-0085	Connecting Bar	1	Yes
11	13-0080	Retainer	1	Yes
12	N/A	Cylinder <sup>1,2</sup>	1	Yes
N1/A	97-2955	Screw Pack, 1 3/4"	4	Yes
N/A	97-2956	Screw Pack, 2 1/4"	- 1	Yes

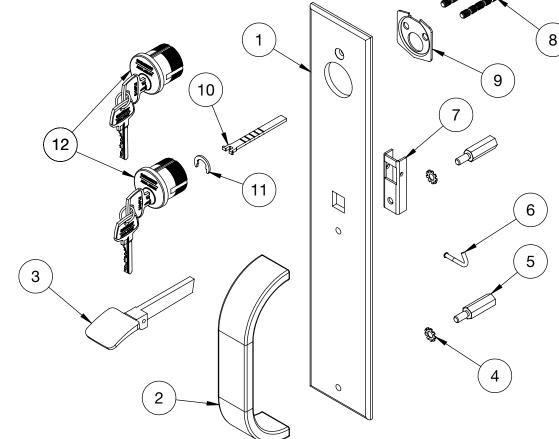
1. Specify finish

2. Specify cylinder size by keying requirements

Specify #34 cylinder for 8700 and 8800 (cylinder comes with item 10 and item 11) Specify #41 cylinder (1 3/4") or

#43 cylinder (2 1/4") for 8300 or 8900

3. Specify door thickness and device line



164

The warranty on SARGENT<sup>®</sup> products becomes void if the product is modified in any way, regardless of whether the modification causes or contributes to any alleged defect. If a SARGENT product is modified it may no longer meet industry certification and quality control standards applicable to the original product and is no longer a genuine SARGENT product.

Copyright ©2017-2018 Sargent Manufacturing Company, an ASSA ABLOY Group company. All rights reserved. Reproduction in whole or in part without the express written permission of Sargent Manufacturing Company is prohibited. SARGENT

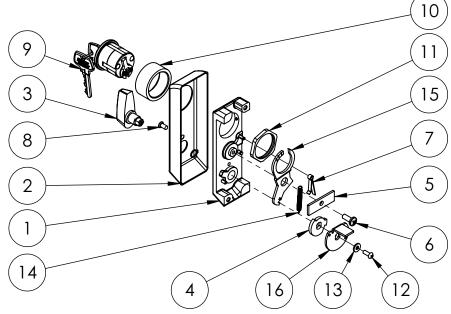
**ASSA ABLOY** 

#### Auxiliary Controls 106 113 31-106 31-113

Function	Assembly No.	Description	Sellable
Night Latch	94-2093*	Standard	Yes
Classroom	94-2094*	Standard	Yes
Night Latch	94-2426*	<u>Oladdia a</u>	Yes
Classroom	94-2427*	Cladding	Yes

Item	Part No.	Description		Sellable
1	94-2089	Chassis Subassembly	1	Yes
2	94-0119	Cover*		Yes
3	94-2121	Turn Lever Assembly*	1	Yes
4	94-0110	Cam	1	Yes
5	94-0051	Lever Locking Plate	1	Yes
6	32-1254	#10-24 x 1/2 PHMS	1	Yes
7	94-0054	Lever Spring	1	Yes
8	97-0052	#8-32 x 5/16 Ohms W/ #6 Head	1	Yes
9	—	Cylinder & Key Assembly*	1	Yes
10	97-0350	Cylinder Collar*	1	Yes
11	13-0180	Cylinder Nut	1	Yes
12	01-3582	#6-32 x 3/8 RHMS	1	Yes
13	01-0204	#6-32 x 3/8 Flat Washer	1	Yes
14	94-0109	Extension Spring	1	Yes
4.5	94-0114	Locking Lever	1	Yes
15	94-2249	Locking Lever & Pin Assembly	1	Yes
16	94-2087	Lever Assembly	1	Yes
	94-2419	Lever Assembly	1	Yes
17	94-2448	H1 Aux Control Adapter Pack	1	Yes
18	94-2447	Wd Aux Control Adapter Pack	1	Yes

\*Specify finish



The warranty on SARGENT<sup>®</sup> products becomes void if the product is modified in any way, regardless of whether the modification causes or contributes to any alleged defect. If a SARGENT product is modified it may no longer meet industry certification and quality control standards applicable to the original product and is no longer a genuine SARGENT product.

Copyright ©2017-2018 Sargent Manufacturing Company, an ASSA ABLOY Group company. All rights reserved. Reproduction in whole or in part without the express written permission of Sargent Manufacturing Company is prohibited.

165

SARGENT

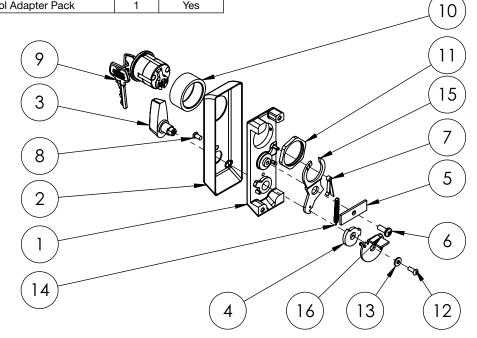
ASSA ABLOY

#### Auxiliary Controls 306 313 31-306 31-306

Function	Assembly No.	Description	Sellable
Night Latch	94-2091*	Standard	Yes
Classroom	94-2092*	Standard	Yes
Night Latch	94-2428*	<u>Oladdia a</u>	Yes
Classroom	94-2429*	Cladding	Yes

Item	Part No.	Description	Qty	Sellable
1	94-2089	Chassis Subassembly	1	Yes
2	94-0119	Cover*	1	Yes
3	94-2121	Turn Lever Assembly*	1	Yes
4	94-0110	Cam	1	Yes
5	94-0051	Lever Locking Plate	1	Yes
6	32-1254	#10-24 x 1/2 PHMS	1	Yes
7	94-0054	Lever Spring	1	Yes
8	97-0052	#8-32 x 5/16 Ohms W/ #6 Head	1	Yes
9	—	Cylinder & Key Assembly*	1	Yes
10	97-0350	Cylinder Collar*	1	Yes
11	13-0180	Cylinder Nut	1	Yes
12	01-3582	#6-32 x 3/8 RHMS	1	Yes
13	01-0204	#6-32 x 3/8 Flat Washer	1	Yes
14	94-0109	Extension Spring	1	Yes
15	94-0112	Locking Lever	1	Yes
15	94-0114		I	Yes
	94-2329	Lever Assembly	1	Yes
16	94-2088			Yes
	94-2421			Yes
	94-2420			Yes
17	94-2448	H1 Aux Control Adapter Pack	1	Yes
18	94-2447	Wd Aux Control Adapter Pack	1	Yes

\*Specify finish



The warranty on SARGENT<sup>®</sup> products becomes void if the product is modified in any way, regardless of whether the modification causes or contributes to any alleged defect. If a SARGENT product is modified it may no longer meet industry certification and quality control standards applicable to the original product and is no longer a genuine SARGENT product.



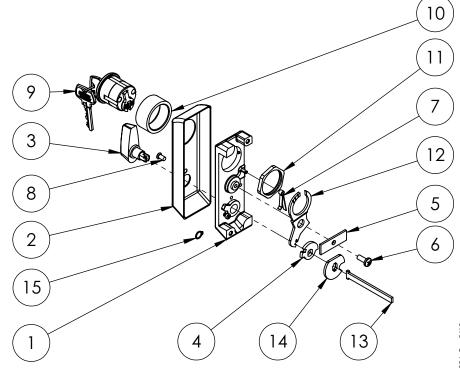
#### Auxiliary Controls NB-306 NB-313

### SARGENT ASSA ABLOY

Function	Assembly No.	Description	Sellable
Night Latch	94-2093*	NB	Yes
Classroom	94-2094*	D	Yes

Item	Part No.	Description	Qty	Sellable
1	94-2372	Chassis Subassembly		Yes
2	94-0119	Cover*		Yes
3	94-2373	Turn Lever Assembly*	1	Yes
4	94-0185	Locking Hub	1	Yes
5	94-0051	Lever Locking Plate	1	Yes
6	32-1254	#10-24 x 1/2 PHMS	1	Yes
7	94-0054	Lever Spring	1	Yes
8	97-0052	#8-32 x 5/16 Ohms W/ #6 Head		Yes
9	—	Cylinder & Key Assembly* 1		Yes
10	97-0350	Cylinder Collar* 1		Yes
11	13-0180	Cylinder Nut		Yes
12	94-0114	94-0114 Locking Lever		Yes
	94-2249	Locking Lever & Pin Assembly		Yes
13	94-0184	Tail Piece 1		Yes
14	94-0186	Space 1		Yes
15	01-4552	5/16 Retaining Ring		Yes
16	94-2448	H1 Aux Control Adapter Pack		Yes
17	94-2447	Wd Aux Control Adapter Pack	1	Yes

\*Specify finish



The warranty on SARGENT<sup>®</sup> products becomes void if the product is modified in any way, regardless of whether the modification causes or contributes to any alleged defect. If a SARGENT product is modified it may no longer meet industry certification and quality control standards applicable to the original product and is no longer a genuine SARGENT product.

Copyright ©2017-2018 Sargent Manufacturing Company, an ASSA ABLOY Group company. All rights reserved. Reproduction in whole or in part without the express written permission of Sargent Manufacturing Company is prohibited.



SARGENT Manufacturing Company 100 Sargent Drive New Haven, CT 06511 USA 800-727-5477 www.sargentlock.com ASSA ABLOY is the global leader in door opening solutions, dedicated to satisfying end-user needs for security, safety and convenience

Founded in the early 1800s, SARGENT® is a market leader in locksets, cylinders, door closers, exit devices, electro-mechanical products and access control systems for new construction, renovation, and replacement applications. The company's customer base includes commercial construction, institutional, and industrial markets.